# BSc in GENERAL NURSING Practice Placement Year Two



Bord Altranais agus Cnáimhseachais na hÉi<mark>reann</mark>

Nursing and Midwifery Board of Ireland



Full Nursing Student Name (as per Candidate Register):

Nursing Student College ID Number:

Higher Education Institution:

National Competency Assessment Document for the Undergraduate General Nursing Student (2024)

Year 2 = Stage 2

### **Table of Contents**

Your Practice Placement	4
Practice Placement Documentation	6
Clinical Assessment Protocol	7
Guidelines for Completion of Self Evaluation for Practice Placements: Year 2	10
Long Practice Placement – Care of the Older Person	13
Long Practice Placement - General Medical or General Surgical Placement	
Short Practice Placement – Care of the Older Person	60
Short Practice Placement - Care of the Older Person	75
Short Practice Placement - Care of the Older Person	
Short Practice Placement - Public Health Nurse	105
Short Practice Placement - Community	119
Short Practice Placement - Emergency Department	133
Short Practice Placement - Operating Theatre	147
Short Practice Placement - Childcare and Paediatrics	161
Short Practice Placement - Mental Health and Psychiatry	175
Short Practice Placement - Maternity Care	189
Short Practice Placement - ICU/CCU/HDU	203
Short Practice Placement - ICU/CCU/HDU	217
Short Practice Placement - General Medical or General Surgical Placement	231
Short Practice Placement - General Medical or General Surgical Placement	245
APPENDICES	

This is a confidential document. It is the property of the student, the Nursing Midwifery Board of Ireland and the UCD School of Nursing, Midwifery and Health Systems. This document may not be altered or defaced, and it may not be photocopied. The student is responsible for its security and for maintaining it in good condition. The document should be available for inspection by authorised personnel on request.

Instructions for Use	
It is my responsibility to ensure that I have the correct documentation prior to going on clinical placements i.e., National Competence Assessment Tool Year 2 (NCAD) documentation.	
It is my responsibility to check ARC for information regarding transport links, start times and orientation dates/times for all placements.	
It is my responsibility to bring Record of Health Screening and Vaccination Programme Logbook on relevant placements as outlined in ARC.	
I will always carry this document with me while on clinical placements.	
It is my responsibility to complete practice placement: self-evaluation of learning needs and expectations for each practice placement and use this as a guide for my learning.	
It is my responsibility to ensure that the preceptor/associate preceptor signs the Signature Bank before signing performance indicators.	
It is my responsibility to ensure that the Daily Record of Attendance is signed at the end of each shift by the preceptor/clinical nurse manager/nurse in charge of shift.	
It is my responsibility to ensure that I have arranged a date for a preliminary interview. It is carried out at the beginning of the practice placement in order to discuss the learning opportunities and performance indicators to be attained during the practice placement.	
It is my responsibility to ensure that I have arranged a date for a mid-interview. It is carried out to discuss progress during the practice placement. My attendance is also reviewed at this meeting.	
It is my responsibility to ensure that I have arranged a date for a final interview. It is carried out at the end of the practice placement in order to review performance indicators, skills attained and to complete the record of the meeting.	
It is my responsibility to seek feedback on my progress throughout the practice placement.	
It is my responsibility to ensure that any final learning plan is notified to the preceptor/co- preceptor at the next clinical placement.	
It is my responsibility to act in accordance with local policies and guidelines (e.g., uniform policy).	
It is my responsibility to have all documentation signed off within two weeks of completing clinical time.	
<ul> <li>Students are assessed in relation to the Performance Indicators in each Domains of Competence</li> <li>Performance indicators should be signed off by the preceptor/associate preceptor when they are satisfied that the student has attained the standard.</li> <li>Any staff nurse who acts as a preceptor may sign performance indicators for students if they are s that the required level has been attained.</li> <li>Daily Record of Attendance must be completed at the end of each shift.</li> <li>100% attendance is required on all practice placements.</li> </ul>	9
L have read and understand the above instructions for NCAD Stars/Veer 2	

I have read and understood the above instructions for NCAD Stage/Year 2.

Student Signature:

Date:

### **Your Practice Placement**

"Clinical placements ... are where the world of nursing (midwifery) comes alive" (Levett-Jones & Bourgeois, 2022, p.3).

#### What to Expect

As you approach your practice placement you will have mixed feelings. Before you begin your practice, placement have a think about whom and what you are likely to encounter.

- How will you get there on time?
  - Check out the bus times, are they reliable, where can you park your car and what are the daily charges etc. Refer to ARC for additional details.
- > What first impression do you want to give?
  - Uniforms neat and clean. Hair up with understated makeup (if any), nails short, clean and no nail polish. No jewellery except wedding band and fob watch. Always wear your student identification badge.
- > What first impressions will you get?
  - Wards are busy places and you may feel in the way. Remember you are a student and are there to learn. Be open to asking questions; try to demonstrate enthusiasm and a commitment to the nursing/midwifery team.
- > Who will you meet?
  - Other students (get to know them they will be your allies), Registered Nurses/Midwives, Clinical Placement Coordinators, Clinical Nurse/Midwife Specialists, Health Care Assistants, Porters, Physiotherapists, Occupational therapists, Speech and language therapists, medical personal to name but a few, but most importantly you will meet patients/clients.
- > What will be expected of you?
  - Your preceptor will have specific expectations of you make sure you know what they are. If you are in any doubt, seek clarification.

You will be given individual clinical learning outcomes for each placement to use as a guide for your learning. You will have numerous challenges some will be exhilarating others daunting. Try not to take things personally and accept constructive feedback.

Patients/clients/families will look to you for support/information. Ensure that all information is delivered in compliance with your scope of practice and demonstrate a caring, listening and empathetic attitude.

#### Recommended reading (available from the Health Sciences Library)

Levett-Jones T. and Bourgeois, S. (2022) *The Clinical Placement: A Nursing Guide* (5<sup>th</sup> ed). London: Bailliere Tindall.

### Who to Turn To?

You are never alone when on practice placement and there are clinical, and university supports available to you. These supports are ineffective unless you fully engage with your learning outcomes. **What are you there to learn? You must be able to explain your learning outcomes** to your designated preceptor who will then guide and support you in achieving these outcomes?

#### **Clinical Supports**

- > Preceptor
  - Is there to supervise and guide your performance. Your preceptor will assess your attainment of the standards for each of the various domains of competence (more details about the domains are outlined below). Your preceptor will liaise with the CPC.
- Clinical Placement Coordinator (CPC)
  - Supports and facilitates your learning. Monitors the quality of the clinical learning environment.
     Liaises with the University and your Personal Tutor.

#### **UCD SNMHS Supports**

- UCD Personal Tutor
  - Offers assistance to you on matters, academic, clinical and personal. Your personal tutor will not routinely visit you when you are on placement, but if you are encountering any difficulties, they are available to support you. Your personal tutor liaises with the clinical site, CPC and preceptor.
- Student Advisor
  - Independent support who offers guidance on all matters, financial, personal, academic, and clinical. Liaises with personal tutor.

#### Please insert the following details:

Name of UCD Personal Tutor:	
E-mail address of UCD Personal Tutor:	
Phone number of UCD Personal Tutor:	
Name of Student Advisor:	Ms Anna Scully
E-mail address of Student Advisor:	anna.scully@ucd.ie
Phone number of Student Advisor:	01 7166 497

### **Practice Placement Documentation**

This National Competence Assessment Tool (NCAD) is an official document, containing a record of your attainments as a student in practice placement. The NCAD will be used as a dossier of evidence of your attainments throughout your education and training programme.

It is an essential record for course progression and for the awarding of the degree from UCD. It is an essential requirement for your registration as a nurse/midwife with the Nursing and Midwifery Board of Ireland (NMBI).

The NCAD should contain the records of the assessments of your clinical instruction.

It is your responsibility to know and understand the protocol for obtaining a clinical assessment. You are responsible for keeping your NCAD up-to-date and in good order.

Normally, you will be requested to submit your updated NCAD for inspection by internal and external examiners prior to the Programme Examination Board and/or at the end of the trimester/stage/year. At the beginning of each trimester in which a practice placement takes place students will be given the specific date to present their documentation.

The grade descriptors for clinical assessments are described in the UCD School of Nursing Midwifery and Health Systems policy on the presentation of undergraduate clinical modules (Appendix I) and as outlined in the UCD –Academic Regulation. Grades for clinical assessments are Grade Point Neutral.

# All assessment judgements are deemed to be provisional until the Programme Examination Board confirms the final results.

Please read carefully the steps in the clinical assessment protocol. You are responsible for ensuring that you understand the clinical assessment protocol.

### **Clinical Assessment Protocol**

Each student is required to complete practice placements in each year/stage of the programme. Each practice placement involves a clinical assessment. For the purpose of progression between stages of the programme and the award of the degree of BSc (Nursing/Midwifery), each student is required to achieve a 'pass' grade for each clinical module in the programme and met the requirements for attendance in all clinical placements. Full attendance is required on all practice placements thus ensuring compliance with the Nursing and Midwifery Board of Ireland (NMBI) registration requirements.

#### Regulations for Progression into any Stage/Year of the Programme

A student will not be permitted to progress to the next stage/year without having:

- > Attained a pass in the clinical modules for that stage/year and
- > Met the requirement for attendance for that stage (see regulations regarding attendance).

#### **Regulations for Assessment of Clinical Modules**

- > The final outcome of clinical assessment is recorded as either 'pass' or 'fail' and is grade point neutral.
- The student must attain a 'pass' grade in all clinical placements in order to attain an overall 'pass' for the stage and progress to the next stage of the programme.
- > A 'pass' in clinical assessment is determined on the basis of a student attaining the required performance indicators of assessment for the various domains of competence as outlined in the NCAD
- > The relevant sections of the NCAD must be completed at the appropriate time.
- > in consultation with the student's clinical preceptor and presented to the UCD personal tutor.
- > All students should be familiar with the documents listed below.
- Students should obtain comprehensive feedback from their preceptor during their clinical placements and at the mid interview in order to ensure that the student is aware of the areas of competence they may need to focus on in the remainder of a practice placement.
- Students should be very familiar with the protocol 'When a Supernumerary Student Is Having Significant Difficulties in Meeting Standards during a Clinical Placement and When a Supernumerary Student Is Unsuccessful in Their Clinical Assessment' (See appendix).
- In the case of a student failing to obtain a pass standard in a single practice placement, a final learning plan will be set in place for the student. The final learning plan will be prepared by the student's UCD personal tutor, in consultation with the student and the relevant person(s) in the student's hospital, that is, Clinical Placement Co-ordinator, Nurse Practice Development Co-ordinator, Director of Nursing.
- In the case of a student not attaining the performance indicators in a particular module, a repeat placement will be required.
- A student who fails a supernumerary clinical practice placement module having had three attempts will be ineligible to continue in that nursing or midwifery programme.

#### **Regulations Regarding Attendance**

- Practice placements are an integral part of the BSc (Nursing) and the BSc (Midwifery) degree programmes and are a mandatory requirement in order to ensure that each student meets the Nursing and Midwifery Board of Ireland (NMBI) minimum registration requirements in respect of clinical instruction and the academic requirements of the programme. Therefore, FULL attendance at all scheduled practice placements is mandatory; all attendances are monitored, and all absences recorded.
- A student that attains all domains and performance indicators for the modules in a stage/year but does not fulfil the attendance is required to complete the shortfall of absent time in the clinical setting.
- Large student numbers are accessing clinical sites for practice placements. In the event of you being absent from scheduled practice placement(s), you will be required to undertake additional practice placement time commensurate with the duration of time absent.
- This additional practice placement time will be scheduled during the summer holiday period and must be completed in full before progression to the subsequent year of the programme is possible.
- The precise scheduling of such periods of additional practice placement time is completely at the discretion of the facilitating health service provider and can occur AT ANY TIME during the summer holiday period. You will be offered one opportunity to make up this outstanding absence time during your summer holiday period. If you do not take up this first opportunity you may NOT be offered another date. Students should also note that practice placements will take place over a wide geographical area determined by the UCD Practice Placement Allocations Office.

#### All Students Should Be Familiar with the Following Documents (See Appendix)

- UCD Information Handbook for Students with particular reference to the section on Student Conduct on Work Placements.
- > Programme Outline, which contains details of the assessment schedules.
- Nurse Registration Programmes Standards and Requirements (2023) (Fifth Edition) Nursing and Midwifery Board of Ireland.
- > Protocol on the presentation of undergraduate clinical modules.
- Protocol in the following event: When a supernumerary student is having significant difficulties in meeting standards during a clinical placement and when a supernumerary student is unsuccessful in their clinical placement.
- Protocol for nursing/midwifery students wishing to avail of compassionate leave whilst on supernumerary clinical placement and internship placement.

#### Steps to be Followed in the Clinical Assessment Protocol

- Meet with the Clinical Placement Co-ordinator (CPC) to review learning opportunities for the practice placement.
- Report to the Clinical Nurse/Midwife Manager and the clinical preceptor and provide the clinical preceptor with the NCAD. It is the student's responsibility to make all relevant documentation available for the assessment process. Read the NCAD prior to your placement and reflect on your learning objectives.
- > All absences must be reported to relevant personnel as per local policy.
- Undertake a preliminary interview with the clinical preceptor to discuss learning needs, opportunities and performance indicators to be attained during the practice placement and co-sign the record of the meeting.
- Undertake a mid-interview (where appropriate) with the clinical preceptor to review progress, with particular reference to the learning needs and performance indicators to be attained. Review performance indicators attained at this stage and co-sign the record of the meeting. The student's attendance is also reviewed at this meeting.
- Undertake a final meeting with the clinical preceptor to review the learning needs and performance indicators attained and where appropriate, the record of skills.
- Co-sign the record of the final meeting which includes a Record of Attendance in the presence of the preceptor.
- > At the end of Year 2 practice placement present NCAD to UCD personal tutor for a review.
- Students are required to have all documentation completed within two weeks of the last day of their clinical placement.
- Students with absences outstanding need to attend UCD Practice Placement Allocations Office to arrange completion of outstanding time and collect a time sheet. Full attendance is required on all clinical placements thus ensuring compliance with the Nursing and Midwifery Board of Ireland (NMBI) registration requirements and progressing to the stage /year of the programme
- Following Unsuccessful Practice Placement, A Final Learning Plan, form should be completed in consultation with the student, preceptor, clinical placement coordinator and UCD personal tutor. A copy of the Final Learning Plan should be retained by the student for their own records.

### Guidelines for Completion of Self Evaluation for Practice Placements: Year 2

Undergraduate Nursing students are expected to complete a self-evaluation of learning needs and expectations on each placement, incorporating theory and clinical skills learning to-date in accordance with the practice placement learning outcomes. The self-evaluation of learning needs and expectations requires that you evaluate these for four main areas:

- Previous applicable experiences that I bring with me to this practice placement
- Learning outcomes and opportunities that I hope to achieve during this practice placement
- Any concerns that I have about this practice placement
- Relevant theoretical and practical learning that I bring to this practice placement
   Figure 1 provides a guide to help you with your evaluation (Nursing and Midwifery Board of Ireland (NMBI), 2019).

Identification of nursing learning outcomes and learning opportunities should commence once you find out the speciality of the particular clinical area for your placement.

Information relating to the speciality of your allocated placement site is held in ARC. It is important when thinking about what you hope to learn on this placement that you revise the module content for NMHS20830 Health Promotion, Research and Specialist Settings and read information in the core texts for your programme about the particular specialist setting. You also need to obtain the specific learning outcomes for that specialist placement on your first day on placement so that you can review these and set your own learning outcomes for that specialist setting.

A learning outcome states what you hope to learn during the placement, and it should build on the knowledge, skills and professional values that you have learnt on previous placements while also addressing the six domains of competence outlined in your Stage 2 and 3 NCAD and the Nurse Registration Programmes Standards and Requirements (NMBI, 2023) for your programme. While it is your responsibility to determine and write learning outcomes and expectations, examples of learning outcomes for each of the six domains of competence are listed below as a guide

#### Domain 1: Professional values and conduct of the nurse competences:

- I will respectfully engage with service users and clarify what is important to them and how I can be of professional help in a manner seeking to understand their equality, diversity and inclusivity needs with compassion, sensitivity and collaboration.
- I will consider and discuss the safety needs of each person allocated to my care with my preceptor.

**Domain 2:** Nursing practice and clinical decision-making competences (examples are relevant for specialities including care of the elderly or care of a person with a mental health condition. Can also be adapted for use in other speciality practice settings including Emergency Dept., Operating Theatre, intellectual disability,

community/home care/ PHN, maternity and paediatric settings).

- I will accurately assess the needs of a person who is elderly/has a mental health condition during this placement and record this information in the nursing records for that person.
- I will deliver safe and effective nursing care for an elderly person with dementia/ a person with depression by the end of the specialist placement.

#### Domain 3: Knowledge and Cognitive Competence

- I will consider the specialist placement I am undertaking and demonstrate an understanding of the nursing theory underpinning the nursing care and the treatment that the person is receiving (for example: eating disorders, later life care etc.)
- I will study and reflect on a professional guideline or on a challenging situation (potential or witnessed) and discuss this with my preceptor

**Domain 4: Communication and inter-personal competences** (example is relevant for specialties such as care of an elderly or care for a person with a mental health condition. Can also be adapted for use in other speciality practice settings including Emergency Dept., Operating Theatre, intellectual disability, community/home care/ PHN, maternity and paediatric settings).

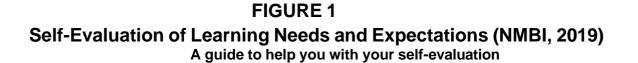
- I will demonstrate an understanding of the facilitators and barriers to effective communication with a person who is elderly/ has a mental health condition during this specialist placement.
- I will demonstrate safe and effective oral, written and electronic communication skills during this specialist placement.

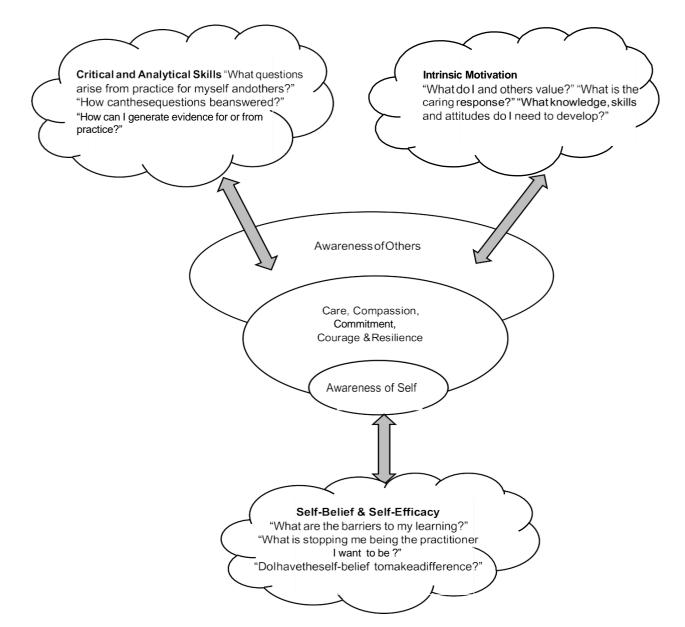
#### Domain 5: Management and team competences

- I will practice giving a comprehensive handover including age, diagnosis, risks, care plan, treatment plan, progress to date, person's perspective/requests etc. on at least one patient to my preceptor or the multidisciplinary team as directed having obtained the information directly from the person/service user, their family, my preceptor and the case notes.
- I will describe to my preceptor how I would respond to challenging events and unforeseen circumstances in practice with some examples identifying the policies or guidelines that pertain.
- I will develop a professional relationship with the multi-disciplinary team in the coordination of care for a person/service user in the practice setting.

#### Domain 6: Leadership potential and professional scholarship competences

- I will seek feedback and demonstrate how I use this constructively to develop professionally in this specialist practice setting.
- I will demonstrate how I will organise my learning time in the practice setting including actively seeking out learning opportunities during the specialist placement.





#### Sources

(McLean, 2012). Values for Nurses and Midwives in Ireland (NMBI, 2016)

With thanks to the Faculty of Health Sciences of the University of Southampton for allowing the use of some of their principles outlined in their assessment of practice document for adult nursing students.

#### References

McLean, C. (2012). The Yellow Brick Road: A Values Based Curriculum Model. Nurse Education in Practice, 12(1), 159-163.

Nursing and Midwifery Board of Ireland (2019). Guidelines for the Completion of the National Competence Assessment Documents for the Undergraduate Nursing Programmes. Nursing and Midwifery Board of Ireland, Dublin. Nursing and Midwifery Board of Ireland (2016) Nurse Registration Programmes Standards and Requirements. Nursing and Midwifery Board of Ireland, Dublin.

Nursing and Midwifery Board of Ireland (2016). Values for Nurses and Midwives in Ireland. Nursing and Midwifery Board of Ireland, Dublin

# NMHS20680 – PRACTICE PLACEMENT 2 (GENERAL NURSING)

## LONG PRACTICE PLACEMENT

# CARE OF THE OLDER PERSON

#### NMBI National Competence Assessment Document Year Two: Signature Bank

#### Preceptors/Associate Preceptors/Registered Nurses/Practitioners Registered with NMBI/Supervisors Signature Sheet

All Preceptors/Associate Preceptors/Practitioners Registered with NMBI /Supervisors signing nursing student documentation should insert their details below, as indicated.

Name of Preceptor/Associate Preceptor/Practitioner Registered with NMBI/ Supervisor (Print Name)	Signature	Practice Placement Area

Completing this grid is a requirement for any professional who is signing or making an entry in the National Competence Assessment Document.

#### NMBI National Competence Assessment Document Practice Placement Details, Attendance and Reflection Record

Name of practice placement	
Number of weeks in this practice placement	
Type of practice placement	
Name of the health service provider	
Phone number of placement	
Name of CNM	
Name of Preceptor	
Name of Associate Preceptor	
Name of CPC	

\*\*NMBI require 4 hours of reflective practice per week

Week 1 - Attendance Record							
Date							
Hours of duty:							
Nursing student	signature						
Preceptor signature							
Week 1 - Refl	lection Reco	rd				, ,	
Date	Structured R	eflection	Then	າຍ		Ho	ours
	Nursing student signature						
Date	Unstructured Reflection Theme Hours						
Reflection completed	Nursing stude	ent signature	I			I	

Week 2 - Attendance Record							
Date							
Hours of duty							
Nursing student signature							
Preceptor signature							

Week 2 - Reflection Record							
Date	Structured Reflection	Theme	Hours				
	Nursing student signature						
Date	Unstructured Reflection	Theme	Hours				
Reflection completed	Nursing student signature	•					

#### Week 3 - Attendance Record Date Hours of duty Nursing student signature Preceptor signature Week 3 - Reflection Record Date Structured Reflection Theme Hours Nursing student signature Unstructured Reflection Date Theme Hours Nursing student signature Reflection completed

Week 4 - Attendance Record								
Date								
Hours of duty								
Nursing student	signature							
Preceptor signat	Preceptor signature							
Week 4 - Refl	ection Reco	ord						
Date	Structured Reflection Theme Hours					lours		
	Nursing student signature							
Date	Unstructured Reflection Theme Hours							
Reflection completed	Nursing stude	ent signature					<b>i</b>	

Week 5 - Atter	ndance Rec	ord					
Date							
Hours of duty							
Nursing student	signature						
Preceptor signat	ure						
Week 5 - Refl	ection Reco	ord					
Date	Structured R	eflection		Theme			Hours
	Nursing stud	ent signature					
Date	Unstructured	Reflection		Theme			Hours
Reflection completed	Nursing stud	ent signature					
Week 6 - Atter	ndance Rec	ord					
Date							
Hours of duty							
Nursing student	signature						
Preceptor signat	ure						
Week 6 - Refl	ection Reco	ord	-		-		
Date	Structured R	eflection		Theme			Hours
	Nursing student signature						
Date	Unstructured	Reflection		Theme			Hours
Reflection completed	Nursing student signature						

#### NMBI National Competence Assessment Document Year Two Practice Placement: Self-Evaluation of Learning Needs and Expectations

To be completed by the Undergraduate nursing student prior to practice placement, incorporating theory and clinical skills learning to date. Learning plan agreed with Preceptor/Associate Preceptor for practice placement (in accordance with the practice placement learning outcomes). See Appendix 1 in Guidelines for the National Competence Assessment Document.

The previous applicable experiences that I bring with me to this practice placement are
The learning outcomes and opportunities that I hope to achieve during this practice
placement are
Any concerns that I have about this practice placement are
The relevant theoretical and practical learning that I bring to this practice placement are

#### NMBI National Competence Assessment Document - Year Two Competence Assessment Interviews Practice Placement: Preliminary Interview Must be completed within the first 2 days

Name of Preceptor		
Name of Associate Preceptor		
To be completed by the Nursing Student: Learning needs identified by the nursing outcomes		t learning
To be completed by the Preceptor/Ass Learning plan agreed with Preceptor/Ass accordance with the practice placement	ociate Preceptor for practice place	ment (in
Orientation to practice placement and	Date:	
Practice placement learning outcomes Nursing student signature	Date:	
Preceptor/Ass. Preceptor signature	Date:	
Proposed date for mid interview		
Proposed date for the final interview		

<b>NMBI National Competence Assessment Document</b>
Year Two: Competence Assessment Interviews
Practice Placement: Mid Interview

To be completed by the Nursing Student: Nursing student's review of progress during practice placement to date (refer to practice placement learning outcomes)

To be completed by the Preceptor/Associate Preceptor:

Preceptor/Associate Preceptor's review of nursing student's progress during practice placement to date (in accordance with the practice placement learning outcomes)

Nursing student signature		Date:
Preceptor/Associate Preceptor signature		Date:
Does the nursing student require additional learning support to achieve competences?	Yes*	No
CPC signature (if yes above)		Date:

\*If yes, contact CPC and adhere to local HEI policy and procedures

#### NMBI National Competence Assessment Document Year Two: Competence Assessment Interviews (Reflection)

As part of the nursing student's competence assessment, the nursing student is required to complete ONE piece of reflective writing per practice placement, regardless of duration. The purpose of reflective writing is to demonstrate learning. The reflective writing is to provide one source of evidence relevant to the learning that has been achieved and must be linked to the practice placement learning outcomes in a particular domain. The nursing student should follow the template provided in the competence assessment document.

\*The nursing student, Preceptor/CPC/Link Academic Staff must ensure that Persons, Children, Service Users or Staff are not identified in the reflective writing piece.

#### Reflective Practice: Nursing Student Reflection using Gibbs Model of Reflection (1988) Reflection must relate to situations encountered by the nursing student in this practice placement.

Description – What happened?
Feelings – What were you thinking and feeling?

Evaluation - What was good and bad about the experience?

Analysis – What sense can you make of the situation?

Conclusion – What else could you have done?

Action plan – If it arose again, what would you do	n. what would you do?	arose again.	Action plan – If it
--	-----------------------	--------------	---------------------

Nursing student signature	Date:
Preceptor/Associate Preceptor signature	Date:

#### NMBI National Competence Assessment Document - Year Two Competence Assessment Interviews Practice Placement: Progress Notes (Performing at Year 2 Level of Competence)

Preceptor/A have on nursing	ssociate Preceptor can use this space to write g student's development of competences	any pro	gress notes they may
Signature	Da	ate	
Signature	Da	ate	
Signature	Da	ate	
		/	
Signature	Da	ate	

### **Record of Student-Preceptor Meetings**

This additional page can be used to continue an intermediate meeting (learning plan) or to document any further meetings between the intermediate and final meeting.

#### NMBI National Competence Assessment Document Year Two: Six Domains of Competence

NMBI have determined that to practise safely and effectively as a Registered Nurse, a nursing student must demonstrate competence in the following Six Domains of Competence:

- 1. Professional Values and Conduct of the Nurse Competences
- 2. Nursing Practice and Clinical Decision-Making Competences
- 3. Knowledge and Cognitive Competences
- 4. Communication and Interpersonal Competences
- 5. Management and Team Competences
- 6. Leadership Potential and Professional Scholarship Competences

Competence is defined as the attainment of knowledge, intellectual capacities, practice skills, integrity and professional and ethical values required for safe, accountable and effective practice as a Registered Nurse. To assist in determining if a nursing student has met the required level of competence, NMBI has detailed performance criteria for each domain and relevant indicators which demonstrate if the performance criteria have been met (NMBI 2016).

Year 2: This level recognises that the undergraduate nursing student is an advanced beginner and has participation and/ or Identification in the provision of care in the practice environment. The undergraduate nursing student needs both the assistance and *close supervision* of the Registered Nurse/ Practitioner Registered with NMBI/ Supervisor while participating in the provision of person- centred nursing. *Close supervision is defined as the presence or close proximity to the undergraduate nursing student while providing delegated nursing care to children/service users/persons and supports family members.* Frequent prompting may be required to support the nursing student in the provision of person-centred nursing and in the identification of its underpinning evidence. The nursing student begins to identify learning needs through discussion with the Preceptor/Associate Preceptor/Supervisor.

In Year 2, at the end of each practice placement, nursing students have to achieve all domains at participation and/or identification level in line with local HEI policy and procedures.

#### Advanced Beginner

The nursing student demonstrates acceptable performance based on previous experience gained in real clinical situations.

#### Participation

The nursing student becomes a participant rather than an observer with the support of the preceptor where learning opportunities are identified in partnership.

#### Identification

The nursing student takes more responsibility for their own learning and participation and initiates appropriate action and evaluates the same.

#### NMBI National Competence Assessment Document – Year Two: Six Domains of Competence Domain 1: Professional Values and Conduct of Nurse Competences

Criteria related to practising safety, compassionately and professionally under the *close supervision* of a Preceptor/Associate Preceptor/Registered Nurse.

\*P – Participation: The nursing student becomes a participant rather than an observer with the support of the Preceptor where learning opportunities are identified in partnership.

\*\*I – Identification: The nursing student takes more responsibility for their own learning and participation and initiates appropriate action and evaluates same. Yes =  $\sqrt{}$ : Competence achieved. No= X: Competence not achieved.\*\*\*Initials – Initials of the Preceptor/Associate Preceptor or Practitioner Registered with NMBI.

1.1 Den	nonstrates safe, person-centred care	*P(Yes= √ or No=X)	**l(Ye= ✓ or No= X)	Initials
a.	Practises safely in delivering nursing interventions			
b.	Assesses risk for safe moving and handling when undertaking nursing care			
C.	Maintains safe hand hygiene			
d.	Adheres to regulations for infection prevention and control			
e.	Acts responsibly when responding to emergency situations			
f.	Acts responsibly in situations of risk to protect vulnerable people			

1.2 D	emonstrates compassion in providing nurse care	*P (Yes=√ or No=X)	**I (Yes=√ or No= X)	Initials
a.	Supports persons and vulnerable adults and their families with compassion and kindness through their health service experience and during periods of emotional distress			
b.	Acts in a professional manner that is attentive, sensitive and non-discriminatory towards persons and vulnerable adults and their families, respecting choice and diversity in culture, faith and social background			
C.	Assists persons and vulnerable adults and their families to maintain their dignity and wellbeing when undergoing diagnostic, nursing or medical procedures			
1.3 D	emonstrates responsible and professional practice	*P (Yes=√ or No=X)		Initials
a.	Clarifies with preceptor situations that are beyond the level of competence			
b.	Takes responsibility for completing delegated nursing interventions			
C.	Practises in accordance with local policies, procedures, protocols and guidelines (PPPGs)			
d.	Documents and reports nursing interventions in accordance with local policies, procedures, protocols and guidelines (PPPGs)			

#### NMBI National Competence Assessment Document – Year Two: Six Domains of Competence Domain 2: Nursing Practice and Clinical Decision-Making Competences

Criteria related to delivering effective, person-centred nursing care under *the close supervision* of a Preceptor/Associate Preceptor/Registered Nurse.

2.1 A	ssesses the person's nursing and health needs	P (Yes=√ or No =X)	l (Yes =√ or No= X)	Initials
a.	Assists the Registered Nurse to take a nursing history on admission or as part of a re-assessment of a person's health needs			
b.	Reviews with the Registered Nurse information collated using an appropriate person-centred framework			
C.	Identifies within observations variations from normal health or development for the person			
2.2 PI	ans and prioritises person-centred nursing care	P (Yes=√ or No =X)	l (Yes =√ or No= X)	Initials
a.	Assists a Registered Nurse to develop a person-centred nursing care plan			
b.	Identifies with Registered Nurse person-centred actual and potential goals			
C.	Identifies priorities for the structuring of person-centred goals within a care plan			
d.	Discusses an aspect of their care plan with the person concerned and immediate family members			

2.3 Un	dertakes nursing interventions	P (Yes=√ or No = X)	I (Yes=√ or No= X)	Initials
a.	Supports the person and family to promote general health, emotional wellbeing and development			
b.	Assists the multidisciplinary team to deliver nursing interventions in accordance with a person-centred care plan			
C.	Assists the person to meet essential needs in accordance with a person-centred care plan			
d.	Carries out instructions in a responsible and timely manner in accordance with local PPPGs			
e.	Records nursing interventions, observations and feedback from the person and family accurately and concisely			
f.	Demonstrates respect for privacy and confidentiality in the safeguarding of personal and clinical data in written, verbal and electronic record keeping			
g.	Uses clinical equipment safely, showing awareness of limitations and associated hazards in usage and disposal			
h.	Assists the Registered Nurse in the safe administration and management of medicines			
2.4 Ev	aluates person-centred nursing care	P (Yes=√ or No = X)	l (Yes=√ or No= X)	Initials
a.	Reviews with the Registered Nurse nursing observations, clinical data and feedback from the person and multidisciplinary team to evaluate the plan of care			
b.	Assists the Registered Nurse in gathering accurate information and in the evaluation of the person- centred care			
C.	Assists the Registered Nurse to review and revise the planned outcomes or nursing interventions fora person or vulnerable			
d.	Assists the Registered Nurse to carry out a re-assessment of a person's nursing and healthcare needs			
2.5 Uti	lises clinical judgement	P (Yes=√ or No= X)	l (Yes=√ or No= X)	Initials
a.	Recognises and reports If a person's physical, psychological or developmental condition is deteriorating			
b.	Assists the multidisciplinary team in response to fundamental changes to a person's optimal health status			
C.	Demonstrates how to act in an emergency and to administer essential life-saving intervention to a person			
d.	Identifies situations and the process for referral for specialist intervention in response to fundamental changes in a person health status			

#### NMBI National Competence Assessment Document – Year Two: Six Domains of Competence Domain 3: Nursing knowledge and Cognitive Competencies

Criteria related to the application of knowledge and understanding of the health continuum and of principles from health and life sciences underpinning practice under the *close supervision* of a Preceptor/Associate Preceptor/Registered Nurse.

3.1 Pra	ctises from a competent knowledge base	P (Yes=√ or No=X)	l (Yes =√ or No= X)	Initials
a.	Identifies with reference to best practice guidelines an intervention to meet a person's nursing or health goal			
b.	Applies knowledge of human development in relation to the human and life sciences to the functioning of a person in meeting their nursing and health needs			
С.	Safely and accurately carries out medication calculations and management with particular regard to the vulnerability of persons in receipt of healthcare			
d.	Sources information relevant to nursing intervention in this practice placement			
e.	Outlines to the Registered Nurse vulnerabilities and co-morbidities commonly associated with a person's health and nursing care in this practice placement			
f.	Identifies a potential nursing approach to an ethical dilemma encountered in this practice placement			
g.	Discusses with Registered Nurse the influence of legislation on the nursing care of a person in this practice placement			
h.	Discusses one aspect of nursing care that is subject to quality audit			
3.2 Use	es critical thinking and reflection to inform practice	P (Yes=√ or No=X)	l (Yes =√ or No= X)	Initials
a.	Identifies examples of policies, procedures, protocols and guidelines (PPPGs) for application to a specific aspect of nursing care relevant to this practice placement			
b.	Reflects using a Gibbs (1988) cycle of reflection on a situation found to be challenging within this practice placement			

#### NMBI National Competence Assessment Document – Year Two: Six Domains of Competence Domain 4: Communication and Interpersonal Competences

Criteria related to effective communication and empathic interpersonal skills under the *close supervision* of a Preceptor/Associate Preceptor/Registered Nurse.

	ommunicates in a person-centred manner	P (Yes=√ or No=X)	l (Yes =√ or No= X)	Initials
a.	Demonstrates the ability to listen, seek clarification and to carry out instructions safely			
b.	Discusses the principles of cultural diversity, dignity and autonomy			
C.	Demonstrates active listening skills and responses when communicating with a person with emotional, sensory, intellectual or cultural communication difficulties			
d.	Uses person-centred communication strategies and demonstrates respect for a person's rights and choices			
e.	Provides emotional support to persons and their family when undertaking nursing interventions and procedures			
f.	Engages with a person and immediate family regarding their experience of nursing interventions and health procedures			
g.	Assists a person to develop self-management skills in an aspect of healthcare			

4.2 Co	mmunicates accurately with the healthcare team	P (Yes=√ or No=X)	Initials
a.	Communicates clearly and effectively with the members of the multidisciplinary team		
b.	Demonstrates safe and effective communication skills, in oral, written and electronic modes		
C.	Uses professional nursing terminology and accurately reports, records and documents clinical observations		
d.	Discusses when and how to make a referral for a person who requires language translators, interpreters or communication supports		
e.	Assists a Registered Nurse in discharge planning or transition arrangements in liaison with the community or other members of the multidisciplinary team		

#### NMBI National Competence Assessment Document – Year Two: Six Domains of Competence

#### Domain 5: Nursing Management and Team Competencies

Criteria related to the application of management and team working competence under the *close supervision* of a Preceptor/Associate Preceptor/Registered Nurse.

5.1 Pra	ctises in a collaborative manner	P (Yes=√ or No=X)	I (Yes =√ or No= X)	Initials
a.	Interacts with members of the multidisciplinary team in a collaborative partnership			
b.	Develops a professional relationship with members of the multidisciplinary team to coordinate an aspect of a person's care			
5.2 Mar	ages team, others and self safely	P (Yes=√ or No=X)	l (Yes =√ or No= X)	Initials
a.	Demonstrates organisation in preparation for carrying out nursing interventions			
b.	Promotes a safe and therapeutic environment for a person			
C.	Recognises situations that potentially challenge self or others, identifying actions to reduce risk			
d.	Recognises risks and hazards associated with nursing interventions and escalates these to Registered Nurse as appropriate			

#### NMBI National Competence Assessment Document – Year Two: Six Domains of Competence

#### Domain 6: Leadership Potential and Professional Scholarship Competences

Criteria related to effective leadership potential and self-awareness under the *close supervision* of a Preceptor/Associate Preceptor/Registered Nurse.

6.1 De	evelops leadership potential	*P (Yes=√ or No=X)	**I (Yes=√ or No= X)	Initials
a.	Utilises feedback, supervision and appraisal constructively to enhance self-awareness and proficiency			
b.	Acknowledges personal and professional responsibility for own actions			
6.2 D	evelops professional scholarship	*P (Yes=√ or No=X)	**I (Yes=√ or No= X)	Initials
a.	Identifies learning needs with a Preceptor/Associate Preceptor			
b.	Applies learning derived from supervision or preceptor feedback to enhance own practice setting			

#### NMBI National Competence Assessment Document – Year Two Competence Assessment Interviews Practice Placement: Final Interview

Nursing student's review of progress during practice placement (refer to original practice placement learning outcomes and nursing student reflection)

#### To be completed by the Preceptor/Associate Preceptor:

Preceptor/Associate Preceptor's review of nursing student's progress during practice placement (refer to original practice placement learning outcomes and nursing student reflection)

		Circle as A	
	PIEZSE		
	I ICUSC		priace

Yes	No*
Preceptor signature	
Nursing student signature	
Date	

\*Where the Supervisor is not a Registered Nurse, a Registered Nurse must sign this assessment following a consultation with the Supervisor.

\*\*If no, please indicate the domains which were not achieved. Contact the CPC in line with local HEI policies and procedures.

#### NMBI National Competence Assessment Document – Year Two Competence Assessment Interviews

Domains and Indicators that were not achieved by the Nursing Student in this Practice Placement

Preceptor signature Date:	
Preceptor signatureDate:Nursing student signatureDate:CPC/ HEI signatureDate:	

## NMHS20680 – PRACTICE PLACEMENT 2 (GENERAL NURSING)

## LONG PRACTICE PLACEMENT

## GENERAL MEDICAL OR GENERAL SURGICAL PLACEMENT

**4 WEEKS OR MORE** 

BSc in General Nursing NCAD - CASC 2024.

#### NMBI National Competence Assessment Document Year Two: Signature Bank Preceptors/Associate Preceptors/Registered Nurses/Practitioners Registered with NMBI/Supervisors Signature Sheet

All Preceptors/Associate Preceptors/Practitioners Registered with NMBI/Supervisors signing nursing student documentation should insert their details below, as indicated.

Name of Preceptor/Associate Preceptor/Practitioner Registered with NMBI/ Supervisor (Print Name)	Signature	Practice Placement Area

Completing this grid is a requirement for any professional who is signing or making an entry in the National Competence Assessment Document.

#### NMBI National Competence Assessment Document Practice Placement Details, Attendance and Reflection Record

Name of practice placement	
Number of weeks in this practice placement	
Type of practice placement	
Name of the health service provider	
Phone number of placement	
Name of CNM	
Name of Preceptor	
Name of Associate Preceptor	
Name of CPC	

#### \*\*NMBI require 4 hours of reflective practice per week

Week 1 - Atte	ndance Re	cord				
Date						
Hours of duty						
Nursing student	signature					
Preceptor signat	ure					
Week 1 - Refl	ection Rec	ord		1		
Date	Structured R	Reflection	Theme	)		Hours
Date	Unstructured	d Reflection	Theme	)		Hours
Reflection completed	Nursing stud	lent signature			I	

Week 2 - Attendance Re	cord		
Date			
Hours of duty			
Nursing student signature			
Preceptor signature			

Week 2 - Re	eflection Record		
Date	Structured Reflection	Theme	Hours
Date	Unstructured Reflection	Theme	Hours
Reflection completed	Nursing student signature		

Week 3 - Atte	endance Re	cord				
Date						
Hours of duty						
Nursing student	signature					
Preceptor signat	ture					
Week 3 - Refl	lection Rec	ord				-
Date	Structured R	eflection	Theme	9	ŀ	Hours
Date	Unstructured	Reflection	Theme	!	ŀ	Hours
Reflection completed	Nursing stud	ent signature			I	

Week 4 - Atte	ndance Re	cord				
Date						
Hours of duty						
Nursing student	signature					
Preceptor signat	ure					
Week 4 - Refl	ection Rec	ord				
Date	Structured R	eflection	Theme	)		Hours
Date	Unstructured	d Reflection	Theme	)		Hours
Reflection completed	Nursing stuc	lent signature				

Week 5 - Atte	ndance Re	cord					
Date							
Hours of duty							
Nursing student	signature						
Preceptor signat	ure						
Week 5 - Refl	ection Rec	ord					
Date	Structured F	Reflection		Theme	)	ŀ	lours
Date	Unstructure	d Reflection	ion Theme Hours		lours		
Reflection completed	Nursing stud	lent signature					
Week 6 - Atte	ndance Re	cord					
Date							
Hours of duty							
Nursing student	signature						
Preceptor signat	ure						
Week 6 - Refl	ection Rec	ord					l
Date	Structured F	Reflection		Theme	)	F	lours
Date	Unstructure	d Reflection		Theme	;	 F	lours
Reflection completed	Nursing stud	lent signature					

#### NMBI National Competence Assessment Document Year Two Practice Placement: Self Evaluation of Learning Needs and Expectations

To be completed by the Undergraduate nursing student prior to practice placement, incorporating theory and clinical skills learning to date. Learning plan agreed with Preceptor/Associate Preceptor for practice placement (in accordance with the practice placement learning outcomes). See Appendix 1 in Guidelines for the National Competence Assessment Document.

The previous applicable experiences that I bring with me to this practice placement are ...

The learning outcomes and opportunities that I hope to achieve during this practice placement are...

Any concerns that I have about this practice placement are ...

The relevant theoretical and practical learning that I bring to this practice placement are

### NMBI National Competence Assessment Document-Year Two Competence Assessment Interviews Practice Practice Placement: Preliminary Interview (Must be completed within the first 2 days)

Name of Preceptor		
Name of Associate Preceptor		
To be completed by the Nursing Student: Learning needs identified by the nursing outcomes		t learning
To be completed by the Preceptor/Ass	ociato Procontor:	
Learning plan agreed with Preceptor/Ass	ociate Preceptor for practice place	ment (in
accordance with the practice placement	learning outcomes)	
Orientation to practice placement and Practice placement learning outcomes	Date:	
	Date: Date:	
Practice placement learning outcomes		
Practice placement learning outcomes Nursing student signature	Date:	

#### NMBI National Competence Assessment Document Year Two: Competence Assessment Interviews Practice Placement: Mid Interview

Nursing student's review of progress during practice placement to date (refer to practice placement learning outcomes)

To be completed by the Preceptor/Associate Preceptor:

Preceptor/Associate Preceptor's review of nursing student's progress during practice placement to date (in accordance with the practice placement learning outcomes)

Nursing student signature		Date
Preceptor/Associate Preceptor signature		Date:
Does the nursing student require additional learning support to achieve competences?	Yes*	No
CPC signature (if yes above)		Date:

\*If yes, contact CPC and adhere to local HEI policy and procedures

#### NMBI National Competence Assessment Document Year Two: Competence Assessment Interviews (Reflection)

As part of the nursing student's competence assessment, the nursing student is required to complete ONE piece of reflective writing per practice placement, regardless of duration. The purpose of reflective writing is to demonstrate learning. The reflective writing is to provide one source of evidence relevant to the learning that has been achieved and must be linked to the practice placement learning outcomes in a particular domain. The nursing student should follow the template provided in the competence assessment document.

\*The nursing student, Preceptor/CPC/Link Academic Staff must ensure that Persons, Children, Service Users or Staff are not identified in the reflective writing piece.

#### Reflective Practice: Nursing Student Reflection using the Gibbs Model of Reflection (1988)

Reflection must relate to situations encountered by the nursing student in this practice placement.

Description – What happened?
Feelings – What were you thinking and feeling?
Feelings – What were you thinking and feeling?
Feelings – What were you thinking and feeling?
Feelings – What were you thinking and feeling?
Feelings – What were you thinking and feeling?
Feelings – What were you thinking and feeling?
Feelings – What were you thinking and feeling?
Feelings – What were you thinking and feeling?
Feelings – What were you thinking and feeling?
Feelings – What were you thinking and feeling?
Feelings – What were you thinking and feeling?

Analysis – What sense can you make of the situation?

Conclusion – What else could you have done?

Nursing student signature	Γ	Date:
Preceptor/Associate Preceptor signature	Ε	Date:

#### NMBI National Competence Assessment Document-Year Two Competence Assessment Interviews Practice Placement: Progress Notes

#### (Performing at Year 2 Level of Competence)

Preceptor/Asso have on nursing	Preceptor/Associate Preceptor can use this space to write any progress notes they may have on nursing student's development of competences					
Signature		Date				
	· ·					
Signature		Date				
Signature		Date				
			·			
Signature		Date				

# **Record of Student-Preceptor Meetings**

This additional page can be used to continue an intermediate meeting (learning plan) or to document any further meetings between the intermediate and final meeting.

#### NMBI National Competence Assessment Document Year Two: Six Domains of Competence

NMBI have determined that to practise safely and effectively as a Registered Nurse, a nursing student must demonstrate competence in the following Six Domains of Competence:

- 1. Professional Values and Conduct of the Nurse Competences
- 2. Nursing Practice and Clinical Decision-Making Competences
- 3. Knowledge and Cognitive Competences
- 4. Communication and Interpersonal Competences
- 5. Management and Team Competences
- 6. Leadership Potential and Professional Scholarship Competences

Competence is defined as the attainment of knowledge, intellectual capacities, practice skills, integrity and professional and ethical values required for safe, accountable and effective practice as a Registered Nurse. To assist in determining if a nursing student has met the required level of competence, NMBI has detailed performance criteria for each domain and relevant indicators which demonstrate if the performance criteria have been met (NMBI, 2016).

Year 2: This level recognises that the undergraduate nursing student is an advanced beginner and has participation and/ or Identification in the provision of care in the practice environment. The undergraduate nursing student needs both the assistance and *close supervision* of the Registered Nurse/ Practitioner Registered with NMBI/ Supervisor while participating in the provision of person-centred nursing. *Close supervision is defined as the presence or close proximity to the undergraduate nursing student while providing delegated nursing care to children/service users/persons and supports family members*. Frequent prompting may be required to support the nursing student in the provision of person-centred nursing and in the identification of its underpinning evidence. The nursing student begins to identify learning needs through discussion with the Preceptor/Associate Preceptor/Supervisor.

# In Year 2, at the end of each practice placement, nursing students have to achieve all domains at participation and/or identification level in line with local HEI policy and procedures. Advanced Beginner

The nursing student demonstrates acceptable performance based on previous experience gained in real clinical situations.

#### Participation

The nursing student becomes a participant rather than an observer with the support of the preceptor where learning opportunities are identified in partnership.

#### Identification

The nursing student takes more responsibility for their own learning and participation and initiates appropriate action and evaluates the same.

#### NMBI National Competence Assessment Document – Year Two: Advanced Beginner Domain 1: Professional Values and Conduct of the Nurse Competences

Criteria related to practising safety, compassionately and professionally under the *close supervision* of a Preceptor/Associate Preceptor/Registered Nurse.

\*P – Participation: The nursing student becomes a participant rather than an observer with the support of the Preceptor where learning opportunities are identified in partnership.

\*\*I – Identification: The nursing student takes more responsibility for their own learning and participation and initiates appropriate action and evaluates same.

Yes =  $\checkmark$ : Competence achieved.

No= X : Competence not achieved.

\*\*\*Initials – Initials of the Preceptor/Associate Preceptor or Practitioner Registered with NMBI.

1.1 Demo	nstrates safe, person-centred care	*P(Yes ✓ or No=X)	**I (Yes=√ or No= X)	Initials
a.	Practises safely in delivering nursing interventions			
b.	Assesses risk for safe moving and handling when undertaking nursing care			
C.	Maintains safe hand hygiene			
d.	Adheres to regulations for infection prevention and control			
e.	Acts responsibly when responding to emergency situations			
f.	Acts responsibly to situations of risk to a person			

1.2 Demor	1.2 Demonstrates compassion in providing nurse care		**l (Yes=√ or No= X)	Initials
a.	Supports persons and vulnerable adults and their families with compassion and kindness through their health service experience and during periods of emotional distress			
b.	Acts in a professional manner that is attentive, sensitive and non-discriminatory towards persons and vulnerable adults and their families, respecting choice and diversity in culture, faith and social background			
C.	Assists persons and vulnerable adults and their families to maintain their dignity and wellbeing when undergoing diagnostic, nursing or medical procedures			

1.3 Demor	nstrates responsible and professional practice	**I (Yes=√ or No= X)	Initials
a.	Clarifies with preceptor situations that are beyond the level of competence		
b.	Takes responsibility for completing delegated nursing interventions		
С.	Practises in accordance with local policies, procedures, protocols and guidelines (PPPGs)		
d.	Documents and reports nursing interventions in accordance with local policies, procedures, protocols and guidelines (PPPGs)		

#### NMBI National Competence Assessment Document – Year Two: Advanced Beginner Domain 2: Nursing Practice and Clinical Decision Making Competences

Criteria related to practising safety, compassionately and professionally under the *close supervision* of a Preceptor/Associate Preceptor/Registered Nurse.

2.1 As	sesses the person's nursing and health needs	P (Yes=√ or No =X)	l (Yes =√ or No= X)	Initials
a.	Assists the Registered Nurse to take a nursing history on admission or as part of a re-assessment of a person's health needs			
b.	Reviews with the Registered Nurse information collated using an appropriate person-centred framework			
C.	Identifies within observations variations from normal health or development for the person			
2.2 Pl	ans and prioritises person-centred nursing care	P (Yes=√ or No =X)	I (Yes =√ or No= X)	Initials
a.	Assists a Registered Nurse to develop a person-centred nursing care plan			
b.	Identifies with Registered Nurse person-centred actual and potential goals			
C.	Identifies priorities for the structuring of person-centred goals within a care plan			
d.	Discusses an aspect of their care plan with the person concerned and immediate family members			

2.3 Un	dertakes nursing interventions	P (Yes=√ or No = X)	l (Yes=√ Or No= X)	Initials
a.	Supports the person and family to promote general health, emotional wellbeing and development			
b.	Assists the multidisciplinary team to deliver nursing interventions in accordance with a person-centred care plan			
C.	Assists the person to meet essential needs in accordance with a person-centred care plan			
d.	Carries out instructions in a responsible and timely manner in accordance with local PPPGs			
e.	Records nursing interventions, observations and feedback from the person and family accurately and concisely			
f.	Demonstrates respect for privacy and confidentiality in the safeguarding of personal and clinical data in written, verbal and electronic record keeping			
g.	Uses clinical equipment safely, showing awareness of limitations and associated hazards in usage and disposal			
h.	Assists the Registered Nurse in the safe administration and management of medicines			
2.4 Ev	aluates person-centred nursing care	P (Yes=√ or No = X)	l (Yes=√ or No= X)	Initials
a.	Reviews with the Registered Nurse nursing observations, clinical data and feedback from the person and multidisciplinary team to evaluate the plan of care			
b.	Assists the Registered Nurse in gathering accurate information and in the evaluation of the person- centred care			
C.	Assists the Registered Nurse to review and revise the planned outcomes or nursing interventions fora person or vulnerable			
d.	Assists the Registered Nurse to carry out a re-assessment of a person's nursing and healthcare needs			
2.5 Uti	lises clinical judgement	P (Yes=√ or No = X)	l (Yes=√ or No=X)	Initials
a.	Recognises and reports If a person's physical, psychological or developmental condition is deteriorating			
b.	Assists the multidisciplinary team in response to fundamental changes to a person's optimal health status			
C.	Demonstrates how to act in an emergency and to administer essential life-saving intervention to a person			
d.	Identifies situations and the process for referral for specialist intervention in response to fundamental changes in a person			

#### NMBI National Competence Assessment Document – Year Two: Advanced Beginner Domain 3: Nursing Knowledge and Cognitive Competencies

Criteria related to the application of knowledge and understanding of the health continuum and of principles from health and life sciences underpinning practice under the *close supervision* of a Preceptor/Associate Preceptor/Registered Nurse.

3.1 Practi	ses from a competent knowledge base	P (Yes=√ or No=X)	l (Yes =√ or No= X)	Initials
a.	Identifies with reference to best practice guidelines an intervention to meet a person's nursing or health goal			
b.	Applies knowledge of human development in relation to the human and life sciences to the functioning of a person in meeting their nursing and health needs			
C.	Safely and accurately carries out medication calculations and management with particular regard to the vulnerability of persons in receipt of healthcare			
d.	Sources information relevant to nursing intervention in this practice placement			
e.	Outlines to the Registered Nurse vulnerabilities and co-morbidities commonly associated with a person's health and nursing care in this practice placement			
f.	Identifies a potential nursing approach to an ethical dilemma encountered in this practice placement			
g.	Discusses with Registered Nurse the influence of legislation on the nursing care of a person in this practice placement			
h.	Discusses one aspect of nursing care that is subject to quality audit			
3.2 Uses	critical thinking and reflection to inform practice	P (Yes=√ or No=X)	I (Yes =√ or No= X)	Initials
a.	Identifies examples of policies, procedures, protocols and guidelines (PPPGs) for application to a specific aspect of nursing care relevant to this practice placement			
b.	Reflects using a Gibbs (1988) cycle of reflection on a situation found to be challenging within this practice placement			

#### NMBI National Competence Assessment Document – Year Two: Advanced Beginner Domain 4: Communication and Interpersonal Competences

Criteria related to effective communication and empathic interpersonal skills under the *close supervision* of a Preceptor/Associate Preceptor/Registered Nurse.

4.1 C	ommunicates in a person-centred manner	P (Yes=√ or No=X)	I (Yes =√ or No= X)	Initials
a.	Demonstrates the ability to listen, seek clarification and to carry out instructions safely			
b.	Discusses the principles of cultural diversity, dignity and autonomy			
C.	Demonstrates active listening skills and responses when communicating with a person with emotional, sensory, intellectual or cultural communication difficulties			
d.	Uses person-centred communication strategies that demonstrate respect for the rights and choices of a person and their family			
e.	Provides emotional support to a person and their primary carer when undertaking nursing interventions and procedures			
f.	Engages with a person and immediate family regarding their experience of nursing interventions and health procedures			
g.	Assists a person to develop self-management skills in an aspect of healthcare			

4.2 Co	4.2 Communicates accurately with the healthcare team		l (Yes =√ or No= X)	Initials
a.	Communicates clearly and effectively with the members of the multidisciplinary team			
b.	Demonstrates safe and effective communication skills, in oral, written and electronic modes			
C.	Uses professional nursing terminology and accurately reports, records and documents clinical observations			
d.	Discusses when and how to make a referral for a person who requires language translators, interpreters or communication supports			
e.	Assists a Registered Nurse in discharge planning or transition arrangements in liaison with the community or other members of the multidisciplinary team			

#### NMBI National Competence Assessment Document – Year Two: Advanced Beginner Domain 5: Nursing Management and Team Competences

Criteria related to the application of management and teamworking competence under the *close supervision* of a Preceptor/Associate Preceptor/Registered Nurse.

5.1 Pr	actices in a collaborative manner	P (Yes=√ or No=X)	I (Yes =√ or No= X)	Initials
a.	Interacts with members of the multidisciplinary team in a collaborative partnership			
b.	Develops a professional relationship with members of the multidisciplinary team to coordinate an aspect of a person's care			
5.2 Ma	anages team, others and self safely	P (Yes=√ or No=X)	I (Yes =√ or No= X)	Initials
a.	Demonstrates organisation in preparation for carrying out nursing interventions			
b.	Promotes a safe and therapeutic environment for a person			
C.	Recognises situations that potentially challenge self or others, identifying actions to reduce risk			
d.	Recognises risks and hazards associated with nursing interventions and escalates these to Registered Nurse as appropriate			

#### NMBI National Competence Assessment Document – Year Two: Advanced Beginner Domain 6: Leadership Potential and Professional Scholarship Competences

Criteria related to effective leadership potential land self-awareness under the *close supervision* of a Preceptor/Associate Preceptor/Registered Nurse.

6.1 De	evelops leadership potential	*P (Yes=√ or No=X)	**I (Yes=√ or No= X)	Initials
a.	Utilises feedback, supervision and appraisal constructively to enhance self-awareness and proficiency			
b.	Acknowledges personal and professional responsibility for own actions			
6.2 D	evelops professional scholarship	*P (Yes=√ or No=X)	**I (Yes=√ or No= X)	Initials
a.	Identifies learning needs with a Preceptor/Associate Preceptor			
b.	Applies learning derived from supervision or preceptor feedback to enhance own practice setting			

#### **NMBI National Competence Assessment Document** Year Two Competence Assessment Interviews

#### **Practice Placement: Final Interview**

To be completed by the Nursing Student:	
Nursing student's review of progress during pra	ctice n

Nursing student's review of progress during practice placement (refer to original practice placement learning outcomes and nursing student reflection)

#### To be completed by the Preceptor/Associate Preceptor:

Preceptor/Associate Preceptor's review of nursing student's progress during practice placement (refer to original practice placement learning outcomes and nursing student reflection)

#### **Competence achieved (Please Circle as Appropriate)**

Yes	No*
Preceptor signature	
Nursing student signature	
Date	

\*If no, please indicate the domains which were not achieved. Contact the CPC in line with local HEI policies and procedures.

### Domains and Indicators that were not achieved by the Nursing Student in this Practice Placement

Domains and Indicators that were not achieved by the Nursing Student in this Practice Placement

Preceptor signature	Date:
Nursing student signature	Date:
	Date:

# NMHS20680 – PRACTICE PLACEMENT 2 (GENERAL NURSING) SHORT PRACTICE PLACEMENT

# CARE OF THE OLDER PERSON 2 WEEKS

BSc in General Nursing NCAD - CASC 2024.

#### NMBI National Competence Assessment Document Year Two: Signature Bank Preceptors/Associate Preceptors/Registered Nurses/Practitioners Registered with NMBI/Supervisors Signature Sheet

All Preceptors/Associate Preceptors/Practitioners Registered with NMBI /Supervisors signing nursing student documentation should insert their details below, as indicated.

Name of Preceptor/Associate Preceptor/Practitioner Registered with NMBI/ Supervisor (Print Name)	Signature	Initials	Practice Placement Area

Completing this grid is a requirement for any professional who is signing or making an entry in the National Competence Assessment Document.

## NMBI National Competence Assessment Document Practice Placement Details, Attendance and Reflection Record

Name of practice placement	
Number of weeks in this practice placement	
Type of practice placement	
Name of the health service provider	
Phone number of placement	
Name of CNM	
Name of Preceptor	
Name of Associate Preceptor	
Name of CPC	

#### \*\*NMBI require 4 hours of reflective practice per week

Week 1 - Atte	ndance Red	cord						
Date								
Hours of duty								
Nursing student	signature							
Preceptor signat	ure							
Week 1 - Refl	ection Reco	ord						
Date	Structured R	eflection	lection Theme Hou		Hours			
Date	Unstructured	ed Reflection Theme			Hours			
Reflection completed	Nursing stud	lent signature						

Week 2 - Attendance Record					
Date					
Hours of duty					
Nursing student signature					
Preceptor signature					

Week 2 - Ref	lection Record		
Date	Structured Reflection	Theme	Hours
Date	Unstructured Reflection	Theme	Hours
Reflection completed	Nursing student signature		

Week 3 - Att	endance Re	cord				
Date						
Hours of duty						
Nursing studen	t signature					
Preceptor signa	ature					
Week 3 - Ref	flection Reco	ord				-
Date	Structured R	eflection	Theme	!		Hours
Date	Unstructured Reflection Theme Hours		Hours			
Reflection completed	Nursing stud	ent signature			I	

#### NMBI National Competence Assessment Document – Year Two Practice Placement: Self-evaluation of Learning Needs and Expectations

This section is to be completed by the nursing student prior to practice placement, incorporating theory and clinical skills learning to date. The learning plan for practice placement is agreed with Preceptor/Associate Preceptor/Supervisor in accordance with the practice placement learning outcomes. See Appendix1 in Guidelines for the National Competence Assessment Document.

The previous applicable experiences that I bring with me to this practice placement are
The learning outcomes and opportunities that I hope to achieve during this practice
placement are
Any concerns that I have about this practice placement are
The relevant theoretical and practical learning that I bring to this practice placement are

#### NMBI National Competence Assessment Document – Year Two Competence Assessment Interviews Practice Placement: Preliminary Interview (Must be completed within the first 2 days)

Name of Preceptor		
Name of Associate Preceptor		
To be completed by the Nursing Student Learning needs identified by the nursing outcomes		learning
To be completed by the Preceptor/Ass Learning plan agreed with Preceptor/Ass		nent (in
accordance with the practice placement		
Orientation to practice placement and	Date:	
Practice placement learning outcomes Nursing student signature	Date:	
Preceptor signature	Date:	
Proposed date for mid interview		
Proposed date for the final interview		

If the nursing student requires additional learning supports, these must be introduced in a timely manner, as per local HEI policy and procedures.

#### NMBI National Competence Assessment Document – Year Two Competence Assessment Interviews (Reflection)

As part of the nursing student's competence assessment, the nursing student is required to complete ONE piece of reflective writing per practice placement regardless of the duration of the placement. The purpose of reflective writing is to demonstrate learning. The reflective writing is to provide one source of evidence relevant to the learning that has been achieved and must be linked to the practice placement learning outcomes in a particular domain. The nursing student should follow the template provided in the national competence assessment document.

\*The nursing student, Preceptor/ CPC/ Link Academic Staff/ Supervisor must ensure that *Children, Persons, Service Users or Staff are not identifiable in the reflective writing piece.* 

Reflective Practice: Nursing Student Reflection using Gibbs Model of Reflection (1988) Reflection must relate to situations encountered by the nursing student in this practice placement.

escription – What happened?
eelings – What were you thinking and feeling?

Evaluation - What was good	and bad about	the experience?
----------------------------	---------------	-----------------

Analysis – What sense can you make of the situation?

Conclusion - What else could you have done?

Action plan – If it arose again, what would y	vou do?
---	---------

Nursing student signature	Date:	
Preceptor/Associate Preceptor/ Practitioner registered with NMBI/ Supervisor signature	Date:	

#### NMBI National Competence Assessment Document – Year Two Competence Assessment Interviews Practice Placement: Progress Notes

### (Performing at Year 2 Level of Competence)

Preceptor/Associate Preceptor/Supervisor can use this space to write any progress notes they may have on nursing student's development of competencies			
Signature		Date	
Signature		Date	
Signature		Date	
		Date	
Signature		Date	

# Record of Student-Preceptor Meetings Additional Page

This additional page can be used to continue an intermediate meeting (learning plan) or to document any further meetings between the intermediate and final meeting.

#### NMBI National Competence Assessment Document – Year Two Six Domains of Competence

NMBI have determined that to practise safely and effectively as a Registered Nurse, a nursing student must demonstrate competence in the following Six Domains of Competence:

- 1. Professional Values and Conduct of the Nurse Competences
- 2. Nursing Practice and Clinical Decision-Making Competences
- 3. Knowledge and Cognitive Competences
- 4. Communication and Interpersonal Competences
- 5. Management and Team Competences
- 6. Leadership Potential and Professional Scholarship Competences

Competence is defined as the attainment of knowledge, intellectual capacities, practice skills, integrity and professional and ethical values required for safe, accountable and effective practice as a Registered Nurse. To assist in determining if a nursing student has met the required level of competence, NMBI has detailed performance criteria for each domain and relevant indicators which demonstrate if the performance criteria have been met.

Year 2: This level recognises that the undergraduate nursing student is an advanced beginner and has participation and/ or Identification in the provision of care in the practice environment. The undergraduate nursing student needs both the assistance and *close supervision* of the Registered Nurse/ Practitioner Registered with NMBI/ Supervisor while participating in the provision of person-centred nursing. *Close supervision is defined as the presence or close proximity to the undergraduate nursing student while providing delegated nursing care to children/service users/persons and supports family members*. Frequent prompting may be required to support the nursing student in the provision of person-centred nursing and in the identification of its underpinning evidence. The nursing student begins to identify learning needs through discussion with the Preceptor/Associate Preceptor/Supervisor.

# In Year 2, at the end of each practice placement, nursing students have to achieve all domains at participation and/or identification level in line with local HEI policy and procedures.

#### Advanced Beginner

The nursing student demonstrates acceptable performance based on previous experience gained in real clinical situations.

#### Participation

The nursing student becomes a participant rather than an observer with the support of the Preceptor/Supervisor where learning opportunities are identified in partnership.

#### Identification

The nursing student takes more responsibility for their own learning and participation and initiates appropriate action and evaluates the same.

#### NMBI National Competence Assessment Document – Year Two: Six Domains of Competence

#### (Where the Supervisor is not a Registered Nurse, a Registered Nurse must sign this assessment following a consultation with the Supervisor)

Year 2: Advanced Beginner	Achieved	Not Achieved	Registered Nurse Signature
Domain 1: Professional values and conduct of the nurse competence			
Knowledge and appreciation of the virtues of caring, compassion, integrity, honesty, respect and empathy as a basis for upholding the professional values of nursing and identity as a nurse.			
Domain 2: Nursing practice and clinical decision- making competence			
Knowledge and understanding of the principles of delivering safe and effective nursing care through the adoption of a systematic and problem-solving approach to developing and delivering a person-centred plan of care based on an explicit partnership with the person and their primary carer.			
Domain 3: Knowledge and cognitive competence			
Knowledge and understanding of the health continuum, life and behavioural sciences, and their underlying principles that underpin a competence knowledge base for nursing and healthcare practice.			
Domain 4: Communication and interpersonal competence			
Knowledge, appreciation and development of empathic communication skills and techniques for effective interpersonal relationships with people and other professionals in healthcare settings.			
Domain 5: Management and team competence			
Using management and team competencies in working for the person's wellbeing, recovery, independence and safety through the recognition of the collaborative partnership between the person, family and multidisciplinary healthcare team.			
Domain 6: Leadership potential and professional scholarship competence			
Developing professional scholarship through self-directed learning skills, critical questioning/reasoning skills and decision-making skills in nursing and the foundation for lifelong professional education, maintaining competence and career development.			

## NMBI National Competence Assessment Document Year Two Competence Assessment Interviews Practice Placement: Final Interview

## **To be completed by the nursing student:** Nursing student's review of progress during practice placement (refer to original practice placement learning outcomes and nursing student reflection)

### To be completed by the Preceptor/ Associate Preceptor/ Supervisor:

Preceptor/Associate Preceptor/Supervisor review of nursing student's progress during practice placement (refer to original practice placement learning outcomes and nursing student reflection)

## Competence achieved (Please Circle as Appropriate)

Yes	No**
Preceptor/Associate Preceptor/ Supervisor signature*	
Practitioner registered with NMBI signature	
Nursing student signature	
Date	

\*Where the Supervisor is not a Registered Nurse, a Registered Nurse must sign this assessment following a consultation with the Supervisor.

\*\*If no, please indicate the domains which were not achieved. Contact the CPC in line with local HEI policies and procedures.

Domains that were not achieved by the Nursing Student in this Practice Placement

Preceptor/Supervisor signature	Date:
Nursing student signature	Date:
CPC/ HEI signature	Date:

# NMHS20680 – PRACTICE PLACEMENT 2 (GENERAL NURSING) SHORT PRACTICE PLACEMENT

# CARE OF THE OLDER PERSON 2 WEEKS

#### NMBI National Competence Assessment Document Year Two: Signature Bank Preceptors/Associate Preceptors/Registered Nurses/Practitioners Registered with NMBI/Supervisors Signature Sheet

All Preceptors/Associate Preceptors/Practitioners Registered with NMBI /Supervisors signing nursing student documentation should insert their details below, as indicated.

Name of Preceptor/Associate Preceptor/Practitioner Registered with NMBI/ Supervisor (Print Name)	Signature	Practice Placement Area

Completing this grid is a requirement for any professional who is signing or making an entry in the National Competence Assessment Document.

## NMBI National Competence Assessment Document Year Two Practice Placement Details, Attendance and Reflection Record

Name of practice placement	
Number of weeks in this practice placement	
Type of practice placement	
Name of the health service provider	
Phone number of placement	
Name of CNM	
Name of Preceptor	
Name of Associate Preceptor	
Name of CPC	

#### \*\*NMBI require 4 hours of reflective practice per week

Week 1 - Atte	ndance Red	cord					
Date							
Hours of duty							
Nursing student	signature						
Preceptor signat	ure						
Week 1 - Refl	ection Reco	ord					
Date	Structured R	eflection	Theme			Hours	
Date	Unstructured Reflection		Theme		Hours		
Reflection completed	Nursing stud	lent signature					

Week 2 - Attendance Re	cord		
Date			
Hours of duty			
Nursing student signature			
Preceptor signature			

Week 2 - Ref	lection Record		
Date	Structured Reflection	Theme	Hours
Date	Unstructured Reflection	Theme	Hours
Reflection completed	Nursing student signature		

Week 3 - Att	endance Re	cord						
Date								
Hours of duty								
Nursing studen	t signature							
Preceptor signa	ature							
Week 3 - Ref	flection Reco	ord						-
Date	Structured R	eflection		Theme	!			Hours
Date	Unstructured	Unstructured Reflection		Theme			Hours	
Reflection completed	Nursing stud	ent signature					I	

## NMBI National Competence Assessment Document – Year Two **Practice Placement: Self-evaluation of Learning Needs and Expectations**

This section is to be completed by the nursing student prior to practice placement, incorporating theory and clinical skills learning to date. The learning plan for practice placement is agreed with Preceptor/Associate Preceptor/Supervisor in accordance with the practice placement learning outcomes. See Appendix1 in Guidelines for the National Competence Assessment Document.

The previous applicable experiences that I bring with me to this practice placement are
The learning outcomes and opportunities that I hope to achieve during this practice
placement are
Any concerns that I have about this practice placement are
The relevant theoretical and practical learning that I bring to this practice placement are

## NMBI National Competence Assessment Document – Year Two Competence Assessment Interviews Practice Placement: Preliminary Interview (Must be completed within the first 2 days)

Name of Preceptor			
Name of Associate Preceptor			
To be completed by the Nursing Studen Learning needs identified by the nursing outcomes		cement learning	
To be completed by the Preceptor/As	sociate Preceptor:		
Learning plan agreed with Preceptor/As accordance with the practice placement	sociate Preceptor for practice	placement (in	
Orientation to practice placement and Practice placement learning outcomes	C	Date:	
Nursing student signature	C	Date:	
Preceptor signature	C	Date:	
Proposed date for mid interview			

If the nursing student requires additional learning supports, these must be introduced in a timely manner, as per local HEI policy and procedures.

## NMBI National Competence Assessment Document – Year Two Competence Assessment Interviews (Reflection)

As part of the nursing student's competence assessment, the nursing student is required to complete ONE piece of reflective writing per practice placement regardless of the duration of the placement. The purpose of reflective writing is to demonstrate learning. The reflective writing is to provide one source of evidence relevant to the learning that has been achieved and must be linked to the practice placement learning outcomes in a particular domain. The nursing student should follow the template provided in the national competence assessment document.

\*The nursing student, Preceptor/ CPC/ Link Academic Staff/ Supervisor must ensure that *Children, Persons, Service Users or Staff are not identifiable in the reflective writing piece.* 

#### Reflective Practice: Nursing Student Reflection using Gibbs Model of Reflection (1988) Reflection must relate to situations encountered by the nursing student in this practice placement.

Description – What happened?
Feelings – What were you thinking and feeling?

Evaluation – What was good a	and bad about the experience?
------------------------------	-------------------------------

Analysis – What sense can you make of the situation?

Conclusion – What else could you have done?

Action pla	n – If it aros	se again, wh	at would you do?
------------	----------------	--------------	------------------

Nursing student signature	Date:	
Preceptor/Associate Preceptor/ Practitioner registered with NMBI/ Supervisor signature	Date:	

## NMBI National Competence Assessment Document – Year Two Competence Assessment Interviews Practice Placement: Progress Notes

## (Performing at Year 2 Level of Competence)

Preceptor/Associate Preceptor/Supervisor can use this space to write any progress notes they may have on nursing student's development of competencies				
Signature	Da	ate		
		I		
Signature	Da	ate		
Signature	Da	ate		
Signature	Da	ate		

## Record of Student-Preceptor Meetings Additional Page

This additional page can be used to continue an intermediate meeting (learning plan) or to document any further meetings between the intermediate and final meeting.

## NMBI National Competence Assessment Document – Year Two Six Domains of Competence

NMBI have determined that to practise safely and effectively as a Registered Nurse, a nursing student must demonstrate competence in the following Six Domains of Competence:

- 1. Professional Values and Conduct of the Nurse Competences
- 2. Nursing Practice and Clinical Decision-Making Competences
- 3. Knowledge and Cognitive Competences
- 4. Communication and Interpersonal Competences
- 5. Management and Team Competences
- 6. Leadership Potential and Professional Scholarship Competences

Competence is defined as the attainment of knowledge, intellectual capacities, practice skills, integrity and professional and ethical values required for safe, accountable and effective practice as a Registered Nurse. To assist in determining if a nursing student has met the required level of competence, NMBI has detailed performance criteria for each domain and relevant indicators which demonstrate if the performance criteria have been met.

Year 2: This level recognises that the undergraduate nursing student is an advanced beginner and has participation and/ or Identification in the provision of care in the practice environment. The undergraduate nursing student needs both the assistance and *close supervision* of the Registered Nurse/ Practitioner Registered with NMBI/ Supervisor while participating in the provision of person-centred nursing. *Close supervision is defined as the presence or close proximity to the undergraduate nursing student while providing delegated nursing care to children/service users/persons and supports family members*. Frequent prompting may be required to support the nursing student in the provision of person-centred nursing and in the identification of its underpinning evidence. The nursing student begins to identify learning needs through discussion with the Preceptor/Associate Preceptor/Supervisor.

## In Year 2, at the end of each practice placement, nursing students have to achieve all domains at participation and/or identification level in line with local HEI policy and procedures.

#### Advanced Beginner

The nursing student demonstrates acceptable performance based on previous experience gained in real clinical situations.

#### Participation

The nursing student becomes a participant rather than an observer with the support of the Preceptor/Supervisor where learning opportunities are identified in partnership.

#### Identification

The nursing student takes more responsibility for their own learning and participation and initiates appropriate action and evaluates the same.

#### NMBI National Competence Assessment Document – Year Two: Six Domains of Competence

#### (Where the Supervisor is not a Registered Nurse, a Registered Nurse must sign this assessment following a consultation with the Supervisor)

## NMBI National Competence Assessment Document Year Two Competence Assessment Interviews Practice Placement: Final Interview

## **To be completed by the nursing student:** Nursing student's review of progress during practice placement (refer to original practice placement learning outcomes and nursing student reflection)

### To be completed by the Preceptor/ Associate Preceptor/ Supervisor:

Preceptor/Associate Preceptor/Supervisor review of nursing student's progress during practice placement (refer to original practice placement learning outcomes and nursing student reflection)

## Competence achieved (Please Circle as Appropriate)

Yes	No**
Preceptor/Associate Preceptor/ Supervisor signature*	
Practitioner registered with NMBI signature	
Nursing student signature	
Date	

\*Where the Supervisor is not a Registered Nurse, a Registered Nurse must sign this assessment following a consultation with the Supervisor.

\*\*If no, please indicate the domains which were not achieved. Contact the CPC in line with local HEI policies and procedures.

## NMBI National Competence Assessment Document – Year Two Competence Assessment Interviews

Domains that were not achieved by the Nursing Student in this Practice Placement

Preceptor/Supervisor signature	Date:
Nursing student signature	Date:
CPC/ HEI signature	Date:

# NMHS20680 – PRACTICE PLACEMENT 2 (GENERAL NURSING) SHORT PRACTICE PLACEMENT

# CARE OF THE OLDER PERSON 2 WEEKS

#### NMBI National Competence Assessment Document Year Two: Signature Bank Preceptors/Associate Preceptors/Registered Nurses/Practitioners Registered with NMBI/Supervisors Signature Sheet

All Preceptors/Associate Preceptors/Practitioners Registered with NMBI /Supervisors signing nursing student documentation should insert their details below, as indicated.

Name of Preceptor/Associate Preceptor/Practitioner Registered with NMBI/ Supervisor (Print Name)	Signature	Practice Placement Area

Completing this grid is a requirement for any professional who is signing or making an entry in the National Competence Assessment Document.

## NMBI National Competence Assessment Document Practice Placement Details, Attendance and Reflection Record

Name of practice placement	
Number of weeks in this practice placement	
Type of practice placement	
Name of the health service provider	
Phone number of placement	
Name of CNM	
Name of Preceptor	
Name of Associate Preceptor	
Name of CPC	

## \*\*NMBI require 4 hours of reflective practice per week

Week 1 - Atte	ndance Red	cord							
Date									
Hours of duty									
Nursing student	signature								
Preceptor signature									
Week 1 - Refl	Week 1 - Reflection Record								
Date	Structured R	eflection		Theme				Hours	
Date	Unstructured	Instructured Reflection		Theme				Hours	
Reflection completed	Nursing stud	lent signature							

Week 2 - Attendance Record							
Date							
Hours of duty							
Nursing student signature							
Preceptor signature							

Week 2 - Reflection Record						
Date	Structured Reflection	Theme	Hours			
Date	Unstructured Reflection	Theme	Hours			
Reflection     Nursing student signature       completed						

Week 3 - Attendance Record								
Date								
Hours of duty								
Nursing studen	t signature							
Preceptor signature								
Week 3 - Reflection Record								
Date	Structured R	eflection		Theme	!			Hours
Date	Unstructured Reflection			Theme	!			Hours
Reflection completed	Nursing stud	ent signature					I	

## NMBI National Competence Assessment Document – Year Two Practice Placement: Self-evaluation of Learning Needs and Expectations

This section is to be completed by the nursing student prior to practice placement, incorporating theory and clinical skills learning to date. The learning plan for practice placement is agreed with Preceptor/Associate Preceptor/Supervisor in accordance with the practice placement learning outcomes. See Appendix1 in Guidelines for the National Competence Assessment Document.

## NMBI National Competence Assessment Document – Year Two Competence Assessment Interviews Practice Placement: Preliminary Interview (Must be completed within the first 2 days)

Name of Preceptor		
Name of Associate Preceptor		
To be completed by the Nursing Student Learning needs identified by the nursing outcomes		learning
To be completed by the Preceptor/As		aant (in
Learning plan agreed with Preceptor/As accordance with the practice placement		nent (in
<b>i</b>		
Orientation to practice placement and Practice placement learning outcomes	Date:	
Orientation to practice placement and Practice placement learning outcomes Nursing student signature	Date: Date:	
Practice placement learning outcomes		
Practice placement learning outcomes Nursing student signature	Date:	

If the nursing student requires additional learning supports, these must be introduced in a timely manner, as per local HEI policy and procedures.

## NMBI National Competence Assessment Document – Year Two Competence Assessment Interviews (Reflection)

As part of the nursing student's competence assessment, the nursing student is required to complete ONE piece of reflective writing per practice placement regardless of the duration of the placement. The purpose of reflective writing is to demonstrate learning. The reflective writing is to provide one source of evidence relevant to the learning that has been achieved and must be linked to the practice placement learning outcomes in a particular domain. The nursing student should follow the template provided in the national competence assessment document.

\*The nursing student, Preceptor/ CPC/ Link Academic Staff/ Supervisor must ensure that *Children, Persons, Service Users or Staff are not identifiable in the reflective writing piece.* 

#### Reflective Practice: Nursing Student Reflection using Gibbs Model of Reflection (1988) Reflection must relate to situations encountered by the nursing student in this practice placement.

Description – What happened?
Feelings – What were you thinking and feeling?

Evaluation – What was good a	and bad about the experience?
------------------------------	-------------------------------

Analysis – What sense can you make of the situation?

Conclusion - What else could you have done?

Action pla	n – If it aros	se again, wh	at would you do?
------------	----------------	--------------	------------------

Nursing student signature	Date:	
Preceptor/Associate Preceptor/ Practitioner registered with NMBI/ Supervisor signature	Date:	

## NMBI National Competence Assessment Document – Year Two Competence Assessment Interviews Practice Placement: Progress Notes

## (Performing at Year 2 Level of Competence)

Preceptor/Associate Preceptor/Supervisor can use this space to write any progress notes they may have on nursing student's development of competencies			
Signature	Da	ate	
		I	
Signature	Da	ate	
Signature	Da	ate	
Signature	Da	ate	

## Record of Student-Preceptor Meetings Additional Page

This additional page can be used to continue an intermediate meeting (learning plan) or to document any further meetings between the intermediate and final meeting.

## NMBI National Competence Assessment Document – Year Two Six Domains of Competence

NMBI have determined that to practise safely and effectively as a Registered Nurse, a nursing student must demonstrate competence in the following Six Domains of Competence:

- 1. Professional Values and Conduct of the Nurse Competences
- 2. Nursing Practice and Clinical Decision-Making Competences
- 3. Knowledge and Cognitive Competences
- 4. Communication and Interpersonal Competences
- 5. Management and Team Competences
- 6. Leadership Potential and Professional Scholarship Competences

Competence is defined as the attainment of knowledge, intellectual capacities, practice skills, integrity and professional and ethical values required for safe, accountable and effective practice as a Registered Nurse. To assist in determining if a nursing student has met the required level of competence, NMBI has detailed performance criteria for each domain and relevant indicators which demonstrate if the performance criteria have been met.

Year 2: This level recognises that the undergraduate nursing student is an advanced beginner and has participation and/ or Identification in the provision of care in the practice environment. The undergraduate nursing student needs both the assistance and *close supervision* of the Registered Nurse/ Practitioner Registered with NMBI/ Supervisor while participating in the provision of person-centred nursing. *Close supervision is defined as the presence or close proximity to the undergraduate nursing student while providing delegated nursing care to children/service users/persons and supports family members*. Frequent prompting may be required to support the nursing student in the provision of person-centred nursing and in the identification of its underpinning evidence. The nursing student begins to identify learning needs through discussion with the Preceptor/Associate Preceptor/Supervisor.

## In Year 2, at the end of each practice placement, nursing students have to achieve all domains at participation and/or identification level in line with local HEI policy and procedures.

#### Advanced Beginner

The nursing student demonstrates acceptable performance based on previous experience gained in real clinical situations.

#### Participation

The nursing student becomes a participant rather than an observer with the support of the Preceptor/Supervisor where learning opportunities are identified in partnership.

#### Identification

The nursing student takes more responsibility for their own learning and participation and initiates appropriate action and evaluates the same.

### NMBI National Competence Assessment Document – Year Two: Six Domains of Competence

### (Where the Supervisor is not a Registered Nurse, a Registered Nurse must sign this assessment following a consultation with the Supervisor)

/ear 2: Advanced Beginner	Achieved	Not Achieved	Registered Nurse Signature
Domain 1: Professional values and conduct of the nurse competence			
Knowledge and appreciation of the virtues of caring, compassion, integrity, honesty, respect and empathy as a basis for upholding the professional values of nursing and identity as a nurse.			
Domain 2: Nursing practice and clinical decision- making competence			
Knowledge and understanding of the principles of delivering safe and effective nursing care through the adoption of a systematic and problem-solving approach to developing and delivering a person-centred blan of care based on an explicit partnership with the person and their primary carer.			
Domain 3: Knowledge and cognitive competence			
Knowledge and understanding of the health continuum, life and behavioural sciences, and their underlying principles that underpin a competence knowledge base for nursing and healthcare practice.	5		
Domain 4: Communication and interpersonal competence			
Knowledge, appreciation and development of empathic communication skills and techniques for effective nterpersonal relationships with people and other professionals in healthcare settings.			
Domain 5: Management and team competence			
Jsing management and team competencies in working for the person's wellbeing, recovery, ndependence and safety through the recognition of the collaborative partnership between the person, family and multidisciplinary healthcare team.			
Domain 6: Leadership potential and professional scholarship competence			
Developing professional scholarship through self-directed learning skills, critical			
questioning/reasoning skills and decision-making skills in nursing and the foundation for lifelong professional education, maintaining competence and career development.			

## NMBI National Competence Assessment Document Year Two Competence Assessment Interviews Practice Placement: Final Interview

## **To be completed by the nursing student:** Nursing student's review of progress during practice placement (refer to original practice placement learning outcomes and nursing student reflection)

### To be completed by the Preceptor/ Associate Preceptor/ Supervisor:

Preceptor/Associate Preceptor/Supervisor review of nursing student's progress during practice placement (refer to original practice placement learning outcomes and nursing student reflection)

## Competence achieved (Please Circle as Appropriate)

Yes	No**
Preceptor/Associate Preceptor/ Supervisor signature*	
Practitioner registered with NMBI signature	
Nursing student signature	
Date	

\*Where the Supervisor is not a Registered Nurse, a Registered Nurse must sign this assessment following a consultation with the Supervisor.

\*\*If no, please indicate the domains which were not achieved. Contact the CPC in line with local HEI policies and procedures.

## NMBI National Competence Assessment Document – Year Two Competence Assessment Interviews

Domains that were not achieved by the Nursing Student in this Practice Placement

Preceptor/Supervisor signature	Date:
Nursing student signature	Date:
CPC/ HEI signature	Date:

## NMHS20680 – PRACTICE PLACEMENT 2 (GENERAL NURSING)

## SHORT PRACTICE PLACEMENT

# PUBLIC HEALTH NURSE 2 WEEKS

## NMBI National Competence Assessment Document Year Two: Signature Bank Preceptors/Associate Preceptors/ Registered Nurses/Practitioners Registered with NMBI/Supervisors Signature Sheet

All Preceptors/Associate Preceptors/Practitioners Registered with NMBI /Supervisors signing nursing student documentation should insert their details below, as indicated.

Name of Preceptor/Associate Preceptor/Practitioner Registered with NMBI/ Supervisor (Print Name)	Signature	Initials	Practice Placement Area

Completing this grid is a requirement for any professional who is signing or making an entry in the National Competence Assessment Document.

## NMBI National Competence Assessment Document Year Two Practice Placement Details, Attendance and Reflection Record

Name of practice placement	
Number of weeks in this practice placement	
Type of practice placement	
Name of the health service provider	
Phone number of placement	
Name of CNM	
Name of Preceptor	
Name of Associate Preceptor	
Name of CPC	

#### \*\*NMBI require 4 hours of reflective practice per week

Week 1 - Attendance Record									
Date									
Hours of duty									
Nursing student signature									
Preceptor signature									
Week 1 - Reflection Record									
Date	Structured Reflection			Theme				Hours	
Date	Unstructured Reflection			Theme				Hours	
Reflection completed	Nursing stud	lent signature							

Week 2 - Attendance Record						
Date						
Hours of duty						
Nursing student signature						
Preceptor signature						

Week 2 - Reflection Record							
Date	Structured Reflection	Theme	Hours				
Date	Unstructured Reflection	Theme	Hours				
Reflection completed	Nursing student signature						

Week 3 - At	tendance Re	cord					
Date							
Hours of duty							
Nursing student signature							
Preceptor signature							
Week 3 - Re	eflection Reco	ord					
Date	Structured R	Structured Reflection		Theme			Hours
Date	Unstructured	Unstructured Reflection		Theme			Hours
Reflection completed	Nursing stud	Nursing student signature					

### NMBI National Competence Assessment Document – Year Two Practice Placement: Self-evaluation of Learning Needs and Expectations

This section is to be completed by the nursing student prior to practice placement, incorporating theory and clinical skills learning to date. The learning plan for practice placement is agreed with Preceptor/Associate Preceptor/Supervisor in accordance with the practice placement learning outcomes. See Appendix1 in Guidelines for the National Competence Assessment Document.

The previous applicable experiences that I bring with me to this practice placement are ...

The learning outcomes and opportunities that I hope to achieve during this practice placement are ...

Any concerns that I have about this practice placement are ...

The relevant theoretical and practical learning that I bring to this practice placement are ...

NMBI National Competence Assessment Document -
Year Two
Competence Assessment Interviews Practice
Placement: Preliminary Interview

### (Must be completed within the first 2 days)

Name of Preceptor/Associate Preceptor/ Supervisor

### To be completed by the Nursing Student:

Learning needs identified by the nursing student (refer to practice placement learning outcomes)

### To be completed by the Preceptor/Associate Preceptor/ Supervisor:

Learning plan agreed with Preceptor/Associate Preceptor/Supervisor for practice placement (in accordance with the practice placement learning outcomes)

Orientation to placement and Practice placement learning outcomes	Date:
Nursing student signature	Date:
Preceptor/Associate Preceptor/ Supervisor signature	Date:
Proposed date for final interview	

If the nursing student requires additional learning supports, these must be introduced in a timely manner, as per local HEI policy and procedures.

# NMBI National Competence Assessment Document – Year Two Competence Assessment Interviews (Reflection)

As part of the nursing student's competence assessment, the nursing student is required to complete ONE piece of reflective writing per practice placement regardless of the duration of the placement. The purpose of reflective writing is to demonstrate learning. The reflective writing is to provide one source of evidence relevant to the learning that has been achieved and must be linked to the practice placement learning outcomes in a particular domain. The nursing student should follow the template provided in the national competence assessment document.

\*The nursing student, Preceptor/ CPC/ Link Academic Staff/ Supervisor must ensure that **Children**, **Persons, Service Users or Staff are not identifiable in the reflective writing piece.** 

### Reflective Practice: Nursing Student Reflection using Gibbs Model of Reflection (1988) Reflection must relate to situations encountered by the nursing student in this practice placement.

Description – What happened?
Feelings – What were you thinking and feeling?

Evaluation - What was good and	d bad about the experience?
--------------------------------	-----------------------------

Analysis – What sense can you make of the situation?

Conclusion – What else could you have done?

Nursing student signature	Date:
Preceptor/Associate Preceptor/	
Practitioner registered with NMBI/	Date:
Supervisor signature	

# NMBI National Competence Assessment Document – Year Two Competence Assessment Interviews Practice Placement: Progress notes (Performing at Year 2 Level of Competence)

Preceptor/Associate Preceptor/Supervisor can use this space to write any progress notes they may have on nursing student's development of competencies				
Signature		Date		
Signature		Date		
		2 410		
Signature		Date		
Signature		Date		

# NMBI National Competence Assessment Document – Year Two Six Domains of Competence

NMBI have determined that to practise safely and effectively as a Registered Nurse, a nursing student must demonstrate competence in the following Six Domains of Competence:

- 1. Professional Values and Conduct of the Nurse Competences
- 2. Nursing Practice and Clinical Decision-Making Competences
- 3. Knowledge and Cognitive Competences
- 4. Communication and Interpersonal Competences
- 5. Management and Team Competences
- 6. Leadership Potential and Professional Scholarship Competences

Competence is defined as the attainment of knowledge, intellectual capacities, practice skills, integrity and professional and ethical values required for safe, accountable and effective practice as a Registered Nurse. To assist in determining if a nursing student has met the required level of competence, NMBI has detailed performance criteria for each domain and relevant indicators which demonstrate if the performance criteria have been met.

Year 2: This level recognises that the undergraduate nursing student is an advanced beginner and has participation and/ or Identification in the provision of care in the practice environment. The undergraduate nursing student needs both the assistance and *close supervision* of the Registered Nurse/ Practitioner Registered with NMBI/ Supervisor while participating in the provision of person-centred nursing. *Close supervision is defined as the presence or close proximity to the undergraduate nursing student while providing delegated nursing care to children/service users/persons and supports family members*. Frequent prompting may be required to support the nursing student in the provision of person-centred nursing and in the identification of its underpinning evidence. The nursing student begins to identify learning needs through discussion with the Preceptor/Associate Preceptor/Supervisor.

# In Year 2, at the end of each practice placement, nursing students have to achieve all domains at participation and/or identification level in line with local HEI policy and procedures.

### Advanced Beginner

The nursing student demonstrates acceptable performance based on previous experience gained in real clinical situations.

#### Participation

The nursing student becomes a participant rather than an observer with the support of the Preceptor/Supervisor where learning opportunities are identified in partnership.

# Identification

The nursing student takes more responsibility for their own learning and participation and initiates appropriate action and evaluates the same.

# NMBI National Competence Assessment Document – Year Two: Six Domains of Competence

Year 2: Advanced Beginner	Achieved	Not Achieved	Registered Nurse Signature
Domain 1: Professional values and conduct of the nurse competence			
Knowledge and appreciation of the virtues of caring, compassion, integrity, honesty, respect and empathy as a			
basis for upholding the professional values of nursing and identity as a nurse.			
Domain 2: Nursing practice and clinical- decision making competence			
Knowledge and understanding of the principles of delivering safe and effective nursing care through the			
adoption of a systematic and problem-solving approach to developing and delivering a person-centred plan of care based on an explicit partnership with the person and their primary carer.			
Domain 3: Knowledge and cognitive competence			
Knowledge and understanding of the health continuum, life and behavioural sciences, and their underlying			
principles that underpin a competence knowledge base for nursing and healthcare practice.			
Domain 4: Communication and interpersonal competence			
Knowledge, appreciation and development of empathic communication skills and techniques for effective			
interpersonal relationships with people and other professionals in healthcare settings.			
Domain 5: Management and team competence			
Using management and team competencies in working for the person's wellbeing, recovery, independence			
and safety through the recognition of the collaborative partnership between the person, family and			
multidisciplinary healthcare team.			
Domain 6: Leadership potential and professional scholarship competence			
Developing professional scholarship through self-directed learning skills, critical questioning/reasoning skills			
and decision-making skills in nursing and the foundation for lifelong professional education, maintaining			
competence and career development.			

### (Where the Supervisor is not a Registered Nurse, a Registered Nurse must sign this assessment following a consultation with the Supervisor)

### NMBI National Competence Assessment Document Year Two Competence Assessment Interviews Practice Placement: Final Interview

# To be completed by the nursing student: Nursing student's review of progress during practice placement (refer to original practice placement learning outcomes and nursing student reflection) To be completed by the Preceptor/ Associate Preceptor/ Supervisor: Preceptor/Associate Preceptor/Supervisor review of nursing student's progress during practice placement (refer to original practice placement learning outcomes and nursing student reflection) Competence achieved (Please Circle as Appropriate) No\*\* Yes Preceptor/Associate Preceptor/ Supervisor signature\* Practitioner registered with NMBI signature Nursing student signature Date

\*Where the Supervisor is not a Registered Nurse, a Registered Nurse must sign this assessment following a consultation with the Supervisor.

\*\*If no, please indicate the domains which were not achieved. Contact the CPC in line with local HEI policies and procedures.

# NMBI National Competence Assessment Document – Year Two Competence Assessment Interviews Domains that were not achieved by the Nursing Student in this Practice Placement

Preceptor/Supervisor signature	Date:
Nursing student signature	Date:
CPC/ HEI signature	Date:

# NMHS20680 – PRACTICE PLACEMENT 2 (GENERAL NURSING)

# SHORT PRACTICE PLACEMENT

# COMMUNITY 2 WEEKS

# NMBI National Competence Assessment Document Year Two: Signature Bank Preceptors/Associate Preceptors/ Registered Nurses/Practitioners Registered with NMBI/Supervisors Signature Sheet

All Preceptors/Associate Preceptors/Practitioners Registered with NMBI /Supervisors signing nursing student documentation should insert their details below, as indicated.

Name of Preceptor/Associate Preceptor/Practitioner Registered with NMBI/ Supervisor (Print Name)	Signature	Practice Placement Area

Completing this grid is a requirement for any professional who is signing or making an entry in the National Competence Assessment Document.

# NMBI National Competence Assessment Document Year Two Practice Placement Details, Attendance and Reflection Record

Name of practice placement	
Number of weeks in this practice placement	
Type of practice placement	
Name of the health service provider	
Phone number of placement	
Name of CNM	
Name of Preceptor	
Name of Associate Preceptor	
Name of CPC	

### \*\*NMBI require 4 hours of reflective practice per week

Week 1 - Atter	ndance Red	cord							
Date									
Hours of duty									
Nursing student	ing student signature								
Preceptor signat	ure								
Week 1 - Reflection Record									
Date	Structured Reflection			Theme Hours			Hours		
Date	Unstructured	nstructured Reflection		Theme Hours			Hours		
Reflection completed	Nursing stuc	lent signature		·			1		

Week 2 - Attendance Record					
Date					
Hours of duty					
Nursing student signature					
Preceptor signature					

Week 2 - Reflection Record				
Date	Structured Reflection	Theme	Hours	
Date	Unstructured Reflection	Theme	Hours	
Reflection completed	Nursing student signature	·		

Week 3 - Attendance Record							
Date							
Hours of duty							
Nursing student	lursing student signature						
Preceptor signature							
Week 3 - Reflection Record							
Date	Structured Reflection			Theme		Hours	
Date	Unstructured Reflection			Theme		Hours	
Reflection completed	Nursing student signature						

# NMBI National Competence Assessment Document Year Two

### **Self-Evaluation**

# Practice Placement: Self-evaluation of Learning Needs and Expectations

This section is to be completed by the nursing student prior to practice placement, incorporating theory and clinical skills learning to date. The learning plan for practice placement is agreed with Preceptor/Associate Preceptor/Supervisor in accordance with the practice placement learning outcomes. See Appendix 1 in Guidelines for the National Competence Assessment Document.

The previous applicable experiences that I bring with me to this practice placement are
The learning outcomes and opportunities that I hope to achieve during this practice placement are
Any concerns that I have about this practice placement are
The relevant theoretical and practical learning that I bring to this practice placement are

# NMBI National Competence Assessment Document – Year Two Competence Assessment Interviews Practice Practice Placement: Preliminary interview (Must be completed within the first 2 days)

Name of Preceptor/Associate Preceptor/Supervisor		
To be completed by the Nursing St Learning needs identified by the nursi outcomes)		ement learning
<b>To be completed by the Preceptor//</b> Learning plan agreed with Preceptor//		
(in accordance with the practice place		
Orientation to placement and Practice placement learning outcomes	C	Date:
Nursing student signature	C	Date:
Preceptor/Associate Preceptor/ Supervisor signature Proposed date for final interview		Date:
r roposed date for final interview		

If the nursing student requires additional learning supports, these must be introduced in a timely manner, as per local HEI policy and procedures.

### NMBI National Competence Assessment Document – Year Two

### **Competence Assessment Interviews (Reflection)**

As part of the nursing student's competence assessment, the nursing student is required to complete ONE piece of reflective writing per practice placement regardless of the duration of the placement. The purpose of reflective writing is to demonstrate learning. The reflective writing is to provide one source of evidence relevant to the learning that has been achieved and must be linked to the practice placement learning outcomes in a particular domain. The nursing student should follow the template provided in the national competence assessment document.

\*The nursing student, Preceptor/ CPC/ Link Academic Staff/ Supervisor must ensure that **Children**, **Persons, Service Users or Staff are not identifiable in the reflective writing piece.** 

### Reflective Practice: Nursing Student Reflection Using Gibbs Model of Reflection (1988) Reflection must relate to situations encountered by the nursing student in this practice placement.

Description – What happened?
Feelings – What were you thinking and feeling?

Evaluation - What was good and ba	ad about the experience?
-----------------------------------	--------------------------

Analysis – What sense can you make of the situation?

Conclusion – What else could you have done?

Action plan – If it arose again, what would you do?
---

Nursing student signature	Date:	
Preceptor/Associate Preceptor/ Practitioner registered with NMBI/ Supervisor signature	Date:	

# NMBI National Competence Assessment Document – Year Two Competence Assessment Interviews

# Practice Placement: Progress Notes

# (Performing at Year 2 Level of Competence)

Preceptor/Associate Preceptor/Supervisor can use this space to write any progress notes they may have on nursing student's development of competencies			
Signature	D	ate	
Signature	Da	ate	
Cignoturo			
Signature		ate	
Signature	Da	ate	

### Six Domains of Competence

NMBI have determined that to practice safely and effectively as a Registered Nurse, a nursing student must demonstrate competence in the following Six Domains of Competence:

- 1. Professional Values and Conduct of the Nurse Competences
- 2. Nursing Practice and Clinical Decision-Making Competences
- 3. Knowledge and Cognitive Competences
- 4. Communication and Interpersonal Competences
- 5. Management and Team Competences
- 6. Leadership Potential and Professional Scholarship Competences

Competence is defined as the attainment of knowledge, intellectual capacities, practice skills, integrity and professional and ethical values required for safe, accountable and effective practice as a Registered Nurse. To assist in determining if a nursing student has met the required level of competence, NMBI has detailed performance criteria for each domain and relevant indicators which demonstrate if the performance criteria have been met.

Year 2: This level recognises that the undergraduate nursing student is an advanced beginner and has participation and/ or Identification in the provision of care in the practice environment. The undergraduate nursing student needs both the assistance and *close supervision* of the Registered Nurse/ Practitioner Registered with NMBI/ Supervisor while participating in the provision of person-centred nursing. *Close supervision is defined as the presence or close proximity to the undergraduate nursing student while providing delegated nursing care to children/service users/persons and supports family members*. Frequent prompting may be required to support the nursing student in the provision of person-centred nursing and in the identification of its underpinning evidence. The nursing student begins to identify learning needs through discussion with the Preceptor/Associate Preceptor/Supervisor.

# In Year 2, at the end of each practice placement, nursing students have to achieve all domains at participation and/or identification level in line with local HEI policy and procedures.

### Advanced Beginner

The nursing student demonstrates acceptable performance based on previous experience gained in real clinical situations.

### Participation

The nursing student becomes a participant rather than an observer with the support of the Preceptor/Supervisor where learning opportunities are identified in partnership.

#### Identification

The nursing student takes more responsibility for their own learning and participation and initiates appropriate action and evaluates the same.

# NMBI National Competence Assessment Document – Year Two Six Domains of Competence

### (Where the Supervisor is not a Registered Nurse, a Registered Nurse must sign this assessment following a consultation with the Supervisor

Year 2: Advanced Beginner	Achieved	Not Achieved	Registered Nurse Signature
Domain 1: Professional values and conduct of the nurse competence			
Knowledge and appreciation of the virtues of caring, compassion, integrity, honesty, respect and empathy as a basis for upholding the professional values of nursing and identity as a nurse.			
Domain 2: Nursing practice and clinical decision making competence Knowledge and understanding of the principles of delivering safe and effective nursing care through the adoption of a systematic and problem-solving approach to developing and delivering a person-centred plan of care based on an explicit partnership with the person and their primary carer.			
Domain 3: Knowledge and cognitive competence			
Knowledge and understanding of the health continuum, life and behavioural sciences, and their underlying principles that underpin a competence knowledge base for nursing and healthcare practice.			
Domain 4: Communication and interpersonal competence			
Knowledge, appreciation and development of empathic communication skills and techniques for effective interpersonal relationships with people and other professionals in healthcare settings.			
Domain 5: Management and team competence			
Using management and team competencies in working for the person's wellbeing, recovery, independence and safety through the recognition of the collaborative partnership between the person, family and multidisciplinary healthcare team.			
Domain 6: Leadership potential and professional scholarship competence			
Developing professional scholarship through self-directed learning skills, critical questioning/reasoning skills decision-making skills in nursing and the foundation for lifelong professional education, maintaining competen and career development.			

### NMBI National Competence Assessment Document Year Two Competence Assessment Interviews

**Practice Placement: Final Interview** 

#### To be completed by the nursing student:

Nursing student's review of progress during practice placement (refer to original practice placement learning outcomes and nursing student reflection)

### To be completed by the Preceptor/ Associate Preceptor/ Supervisor:

Preceptor/Associate Preceptor/Supervisor review of nursing student's progress during practice placement (refer to original practice placement learning outcomes and nursing student reflection)

# **Competence** achieved (Please Circle as Appropriate)

Yes	No**
Preceptor/Associate Preceptor/ Supervisor signature*	
Practitioner registered with NMBI signature	
Jursing student signature	
Date	

\*Where the Supervisor is not a Registered Nurse, a Registered Nurse must sign this assessment following a consultation with the Supervisor.

\*\*If no, please indicate the domains which were not achieved. Contact the CPC in line with local HEI policies and procedures.

# NMBI National Competence Assessment Document – Year Two Competence Assessment Interviews Domains that were not achieved by the Nursing Student in this Practice Placement

Preceptor/Supervisor signature	Date:	
Nursing student signature	Date:	
CPC/ HEI signature	Date:	

# NMHS20680 – PRACTICE PLACEMENT 2 (GENERAL NURSING)

# SHORT PRACTICE PLACEMENT

# EMERGENCY DEPARTMENT 2 WEEKS

# NMBI National Competence Assessment Document Year Two: Signature Bank Preceptors/Associate Preceptors/ Registered Nurses/Practitioners Registered with NMBI/Supervisors Signature Sheet

All Preceptors/Associate Preceptors/Practitioners Registered with NMBI /Supervisors signing nursing student documentation should insert their details below, as indicated.

Name of Preceptor/Associate Preceptor/Practitioner Registered with NMBI/ Supervisor (Print Name)	Signature	Practice Placement Area

Completing this grid is a requirement for any professional who is signing or making an entry in the National Competence Assessment Document.

# NMBI National Competence Assessment Document – Practice Placement Details, Attendance and Reflection Record

Name of practice placement	
Number of weeks in this practice placement	
Type of practice placement	
Name of the health service provider	
Phone number of placement	
Name of CNM	
Name of Preceptor	
Name of Associate Preceptor	
Name of CPC	

### \*\*NMBI require 4 hours of reflective practice per week

Week 1 - Attendance Record								
Date								
Hours of duty								
Nursing student	signature							
Preceptor signature								
Week 1 - Reflection Record								
Date	Structured R	eflection		Theme	!		F	lours
Date	Unstructured	Reflection		Theme	!		F	lours
Reflection completed	Nursing stud	lent signature						

Week 2 - Attendance Rec	ord		
Date			
Hours of duty			
Nursing student signature			
Preceptor signature			

Week 2 - Ref	flection Record		
Date	Structured Reflection	Theme	Hours
Date	Unstructured Reflection	Theme	Hours
Reflection completed	Nursing student signature		

Week 3 - At	tendance Re	cord					
Date							
Hours of duty							
Nursing stude	nt signature						
Preceptor signature							
Week 3 - Reflection Record							
Date	Structured R	eflection		Theme			Hours
Date	Unstructured	Reflection		Theme			Hours
Reflection completed	Nursing stud	ent signature					

# NMBI National Competence Assessment Document Year Two Practice Placement: Self-evaluation of Learning Needs and Expectations

This section is to be completed by the nursing student prior to practice placement, incorporating theory and clinical skills learning to date. The learning plan for practice placement is agreed with Preceptor/Associate Preceptor/Supervisor in accordance with the practice placement learning outcomes. See Appendix1 in Guidelines for the National Competence Assessment Document.

The previous applicable experiences that I bring with me to this practice placement are .	The	previous	applicable	experiences	that I bring	with me to th	is practice	placement are .
---	-----	----------	------------	-------------	--------------	---------------	-------------	-----------------

The learning outcomes and opportunities that I hope to achieve during this practice placement are ...

Any concerns that I have about this practice placement are ...

The relevant theoretical and practical learning that I bring to this practice placement are ...

# NMBI National Competence Assessment Document Year Two Practice Placement: Preliminary Interview (Must be completed within the first 2 days)

# Name of Preceptor/Associate Preceptor/Supervisor To be completed by the Nursing Student: Learning needs identified by the nursing student (refer to practice placement learning outcomes) To be completed by the Preceptor/Associate Preceptor/ Supervisor: Learning plan agreed with Preceptor/Associate Preceptor/Supervisor for practice placement (in accordance with the practice placement learning outcomes) Orientation to placement and Date: Practice placement learning outcomes Nursing student signature Date: Preceptor/Associate Preceptor/ Date: Supervisor signature Proposed date for final interview

If the nursing student requires additional learning supports, these must be introduced in a timely manner, as per local HEI policy and procedures.

# NMBI National Competence Assessment Document Year Two Competence Assessment Interviews (Reflection)

As part of the nursing student's competence assessment, the nursing student is required to complete ONE piece of reflective writing per practice placement regardless of the duration of the placement. The purpose of reflective writing is to demonstrate learning. The reflective writing is to provide one source of evidence relevant to the learning that has been achieved and must be linked to the practice placement learning outcomes in a particular domain. The nursing student should follow the template provided in the national competence assessment document.

\*The nursing student, Preceptor/ CPC/ Link Academic Staff/ Supervisor must ensure that *Children, Persons, Service Users or Staff are not identifiable in the reflective writing piece.* 

Reflective Practice: Nursing Student Reflection using Gibbs Model of Reflection (1988) Reflection must relate to situations encountered by the nursing student in this practice placement.

Description – What happened?
Feelings – What were you thinking and feeling?

Evaluation - What was good and bad abo	out the experience?
--	---------------------

Analysis – What sense can you make of the situation?

Conclusion - What else could you have done?

Action plan – If it arose again, what would	vou do?
---	---------

Nursing student signature	Date:	
Preceptor/Associate Preceptor/ Practitioner registered with NMBI/ Supervisor signature	Date:	

# NMBI National Competence Assessment Document – Year Two Competence Assessment Interviews Practice Placement: Progress Notes (Performing at Year 2 Level of Competence)

Preceptor/Associate Preceptor/Supervisor can use this space to write any progress notes they may have on nursing student's development of competencies			
Signature		Date	
Signature		Date	
Signature		Date	
Signature		Date	

# NMBI National Competence Assessment Document – Year Two Six Domains of Competence

NMBI have determined that to practise safely and effectively as a Registered Nurse, a nursing student must demonstrate competence in the following Six Domains of Competence:

- 1. Professional Values and Conduct of the Nurse Competences
- 2. Nursing Practice and Clinical Decision-Making Competences
- 3. Knowledge and Cognitive Competences
- 4. Communication and Interpersonal Competences
- 5. Management and Team Competences
- 6. Leadership Potential and Professional Scholarship Competences

Competence is defined as the attainment of knowledge, intellectual capacities, practice skills, integrity and professional and ethical values required for safe, accountable and effective practice as a Registered Nurse. To assist in determining if a nursing student has met the required level of competence, NMBI has detailed performance criteria for each domain and relevant indicators which demonstrate if the performance criteria have been met.

Year 2: This level recognises that the undergraduate nursing student is an advanced beginner and has participation and/ or Identification in the provision of care in the practice environment. The undergraduate nursing student needs both the assistance and *close supervision* of the Registered Nurse/ Practitioner Registered with NMBI/ Supervisor while participating in the provision of person-centred nursing. *Close supervision is defined as the presence or close proximity to the undergraduate nursing student while providing delegated nursing care to children/service users/persons and supports family members*. Frequent prompting may be required to support the nursing student in the provision of person-centred nursing and in the identification of its underpinning evidence. The nursing student begins to identify learning needs through discussion with the Preceptor/Associate Preceptor/Supervisor.

# In Year 2, at the end of each practice placement, nursing students have to achieve all domains at participation and/or identification level in line with local HEI policy and procedures.

### Advanced Beginner

The nursing student demonstrates acceptable performance based on previous experience gained in real clinical situations.

### Participation

The nursing student becomes a participant rather than an observer with the support of the Preceptor/Supervisor where learning opportunities are identified in partnership.

### Identification

The nursing student takes more responsibility for their own learning and participation and initiates appropriate action and evaluates the same.

# NMBI National Competence Assessment Document – Year Two Six Domains of Competence

### (Where the Supervisor is not a Registered Nurse, a Registered Nurse must sign this assessment following a consultation with the Supervisor)

Year 2: Advanced Beginner	Achieved	Not Achieved	Registered Nurse Signature
<b>Domain 1: Professional values and conduct of the nurse competence</b> Knowledge and appreciation of the virtues of caring, compassion, integrity, honesty, respect and empathy as a basis for upholding the professional values of nursing and identity as a nurse.			
<b>Domain 2: Nursing practice and clinical decision making competence</b> Knowledge and understanding of the principles of delivering safe and effective nursing care through the adoption of a systematic and problem-solving approach to developing and delivering a person-centred plan of care based on an explicit partnership with the person and their primary carer.			
<b>Domain 3: Knowledge and cognitive competence</b> Knowledge and understanding of the health continuum, life and behavioural sciences, and their underlying principles that underpin a competence knowledge base for nursing and healthcare practice.			
<b>Domain 4: Communication and interpersonal competence</b> Knowledge, appreciation and development of empathic communication skills and techniques for effective Interpersonal relationships with people and other professionals in healthcare settings.			
Domain 5: Management and team competence			
Using management and team competencies in working for the person's wellbeing, recovery, independence and safety through the recognition of the collaborative partnership between the person, family and multidisciplinary healthcare team.			
Domain 6: Leadership potential and professional scholarship competence Developing professional scholarship through self-directed learning skills, critical questioning/reasoning skills and decision-making skills in nursing and the foundation for lifelong professional education, maintaining competence and career development.			

#### NMBI National Competence Assessment Document Year Two Competence Assessment Interviews Practice Placement: Final Interview

<b>To be completed by the nursing student:</b> Nursing student's review of progress during pra placement learning outcomes and nursing stud	
To be completed by the Preceptor/Associa Preceptor/Associate Preceptor/Supervisor revi practice placement (refer to original practice pla student reflection)	ew of nursing student's progress during
Competence achieved (Please Circle as	Appropriate)
Yes	No**
Preceptor/Associate Preceptor/ Supervisor signature*	
Practitioner registered with NMBI signature	
Nursing student signature	
Date	

\*Where the Supervisor is not a Registered Nurse, a Registered Nurse must sign this assessment following a consultation with the Supervisor.

\*\*If no, please indicate the domains which were not achieved. Contact the CPC in line with local HEI policies and procedures.

#### NMBI National Competence Assessment Document – Year Two Competence Assessment Interviews Domains that were not achieved by the Nursing Student in this Practice Placement

Preceptor/Supervisor	Date	
signature		
Nursing student signature	Date	
CPC/ HEI signature	Date	

## NMHS20680 – PRACTICE PLACEMENT 2 (GENERAL NURSING) SHORT PRACTICE PLACEMENT

## **OPERATING THEATRE 2 WEEKS OR LESS**

BSc in General Nursing NCAD - CASC 2024.

### NMBI National Competence Assessment Document Year Two Signature Bank Preceptors/Associate Preceptors/ Registered Nurses/Practitioners Registered with NMBI/Supervisors Signature Sheet

All Preceptors/Associate Preceptors/Practitioners Registered with NMBI /Supervisors signing nursing student documentation should insert their details below, as indicated.

Name of Preceptor/Associate Preceptor/Practitioner Registered with NMBI/ Supervisor (Print Name)	Signature	Practice Placement Area

Completing this grid is a requirement for any professional who is signing or making an entry in the National Competence Assessment Document.

## NMBI National Competence Assessment Document Year Two Practice Placement Details, Attendance and Reflection Record

Name of practice placement	
Number of weeks in this practice placement	
Type of practice placement	
Name of the health service provider	
Phone number of placement	
Name of CNM	
Name of Preceptor	
Name of Associate Preceptor	
Name of CPC	

#### \*\*NMBI require 4 hours of reflective practice per week

Week 1 - Attendance Record									
Date									
Hours of duty									
Nursing student	signature								
Preceptor signat	ure								
Week 1 - Reflection Record									
Date	Structured R	eflection		Theme	9			Hours	
Date	Unstructured	red Reflection Theme Hours							
Reflection completed	Nursing stuc	lent signature							

Week 2 - Attendance Ree	cord		
Date			
Hours of duty			
Nursing student signature			
Preceptor signature			

Week 2 - Reflection Record						
Date	Structured Reflection	Theme	Hours			
Date	Unstructured Reflection	Theme	Hours			
Reflection completed	Nursing student signature					

Week 3 - Attendance Record									
Date									
Hours of duty									
Nursing student	signature								
Preceptor signa	ture								
Week 3 - Reflection Record									
Date	Structured R	eflection		Theme	1			Hours	
Date	Unstructured	Reflection		Theme	!			Hours	
Reflection completed	Nursing stud	lent signature					•		

#### NMBI National Competence Assessment Document Year Two

### Practice Placement: Self-evaluation of Learning Needs and Expectations

This section is to be completed by the nursing student prior to practice placement, incorporating theory and clinical skills learning to date. The learning plan for practice placement is agreed with Preceptor/Associate Preceptor/Supervisor in accordance with the practice placement learning outcomes. See Appendix1 in Guidelines for the National Competence Assessment Document.

The previous applicable experiences that I bring with me to this practice placement are
The learning outcomes and opportunities that I hope to achieve during this practice placement are
Any concerns that I have about this practice placement are
The relevant theoretical and practical learning that I bring to this practice placement are
The relevant theoretical and practical learning that I bring to this practice placement are
The relevant theoretical and practical learning that I bring to this practice placement are
The relevant theoretical and practical learning that I bring to this practice placement are
The relevant theoretical and practical learning that I bring to this practice placement are
The relevant theoretical and practical learning that I bring to this practice placement are

#### NMBI National Competence Assessment Document Year Two Practice Placement: Preliminary interview (Must be completed within the first 2 days)

# (Must be completed within the first 2 days)

Name of Preceptor/Associate Preceptor/Supervisor					
To be completed by the Nursing St Learning needs identified by the nursi outcomes)		nent learning			
<b>To be completed by the Preceptor/Associate Preceptor/ Supervisor:</b> Learning plan agreed with Preceptor/Associate Preceptor/Supervisor for practice placement (in accordance with the practice placement learning outcomes)					
Orientation to placement and Practice placement learning outcomes	Dat	e:			
Nursing student signature	Dat	e:			
Nursing student signature Preceptor/Associate Preceptor/ Supervisor signature Proposed date for final interview	Dat Dat				

If the nursing student requires additional learning supports, these must be introduced in a timely manner, as per local HEI policy and procedures.

#### NMBI National Competence Assessment Document – Year Two Competence Assessment Interviews Practice Placement: Preliminary Interview (Must be completed within the first 2 days)

As part of the nursing student's competence assessment, the nursing student is required to complete ONE piece of reflective writing per practice placement regardless of the duration of the placement. The purpose of reflective writing is to demonstrate learning. The reflective writing is to provide one source of evidence relevant to the learning that has been achieved and must be linked to the practice placement learning outcomes in a particular domain. The nursing student should follow the template provided in the national competence assessment document.

\*The nursing student, Preceptor/ CPC/ Link Academic Staff/ Supervisor must ensure that **Children**, **Persons, Service Users or Staff are not identifiable in the reflective writing piece**.

#### Reflective Practice: Nursing Student Reflection using Gibbs Model of Reflection (1988) Reflection must relate to situations encountered by the nursing student in this practice placement.

Description – What happened?
Feelings – What were you thinking and feeling?

	Evaluation -	What was good	and bad about the	experience?
--	--------------	---------------	-------------------	-------------

Analysis – What sense can you make of the situation?

Conclusion – What else could you have done?

Action plan – If it arose	again.	what would	vou do?
---------------------------	--------	------------	---------

Nursing student signature	Date:	
Preceptor/Associate Preceptor/ Practitioner registered with NMBI/ Supervisor signature	Date:	

## NMBI National Competence Assessment Document – Year Two Competence Assessment Interviews Practice Placement: Progress Notes (Performing at Year 2 Level of Competence)

Preceptor/Asso they may have	Preceptor/Associate Preceptor/Supervisor can use this space to write any progress notes they may have on nursing student's development of competencies				
Signature		Date			
Signature		Date			
		-			
Signature		Date			
Signatura		Data			
Signature		Date			

## Six Domains of Competence

NMBI have determined that to practise safely and effectively as a Registered Nurse, a nursing student must demonstrate competence in the following Six Domains of Competence:

- 1. Professional Values and Conduct of the Nurse Competences
- 2. Nursing Practice and Clinical Decision-Making Competences
- 3. Knowledge and Cognitive Competences
- 4. Communication and Interpersonal Competences
- 5. Management and Team Competences
- 6. Leadership Potential and Professional Scholarship Competences

Competence is defined as the attainment of knowledge, intellectual capacities, practice skills, integrity and professional and ethical values required for safe, accountable and effective practice as a Registered Nurse. To assist in determining if a nursing student has met the required level of competence, NMBI has detailed performance criteria for each domain and relevant indicators which demonstrate if the performance criteria have been met.

Year 2: This level recognises that the undergraduate nursing student is an advanced beginner and has participation and/ or Identification in the provision of care in the practice environment. The undergraduate nursing student needs both the assistance and *close supervision* of the Registered Nurse/ Practitioner Registered with NMBI/ Supervisor while participating in the provision of person-centred nursing. *Close supervision is defined as the presence or close proximity to the undergraduate nursing student while providing delegated nursing care to children/service users/persons and supports family members*. Frequent prompting may be required to support the nursing student in the provision of person-centred nursing and in the identification of its underpinning evidence. The nursing student begins to identify learning needs through discussion with the Preceptor/Associate Preceptor/Supervisor.

## In Year 2, at the end of each practice placement, nursing students have to achieve all domains at participation and/or identification level in line with local HEI policy and procedures.

#### Advanced Beginner

The nursing student demonstrates acceptable performance based on previous experience gained in real clinical situations.

#### Participation

The nursing student becomes a participant rather than an observer with the support of the Preceptor/Supervisor where learning opportunities are identified in partnership. **Identification** 

The nursing student takes more responsibility for their own learning and participation and initiates appropriate action and evaluates the same.

## NMBI National Competence Assessment Document – Year Two Six Domains of Competence

## (Where the Supervisor is not a Registered Nurse, a Registered Nurse must sign this assessment following a consultation with the Supervisor)

Year 2: Advanced Beginner	Achieved	Not Achieved	Registered Nurse Signature
Domain 1: Professional values and conduct of the nurse competence			
Knowledge and appreciation of the virtues of caring, compassion, integrity, honesty, respect and empathy as a basis for upholding the professional values of nursing and identity as a nurse.			
Domain 2: Nursing practice and clinical decision making competence			
Knowledge and understanding of the principles of delivering safe and effective nursing care through the adoption of a systematic and problem-solving approach to developing and delivering a person-centred plan of care based on an explicit partnership with the person and their primary carer.	a		
Domain 3: Knowledge and cognitive competence			
Knowledge and understanding of the health continuum, life and behavioural sciences, and their underlying principles that underpin a competence knowledge base for nursing and healthcare practice.			
Domain 4: Communication and interpersonal competence			
Knowledge, appreciation and development of empathic communication skills and techniques for effective interpersonal relationships with people and other professionals in healthcare settings.			
Domain 5: Management and team competence			
Using management and team competencies in working for the person's wellbeing, recovery, independence and safety through the recognition of the collaborative partnership between the person, family and multidisciplinary healthcare team.			
Domain 6: Leadership potential and professional scholarship competence			
Developing professional scholarship through self-directed learning skills, critical questioning/reasoning skills and decision-making skills in nursing and the foundation for lifelong professional education, maintaining competence and career development.			

#### NMBI National Competence Assessment Document Year Two Competence Assessment Interviews

**Practice Placement: Final Interview** 

#### To be completed by the nursing student:

Nursing student's review of progress during practice placement (refer to original practice placement learning outcomes and nursing student reflection)

#### To be completed by the Preceptor/ Associate Preceptor/ Supervisor:

Preceptor/Associate Preceptor/Supervisor review of nursing student's progress during practice placement (refer to original practice placement learning outcomes and nursing student reflection)

## **Competence achieved (Please Circle as Appropriate)**

Yes	No**
Preceptor/Associate Preceptor/ Supervisor signature*	
Practitioner registered with NMBI signature	
Nursing student signature	
Date	

\*Where the Supervisor is not a Registered Nurse, a Registered Nurse must sign this assessment following a consultation with the Supervisor.

\*\*If no, please indicate the domains which were not achieved. Contact the CPC in line with local HEI policies and procedures.

## NMBI National Competence Assessment Document – Year Two Competence Assessment Interviews

Domains that were not achieved by the Nursing Student in this Practice Placement

Preceptor/Supervisor signature	Date:
Nursing student signature	Date:
CPC/ HEI signature	Date:

## NMHS20680 – PRACTICE PLACEMENT 2 (GENERAL NURSING) SHORT PRACTICE PLACEMENT

## CHILDCARE AND PAEDIATRICS 2 WEEKS

### NMBI National Competence Assessment Document Year Two: Signature Bank Preceptors/Associate Preceptors/ Registered Nurses/Practitioners Registered with NMBI/Supervisors Signature Sheet

All Preceptors/Associate Preceptors/Practitioners Registered with NMBI /Supervisors signing nursing student documentation should insert their details below, as indicated.

Name of Preceptor/Associate Preceptor/Practitioner Registered with NMBI/ Supervisor (Print Name)	Signature	Practice Placement Area

Completing this grid is a requirement for any professional who is signing or making an entry in the National Competence Assessment Document.

## NMBI National Competence Assessment Document Year Two Practice Placement Details, Attendance and Reflection Record

Name of practice placement	
Number of weeks in this practice placement	
Type of practice placement	
Name of the health service provider	
Phone number of placement	
Name of CNM	
Name of Preceptor	
Name of Associate Preceptor	
Name of CPC	

#### \*\*NMBI require 4 hours of reflective practice per week

Week 1 - Attendance Record								
Date								
Hours of duty								
Nursing student	signature							
Preceptor signat	Preceptor signature							
Week 1 - Refle	ection Rec	ord						
Date	Structured R	eflection		Theme	•			Hours
Date	Unstructured Reflection			Theme			Hours	
Reflection completed	Nursing stuc	lent signature		·			1	

Week 2 - Attendance Re	cord		
Date			
Hours of duty			
Nursing student signature			
Preceptor signature			

Week 2 - Reflection Record							
Date	Structured Reflection	Theme	Hours				
Date	Unstructured Reflection	Theme	Hours				
Reflection completed	Nursing student signature	·					

Week 3 - Attendance Record								
Date								
Hours of duty								
Nursing student	signature							
Preceptor signat	eceptor signature							
Week 3 - Refl	ection Reco	ord						
Date	Structured R	eflection		Theme			F	lours
Date	Unstructured Reflection			Theme		F	lours	
Reflection completed	Nursing stud	ent signature						

### NMBI National Competence Assessment Document Year Two Practice Placement: Self-evaluation of Learning Needs and Expectations

This section is to be completed by the nursing student prior to practice placement, incorporating theory and clinical skills learning to date. The learning plan for practice placement is agreed with Preceptor/Associate Preceptor/Supervisor in accordance with the practice placement learning outcomes. See Appendix1 in Guidelines for the National Competence Assessment Document.

The previous applicable experiences that I bring with me to this practice placement are
The leave in a subserved and annoticulation that I have to achieve during this practice
The learning outcomes and opportunities that I hope to achieve during this practice placement are
Any concerns that I have about this practice placement are
The relevant theoretical and practical learning that I bring to this practice placement are

### NMBI National Competence Assessment Document – Year Two Competence Assessment Interviews Practice Placement: Preliminary Interview (Must be completed within the first 2 days)

Name of Preceptor/Associate Preceptor/ Supervisor		
To be completed by the Nursing Sta Learning needs identified by the nursi outcomes)	udent: ng student (refer to practice placement l	earning
<b>To be completed by the Preceptor/</b> Learning plan agreed with Preceptor/ (in accordance with the practice place)	Associate Preceptor/Supervisor for prac	tice placement
Orientation to placement and		
Practice placement learning outcomes	Date:	
	Date:	
placement learning outcomes		

If the nursing student requires additional learning supports, these must be introduced in a timely manner, as per local HEI policy and procedures.

### NMBI National Competence Assessment Document – Year Two Competence Assessment Interviews (Reflection)

As part of the nursing student's competence assessment, the nursing student is required to complete ONE piece of reflective writing per practice placement regardless of the duration of the placement. The purpose of reflective writing is to demonstrate learning. The reflective writing is to provide one source of evidence relevant to the learning that has been achieved and must be linked to the practice placement learning outcomes in a particular domain. The nursing student should follow the template provided in the national competence assessment document.

\*The nursing student, Preceptor/ CPC/ Link Academic Staff/ Supervisor must ensure that **Children**, **Persons, Service Users or Staff are not identifiable in the reflective writing piece.** 

#### Reflective Practice: Nursing Student Reflection using Gibbs Model of Reflection (1988) Reflection must relate to situations encountered by the nursing student in this practice placement.

Description – What happened?
Feelings – What were you thinking and feeling?

Evaluation - What was goo	d and bad about	the experience?
---------------------------	-----------------	-----------------

Analysis – What sense can you make of the situation?

Conclusion – What else could you have done?

Action plan – If it arose	again.	what would	vou do?
---------------------------	--------	------------	---------

Nursing student signature	Date:	
Preceptor/Associate Preceptor/ Practitioner registered with NMBI/ Supervisor signature	Date:	

### NMBI National Competence Assessment Document – Year Two Competence Assessment Interviews Practice Placement: Progress Notes (Performing at Year 2 Level of Competence)

Preceptor/Associate Preceptor/Supervisor can use this space to write any progress notes they may have on nursing student's development of competencies			
Signature		Date	
Signature		Date	
		Dale	
Signature		Date	
Cincentrum		Data	
Signature		Date	

## NMBI National Competence Assessment Document – Year Two Six Domains of Competence

NMBI have determined that to practise safely and effectively as a Registered Nurse, a nursing student must demonstrate competence in the following Six Domains of Competence:

- 1. Professional Values and Conduct of the Nurse Competences
- 2. Nursing Practice and Clinical Decision-Making Competences
- 3. Knowledge and Cognitive Competences
- 4. Communication and Interpersonal Competences
- 5. Management and Team Competences
- 6. Leadership Potential and Professional Scholarship Competences

Competence is defined as the attainment of knowledge, intellectual capacities, practice skills, integrity and professional and ethical values required for safe, accountable and effective practice as a Registered Nurse. To assist in determining if a nursing student has met the required level of competence, NMBI has detailed performance criteria for each domain and relevant indicators which demonstrate if the performance criteria have been met.

Year 2: This level recognises that the undergraduate nursing student is an advanced beginner and has participation and/ or Identification in the provision of care in the practice environment. The undergraduate nursing student needs both the assistance and *close supervision* of the Registered Nurse/ Practitioner Registered with NMBI/ Supervisor while participating in the provision of person-centred nursing. *Close supervision is defined as the presence or close proximity to the undergraduate nursing student while providing delegated nursing care to children/service users/persons and supports family members*. Frequent prompting may be required to support the nursing student in the provision of person-centred nursing and in the identification of its underpinning evidence. The nursing student begins to identify learning needs through discussion with the Preceptor/Associate Preceptor/Supervisor.

## In Year 2, at the end of each practice placement, nursing students have to achieve all domains at participation and/or identification level in line with local HEI policy and procedures.

#### Advanced Beginner

The nursing student demonstrates acceptable performance based on previous experience gained in real clinical situations.

#### Participation

The nursing student becomes a participant rather than an observer with the support of the Preceptor/Supervisor where learning opportunities are identified in partnership.

### Identification

The nursing student takes more responsibility for their own learning and participation and initiates appropriate action and evaluates the same.

#### NMBI National Competence Assessment Document – Year Two: Six Domains of Competence

## Registered Year 2: Advanced Beginner Achieved Not Achieved Nurse Signature Domain 1: Professional values and conduct of the nurse competence Knowledge and appreciation of the virtues of caring, compassion, integrity, honesty, respect and empathy as a basis for upholding the professional values of nursing and identity as a nurse. Domain 2: Nursina practice and clinical decision makina competence Knowledge and understanding of the principles of delivering safe and effective nursing care through the adoption of a systematic and problem-solving approach to developing and delivering a person-centred plan of care based on an explicit partnership with the person and their primary carer. Domain 3: Knowledge and cognitive competence Knowledge and understanding of the health continuum, life and behavioural sciences, and their underlying principles that underpin a competence knowledge base for nursing and healthcare practice. Domain 4: Communication and interpersonal competence Knowledge, appreciation and development of empathic communication skills and techniques for effective interpersonal relationships with people and other professionals in healthcare settings. Domain 5: Management and team competence Using management and team competencies in working for the person's wellbeing, recovery, independence and safety through the recognition of the collaborative partnership between the person, family and multidisciplinary healthcare team. Domain 6: Leadership potential and professional scholarship competence Developing professional scholarship through self-directed learning skills, critical questioning/reasoning skills and decision-making skills in nursing and the foundation for lifelong professional education, maintaining competence and career development.

#### (Where the Supervisor is not a Registered Nurse, a Registered Nurse must sign this assessment following a consultation with the Supervisor)

#### NMBI National Competence Assessment Document – Year Two Competence Assessment Interviews

#### **Practice Placement: Final Interview**

#### To be completed by the nursing student:

Nursing student's review of progress during practice placement (refer to original practice placement learning outcomes and nursing student reflection)

#### To be completed by the Preceptor/ Associate Preceptor/ Supervisor:

Preceptor/Associate Preceptor/Supervisor review of nursing student's progress during practice placement (refer to original practice placement learning outcomes and nursing student reflection)

## Competence achieved (Please Circle as Appropriate)

Yes	No**
Preceptor/Associate Preceptor/ Supervisor signature*	
Practitioner registered with NMBI signature	
Nursing student signature	
Date	

\*Where the Supervisor is not a Registered Nurse, a Registered Nurse must sign this assessment following a consultation with the Supervisor.

\*\*If no, please indicate the domains which were not achieved. Contact the CPC in line with local HEI policies and procedures.

#### NMBI National Competence Assessment Document – Year Two Competence Assessment Interviews Domains that were not achieved by the Nursing Student in this Practice Placement

Preceptor/Supervisor signature	Date:	
Nursing student signature	Date:	
CPC/ HEI signature	Date:	

## NMHS20680 – PRACTICE PLACEMENT 2 (GENERAL NURSING) SHORT PRACTICE PLACEMENT

## MENTAL HEALTH AND PSYCHIATRY 2 WEEKS

BSc in General Nursing NCAD - CASC 2024.

### NMBI National Competence Assessment Document Year Two: Signature Bank Preceptors/Associate Preceptors/ Registered Nurses/Practitioners Registered with NMBI/Supervisors Signature Sheet

All Preceptors/Associate Preceptors/Practitioners Registered with NMBI /Supervisors signing nursing student documentation should insert their details below, as indicated.

Name of Preceptor/Associate Preceptor/Practitioner Registered with NMBI/ Supervisor (Print Name)	Signature	Practice Placement Area

Completing this grid is a requirement for any professional who is signing or making an entry in the National Competence Assessment Document.

## NMBI National Competence Assessment Document Year Two Practice Placement Details, Attendance and Reflection Record

Name of practice placement	
Number of weeks in this practice placement	
Type of practice placement	
Name of the health service provider	
Phone number of placement	
Name of CNM	
Name of Preceptor	
Name of Associate Preceptor	
Name of CPC	

#### \*\*NMBI require 4 hours of reflective practice per week

Week 1 - Atte	ndance Red	cord						
Date								
Hours of duty								
Nursing student	signature							
Preceptor signature								
Week 1 - Reflection Record								
Date	Structured R	eflection		Theme	•			Hours
Date	Unstructured	ctured Reflection		Theme			Hours	
Reflection completed	Nursing stud	ent signature					I	

Week 2 - Attendance Record					
Date					
Hours of duty					
Nursing student signature					
Preceptor signature					

Week 2 - Re	eflection Record		
Date	Structured Reflection	Theme	Hours
Date	Unstructured Reflection	Theme	Hours
Reflection completed	Nursing student signature		

Week 3 - Attendance Record							
Date							
Hours of duty							
Nursing student	signature						
Preceptor signature							
Week 3 - Reflection Record							
Date	Structured Reflection			Theme		Hours	
Date	Unstructured Reflection		Theme		Hours		
Reflection completed	Nursing student signature						

### NMBI National Competence Assessment Document Year Two Practice Placement: Self-evaluation of Learning Needs and Expectations

This section is to be completed by the nursing student prior to practice placement, incorporating theory and clinical skills learning to date. The learning plan for practice placement is agreed with Preceptor/Associate Preceptor/Supervisor in accordance with the practice placement learning outcomes. See Appendix1 in Guidelines for the National Competence Assessment Document.

The previous applicable experiences that I bring with me to this practice placement are
The learning outcomes and opportunities that I hope to achieve during this practice placement are
Any concerns that I have about this practice placement are
The relevant theoretical and practical learning that I bring to this practice placement are

NMBI National Competence Assessment Document – Year Two
Competence Assessment Interviews
Practice Placement: Preliminary Interview
(Must be completed within the first 2 days)

Name of Preceptor/Associate Preceptor/ Supervisor

To be completed by the Nursing Student:

Learning needs identified by the nursing student (refer to practice placement learning outcomes)

To be completed by the Preceptor/Associate Preceptor/ Supervisor:

Learning plan agreed with Preceptor/Associate Preceptor/Supervisor for practice placement (in accordance with the practice placement learning outcomes)

Orientation to placement and Practice placement learning outcomes	Date:
Nursing student signature	Date:
Preceptor/Associate Preceptor/ Supervisor signature	Date:
Proposed date for final interview	

If the nursing student requires additional learning supports, these must be introduced in a timely manner, as per local HEI policy and procedures.

#### NMBI National Competence Assessment Document – Year Two Competence Assessment Interviews (Reflection)

As part of the nursing student's competence assessment, the nursing student is required to complete ONE piece of reflective writing per practice placement regardless of the duration of the placement. The purpose of reflective writing is to demonstrate learning. The reflective writing is to provide one source of evidence relevant to the learning that has been achieved and must be linked to the practice placement learning outcomes in a particular domain. The nursing student should follow the template provided in the national competence assessment document.

\*The nursing student, Preceptor/ CPC/ Link Academic Staff/ Supervisor must ensure that **Children**, **Persons, Service Users or Staff are not identifiable in the reflective writing piece.** 

#### Reflective Practice: Nursing Student Reflection using Gibbs Model of Reflection (1988) Reflection must relate to situations encountered by the nursing student in this practice placement.

Feelings – What were you thinking and feeling?	
r eenings – what were you trimining and reening?	

Evaluation - What was goo	d and bad about	the experience?
---------------------------	-----------------	-----------------

Analysis – What sense can you make of the situation?

Conclusion – What else could you have done?

Action plan – If it arose	again.	what would	vou do?
---------------------------	--------	------------	---------

Nursing student signature	Date:	
Preceptor/Associate Preceptor/ Practitioner registered with NMBI/ Supervisor signature	Date:	

#### NMBI National Competence Assessment Document – Year Two Competence Assessment Interviews Practice Placement: Progress Notes (Performing at Year 2 Level of Competence)

Preceptor/Asso they may have	ciate Preceptor/Supervisor can use this spa on nursing student's development of compe	ace to write etencies	e any progress notes
		<b></b>	
Signature		Date	
Signature		Date	
Signature		Date	
			<u> </u>
Signature		Date	

#### Six Domains of Competence

NMBI have determined that to practise safely and effectively as a Registered Nurse, a nursing student must demonstrate competence in the following Six Domains of Competence:

- 1. Professional Values and Conduct of the Nurse Competences
- 2. Nursing Practice and Clinical Decision-Making Competences
- 3. Knowledge and Cognitive Competences
- 4. Communication and Interpersonal Competences
- 5. Management and Team Competences
- 6. Leadership Potential and Professional Scholarship Competences

Competence is defined as the attainment of knowledge, intellectual capacities, practice skills, integrity and professional and ethical values required for safe, accountable and effective practice as a Registered Nurse. To assist in determining if a nursing student has met the required level of competence, NMBI has detailed performance criteria for each domain and relevant indicators which demonstrate if the performance criteria have been met.

Year 2: This level recognises that the undergraduate nursing student is an advanced beginner and has

participation and/ or Identification in the provision of care in the practice environment. The undergraduate nursing student needs both the assistance and *close supervision* of the Registered Nurse/ Practitioner Registered with NMBI/ Supervisor while participating in the provision of person-centred nursing. *Close supervision is defined as the presence or close proximity to the undergraduate nursing student while providing delegated nursing care to children/service users/persons and supports family members*. Frequent prompting may be required to support the nursing student in the provision of person-centred nursing and in the identification of its underpinning evidence. The nursing student begins to identify learning needs through discussion with the Preceptor/Associate Preceptor/Supervisor.

### In Year 2, at the end of each practice placement, nursing students have to achieve all domains at participation and/or identification level in line with local HEI policy and procedures.

#### Advanced Beginner

The nursing student demonstrates acceptable performance based on previous experience gained in real clinical situations.

#### Participation

The nursing student becomes a participant rather than an observer with the support of the Preceptor/Supervisor where learning opportunities are identified in partnership.

The nursing student takes more responsibility for their own learning and participation and initiates appropriate action and evaluates the same.

### NMBI National Competence Assessment Document – Year Two: Six Domains of Competence

#### (Where the Supervisor is not a Registered Nurse, a Registered Nurse must sign this assessment following a consultation with the Supervisor)

Year 2: Advanced Beginner	Achieved	Not Achieved	Registered Nurse Signature
<b>Domain 1: Professional values and conduct of the nurse competence</b> Knowledge and appreciation of the virtues of caring, compassion, integrity, honesty, respect and empathy as a basis for upholding the professional values of nursing and identity as a nurse.			
<b>Domain 2: Nursing practice and clinical decision making competence</b> Knowledge and understanding of the principles of delivering safe and effective nursing care through the adoption of a systematic and problem-solving approach to developing and delivering a person-centred plan of care based on an explicit partnership with the person and their primary carer.			
<b>Domain 3: Knowledge and cognitive competence</b> Knowledge and understanding of the health continuum, life and behavioural sciences, and their underlying principles that underpin a competence knowledge base for nursing and healthcare practice.			
<b>Domain 4: Communication and interpersonal competence</b> Knowledge, appreciation and development of empathic communication skills and techniques for effective interpersonal relationships with people and other professionals in healthcare settings.			
<b>Domain 5: Management and team competence</b> Using management and team competencies in working for the person's wellbeing, recovery, independence and safety through the recognition of the collaborative partnership between the person, family and multidisciplinary healthcare team.			
<b>Domain 6: Leadership potential and professional scholarship competence</b> Developing professional scholarship through self-directed learning skills, critical questioning/reasoning skills and decision-making skills in nursing and the foundation for lifelong professional education, maintaining competence and career development.			

#### NMBI National Competence Assessment Document – Year Two

#### **Practice Placement: Final Interview**

To be completed by the nursing student: Nursing student's review of progress during pro- placement learning outcomes and nursing students	
To be completed by the Preceptor/Associa Preceptor/Associate Preceptor/Supervisor revi practice placement (refer to original practice plastudent reflection)	iew of nursing student's progress during
Competence achieved (Please Circle as	Appropriate)
Yes	No**
Preceptor/Associate Preceptor/ Supervisor signature*	
Practitioner registered with NMBI signature	
Nursing student signature	
Date	

\*Where the Supervisor is not a Registered Nurse, a Registered Nurse must sign this assessment following a consultation with the Supervisor.

\*\*If no, please indicate the domains which were not achieved. Contact the CPC in line with local HEI policies and procedures.

#### NMBI National Competence Assessment Document – Year Two Competence Assessment Interviews

Domains that were not achieved by the Nursing Student in this Practice Placement

Preceptor/Supervisor signature Date: Nursing student signature Date: PC/ HEI signature Date:			
signature			
Nursing student signature     Date:       CPC/ HEI signature     Date:	Preceptor/Supervisor	Date	:
CPC/ HEI signature Date:	Signature	Data	•
	CPC/ HEI signature		

# NMHS20680 – PRACTICE PLACEMENT 2 (GENERAL NURSING) SHORT PRACTICE PLACEMENT

# MATERNITY CARE 2 WEEKS

BSc in General Nursing NCAD - CASC 2024.

#### NMBI National Competence Assessment Document Year Two: Signature Bank Preceptors/Associate Preceptors/ Registered Nurses/Practitioners Registered with NMBI/Supervisors Signature Sheet

All Preceptors/Associate Preceptors/Practitioners Registered with NMBI /Supervisors signing nursing student documentation should insert their details below, as indicated.

Name of Preceptor/Associate Preceptor/Practitioner Registered with NMBI/ Supervisor (Print Name)	Signature	Initials	Practice Placement Area

Completing this grid is a requirement for any professional who is signing or making an entry in the National Competence Assessment Document.

#### NMBI National Competence Assessment Document Year Two Practice Placement Details, Attendance and Reflection Record

Name of practice placement	
Number of weeks in this practice placement	
Type of practice placement	
Name of the health service provider	
Phone number of placement	
Name of CNM	
Name of Preceptor	
Name of Associate Preceptor	
Name of CPC	

#### \*\*NMBI require 4 hours of reflective practice per week

Week 1 - Attendance Record								
Date								
Hours of duty								
Nursing student	signature							
Preceptor signat	ure							
Week 1 - Refle	ection Rec	ord						
Date	Structured R	eflection		Theme	•			Hours
Date	Unstructured	Reflection	Theme Hours		Hours			
Reflection completed	Nursing stuc	lent signature		·			1	

Week 2 - Attendance Record						
Date						
Hours of duty						
Nursing student signature						
Preceptor signature						

Week 2 - Reflection Record				
Date	Structured Reflection	Theme	Hours	
Date	Unstructured Reflection	Theme	Hours	
Reflection completed	Nursing student signature	·		

Week 3 - Attendance Record							
Date							
Hours of duty							
Nursing student	signature						
Preceptor signat	ure						
Week 3 - Refl	Week 3 - Reflection Record						
Date	Structured R	eflection		Theme	!	ł	Hours
Date	Unstructured Reflection			Theme	!	H	Hours
Reflection completed	Nursing student signature						

#### NMBI National Competence Assessment Document – Year Two Practice Placement: Self-evaluation of Learning Needs and Expectations

This section is to be completed by the nursing student prior to practice placement, incorporating theory and clinical skills learning to date. The learning plan for practice placement is agreed with Preceptor/Associate Preceptor/Supervisor in accordance with the practice placement learning outcomes. See Appendix1 in Guidelines for the National Competence Assessment Document.

٦	
	The previous applicable experiences that I bring with me to this practice placement are
	The learning outcomes and opportunities that I hope to achieve during this practice
p	placement are
F	Any concerns that I have about this practice placement are
	The relevant theoretical and practical learning that I bring to this practice placement are
	The relevant theoretical and practical learning that I bring to this practice placement are
1	The relevant theoretical and practical learning that I bring to this practice placement are
	The relevant theoretical and practical learning that I bring to this practice placement are
	The relevant theoretical and practical learning that I bring to this practice placement are
	The relevant theoretical and practical learning that I bring to this practice placement are
	The relevant theoretical and practical learning that I bring to this practice placement are
	The relevant theoretical and practical learning that I bring to this practice placement are

#### NMBI National Competence Assessment Document – Year Two Competence Assessment Interviews Practice Placement: Preliminary Interview (Must be completed within the first 2 days)

Name of Preceptor/Associate Preceptor/ Supervisor		
To be completed by the Nursing St Learning needs identified by the nursi outcomes)	udent: ng student (refer to practice placement	learning
<b>To be completed by the Preceptor</b> Learning plan agreed with Preceptor (in accordance with the practice place	Associate Preceptor/Supervisor for prac	tice placement
Orientation to placement and Practice placement learning outcomes	Date:	
Practice	Date: Date:	
Practice placement learning outcomes		

If the nursing student requires additional learning supports, these must be introduced in a timely manner, as per local HEI policy and procedures.

#### NMBI National Competence Assessment Document – Year Two Competence Assessment Interviews (Reflection)

As part of the nursing student's competence assessment, the nursing student is required to complete ONE piece of reflective writing per practice placement regardless of the duration of the placement. The purpose of reflective writing is to demonstrate learning. The reflective writing is to provide one source of evidence relevant to the learning that has been achieved and must be linked to the practice placement learning outcomes in a particular domain. The nursing student should follow the template provided in the national competence assessment document.

\*The nursing student, Preceptor/ CPC/ Link Academic Staff/ Supervisor must ensure that **Children**, **Persons, Service Users or Staff are not identifiable in the reflective writing piece.** 

#### Reflective Practice: Nursing Student Reflection using Gibbs Model of Reflection (1988) Reflection must relate to situations encountered by the nursing student in this practice placement.

Description – What happened?
eelings – What were you thinking and feeling?

Evaluation - What was goo	od and bad about th	e experience?
---------------------------	---------------------	---------------

Analysis – What sense can you make of the situation?

Conclusion – What else could you have done?

Action plan – If it arose	again.	what would	vou do?
---------------------------	--------	------------	---------

Nursing student signature	Date:	
Preceptor/Associate Preceptor/ Practitioner registered with NMBI/ Supervisor signature	Date:	

#### NMBI National Competence Assessment Document – Year Two Competence Assessment Interviews Practice Placement: Progress Notes (Performing at Year 2 Level of Competence)

Preceptor/Associate Preceptor/Supervisor can use this space to write any progress notes they may have on nursing student's development of competencies			
Signature		Date	
		Date	
Signature		Date	
		<u> </u>	
Signature		Date	
Signature		Date	

#### Six Domains of Competence

NMBI have determined that to practise safely and effectively as a Registered Nurse, a nursing student must demonstrate competence in the following Six Domains of Competence:

- 1. Professional Values and Conduct of the Nurse Competences
- 2. Nursing Practice and Clinical Decision-Making Competences
- 3. Knowledge and Cognitive Competences
- 4. Communication and Interpersonal Competences
- 5. Management and Team Competences
- 6. Leadership Potential and Professional Scholarship Competences

Competence is defined as the attainment of knowledge, intellectual capacities, practice skills, integrity and professional and ethical values required for safe, accountable and effective practice as a Registered Nurse. To assist in determining if a nursing student has met the required level of competence, NMBI has detailed performance criteria for each domain and relevant indicators which demonstrate if the performance criteria have been met.

Year 2: This level recognises that the undergraduate nursing student is an advanced beginner and has participation and/ or Identification in the provision of care in the practice environment. The undergraduate nursing student needs both the assistance and *close supervision* of the Registered Nurse/ Practitioner Registered with NMBI/ Supervisor while participating in the provision of person-centred nursing. *Close supervision is defined as the presence or close proximity to the undergraduate nursing student while providing delegated nursing care to children/service users/persons and supports family members*. Frequent prompting may be required to support the nursing student in the provision of person-centred nursing and in the identification of its underpinning evidence. The nursing student begins to identify learning needs through discussion with the Preceptor/Associate Preceptor/Supervisor.

## In Year 2, at the end of each practice placement, nursing students have to achieve all domains at participation and/or identification level in line with local HEI policy and procedures.

#### Advanced Beginner

The nursing student demonstrates acceptable performance based on previous experience gained in real clinical situations.

#### Participation

The nursing student becomes a participant rather than an observer with the support of the Preceptor/Supervisor where learning opportunities are identified in partnership.

#### Identification

The nursing student takes more responsibility for their own learning and participation and initiates appropriate action and evaluates the same.

#### NMBI National Competence Assessment Document – Year Two: Six Domains of Competence

<b>Domain 1: Professional values and conduct of the nurse competence</b> Knowledge and appreciation of the virtues of caring, compassion, integrity, honesty, respect and empathy as a bas for upholding the professional values of nursing and identity as a nurse.	iis	Signature
	is	
Domain 2: Nursing practice and clinical decision making competence		
Knowledge and understanding of the principles of delivering safe and effective nursing care through the adoption of a systematic and problem-solving approach to developing and delivering a person-centred plan of care based on an explicit partnership with the person and their primary carer.		
Domain 3: Knowledge and cognitive competence		
Knowledge and understanding of the health continuum, life and behavioural sciences, and their underlying principles that underpin a competence knowledge base for nursing and healthcare practice.		
Domain 4: Communication and interpersonal competence		
Knowledge, appreciation and development of empathic communication skills and techniques for effective interpersonal relationships with people and other professionals in healthcare settings.		
Domain 5: Management and team competence		
Using management and team competencies in working for the person's wellbeing, recovery, independence and safety through the recognition of the collaborative partnership between the person, family and multidisciplinary healthcare team.		
Domain 6: Leadership potential and professional scholarship competence		
Developing professional scholarship through self-directed learning skills, critical questioning/reasoning skills and decision-making skills in nursing and the foundation for lifelong professional education, maintaining competence and career development.		

#### (Where the Supervisor is not a Registered Nurse, a Registered Nurse must sign this assessment following a consultation with the Supervisor)

#### NMBI National Competence Assessment Document – Year Two

#### **Practice Placement: Final Interview**

To be completed by the nursing student: Nursing student's review of progress during pro- placement learning outcomes and nursing students	
To be completed by the Drecenter/ Access	to Drocenter/ Superviser
To be completed by the Preceptor/Associate Preceptor/Associate Preceptor/Supervisor revipractice placement (refer to original practice placement)	iew of nursing student's progress during
student reflection)	
Competence achieved (Please Circle as	Appropriate)
Yes	No**
Preceptor/Associate Preceptor/ Supervisor signature*	
Practitioner registered with NMBI signature	
Nursing student signature	
Date	

\*Where the Supervisor is not a Registered Nurse, a Registered Nurse must sign this assessment following a consultation with the Supervisor.

\*\*If no, please indicate the domains which were not achieved. Contact the CPC in line with local HEI policies and procedures.

#### NMBI National Competence Assessment Document – Year Two Competence Assessment Interviews Domains that were not achieved by the Nursing Student in this Practice Placement

Preceptor/Supervisor signature	Date:
Nursing student signature	Date:
CPC/ HEI signature	Date:

# NMHS20680 – PRACTICE PLACEMENT 2 (GENERAL NURSING) SHORT PRACTICE PLACEMENT

ICU/CCU/HDU

BSc in General Nursing NCAD - CASC 2024.

#### NMBI National Competence Assessment Document Year Two: Signature Bank Preceptors/Associate Preceptors/ Registered Nurses/Practitioners Registered with NMBI/Supervisors Signature Sheet

All Preceptors/Associate Preceptors/Practitioners Registered with NMBI /Supervisors signing nursing student documentation should insert their details below, as indicated.

Name of Preceptor/Associate Preceptor/Practitioner Registered with NMBI/ Supervisor (Print Name)	Signature	Initials	Practice Placement Area

Completing this grid is a requirement for any professional who is signing or making an entry in the National Competence Assessment Document.

#### NMBI National Competence Assessment Document – Year Two Practice Placement Details, Attendance and Reflection Record

Name of practice placement	
Number of weeks in this practice placement	
Type of practice placement	
Name of the health service provider	
Phone number of placement	
Name of CNM	
Name of Preceptor	
Name of Associate Preceptor	
Name of CPC	

#### \*\*NMBI require 4 hours of reflective practice per week

Week 1 - Atte	ndance Red	cord				
Date						
Hours of duty						
Nursing student	signature					
Preceptor signat	ure					
Week 1 - Refl	ection Rec	ord				
Date	Structured R	eflection	Theme	•	F	lours
Date	Unstructured	Reflection	Theme	)	F	lours
Reflection completed	Nursing stuc	lent signature	 ·		 	

Week 2 - Attendance Red	cord		
Date			
Hours of duty			
Nursing student signature			
Preceptor signature			

Week 2 - R	eflection Record		
Date	Structured Reflection	Theme	Hours
Date	Unstructured Reflection	Theme	Hours
Reflection completed	Nursing student signature	·	

Week 3 - Atte	ndance Re	cord						
Date								
Hours of duty								
Nursing student	signature							
Preceptor signat	ure							
Week 3 - Reflection Record								
Date	Structured R	eflection		Theme	!		ł	Hours
Date	Unstructured	Reflection		Theme	!		H	Hours
Reflection completed	Nursing stud	ent signature					I	

#### NMBI National Competence Assessment Document Year Two Practice Placement: Self-evaluation of Learning Needs and Expectations

This section is to be completed by the nursing student prior to practice placement, incorporating theory and clinical skills learning to date. The learning plan for practice placement is agreed with Preceptor/Associate Preceptor/Supervisor in accordance with the practice placement learning outcomes. See Appendix1 in Guidelines for the National Competence Assessment Document.

I ne previous applicable experiences that I bring with me to this practice placement are
The learning outcomes and apportunities that I have to achieve during this practice
The learning outcomes and opportunities that I hope to achieve during this practice placement are
Any concerns that I have about this practice placement are
The relevant theoretical and practical learning that I bring to this practice placement are

**-**--

#### NMBI National Competence Assessment Document Year Two Competence Assessment Interviews Practice Practice Placement: Preliminary Interview (Must be completed within the first 2 days)

Name of Preceptor/Associate Preceptor/ Supervisor		
To be completed by the Nursing Stu Learning needs identified by the nursi outcomes)	udent: ng student (refer to practice placement	learning
<b>To be completed by the Preceptor//</b> Learning plan agreed with Preceptor// (in accordance with the practice place	Associate Preceptor/Supervisor for prac	ctice placement
Orientation to placement and Practice placement learning outcomes	Date:	
Nursing student signature	Date:	
Preceptor/Associate Preceptor/ Supervisor signature	Date:	
Proposed date for final interview		

If the nursing student requires additional learning supports, these must be introduced in a timely manner, as per local HEI policy and procedures.

#### NMBI National Competence Assessment Document – Year Two Competence Assessment Interviews (Reflection)

As part of the nursing student's competence assessment, the nursing student is required to complete ONE piece of reflective writing per practice placement regardless of the duration of the placement. The purpose of reflective writing is to demonstrate learning. The reflective writing is to provide one source of evidence relevant to the learning that has been achieved and must be linked to the practice placement learning outcomes in a particular domain. The nursing student should follow the template provided in the national competence assessment document.

\*The nursing student, Preceptor/ CPC/ Link Academic Staff/ Supervisor must ensure that **Children**, **Persons, Service Users or Staff are not identifiable in the reflective writing piece.** 

#### Reflective Practice: Nursing Student Reflection using Gibbs Model of Reflection (1988) Reflection must relate to situations encountered by the nursing student in this practice placement.

Description – What happened?	
Feelings – What were you thinking and feeling?	

Evaluation - What was good and ba	ad about the experience?
-----------------------------------	--------------------------

Analysis – What sense can you make of the situation?

Conclusion – What else could you have done?

Action plan – If it arose	again.	what would	vou do?
---------------------------	--------	------------	---------

Nursing student signature	Date:	
Preceptor/Associate Preceptor/ Practitioner registered with NMBI/ Supervisor signature	Date:	

#### NMBI National Competence Assessment Document – Year Two Competence Assessment Interviews Practice Placement: Progress Notes (Performing at Year 2 Level of Competence)

Preceptor/Associate Preceptor/Supervisor can use this space to write any progress notes they may have on nursing student's development of competencies			
Signature		Date	
Signature		Date	
		Dale	
Signature		Date	
Cincentrum		Data	
Signature		Date	

#### Six Domains of Competence

NMBI have determined that to practise safely and effectively as a Registered Nurse, a nursing student must demonstrate competence in the following Six Domains of Competence:

- 1. Professional Values and Conduct of the Nurse Competences
- 2. Nursing Practice and Clinical Decision-Making Competences
- 3. Knowledge and Cognitive Competences
- 4. Communication and Interpersonal Competences
- 5. Management and Team Competences
- 6. Leadership Potential and Professional Scholarship Competences

Competence is defined as the attainment of knowledge, intellectual capacities, practice skills, integrity and professional and ethical values required for safe, accountable and effective practice as a Registered Nurse. To assist in determining if a nursing student has met the required level of competence, NMBI has detailed performance criteria for each domain and relevant indicators which demonstrate if the performance criteria have been met.

Year 2: This level recognises that the undergraduate nursing student is an advanced beginner and has participation and/ or Identification in the provision of care in the practice environment. The undergraduate nursing student needs both the assistance and *close supervision* of the Registered Nurse/ Practitioner Registered with NMBI/ Supervisor while participating in the provision of person-centred nursing. *Close supervision is defined as the presence or close proximity to the undergraduate nursing student while providing delegated nursing care to children/service users/persons and supports family members*. Frequent prompting may be required to support the nursing student in the provision of person-centred nursing and in the identification of its underpinning evidence. The nursing student begins to identify learning needs through discussion with the Preceptor/Associate Preceptor/Supervisor.

## In Year 2, at the end of each practice placement, nursing students have to achieve all domains at participation and/or identification level in line with local HEI policy and procedures.

#### Advanced Beginner

The nursing student demonstrates acceptable performance based on previous experience gained in real clinical situations.

#### Participation

The nursing student becomes a participant rather than an observer with the support of the Preceptor/Supervisor where learning opportunities are identified in partnership.

#### Identification

The nursing student takes more responsibility for their own learning and participation and initiates appropriate action and evaluates the same.

#### NMBI National Competence Assessment Document – Year Two: Six Domains of Competence

#### Registered Year 2: Advanced Beginner Achieved Not Achieved Nurse Signature Domain 1: Professional values and conduct of the nurse competence Knowledge and appreciation of the virtues of caring, compassion, integrity, honesty, respect and empathy as a basis for upholding the professional values of nursing and identity as a nurse. Domain 2: Nursina practice and clinical decision makina competence Knowledge and understanding of the principles of delivering safe and effective nursing care through the adoption of a systematic and problem-solving approach to developing and delivering a person-centred plan of care based on an explicit partnership with the person and their primary carer. Domain 3: Knowledge and cognitive competence Knowledge and understanding of the health continuum, life and behavioural sciences, and their underlying principles that underpin a competence knowledge base for nursing and healthcare practice. Domain 4: Communication and interpersonal competence Knowledge, appreciation and development of empathic communication skills and techniques for effective interpersonal relationships with people and other professionals in healthcare settings. Domain 5: Management and team competence Using management and team competencies in working for the person's wellbeing, recovery, independence and safety through the recognition of the collaborative partnership between the person, family and multidisciplinary healthcare team. Domain 6: Leadership potential and professional scholarship competence Developing professional scholarship through self-directed learning skills, critical questioning/reasoning skills and decision-making skills in nursing and the foundation for lifelong professional education, maintaining competence and career development.

#### (Where the Supervisor is not a Registered Nurse, a Registered Nurse must sign this assessment following a consultation with the Supervisor)

#### NMBI National Competence Assessment Document – Year Two Competence Assessment Interviews Practice Placement: Final Interview

<b>To be completed by the nursing student:</b> Nursing student's review of progress during practice placement (refer to original practice placement learning outcomes and nursing student reflection)				
To be completed by the Preceptor/Associa Preceptor/Associate Preceptor/Supervisor revi practice placement (refer to original practice pl student reflection)	iew of nursing student's progress during			
Competence achieved (Please Circle as Appropriate)				
Yes	No**			
Preceptor/Associate Preceptor/ Supervisor signature*				
Practitioner registered with NMBI signature				
Nursing student signature				
Date				

\*Where the Supervisor is not a Registered Nurse, a Registered Nurse must sign this assessment following a consultation with the Supervisor.

\*\*If no, please indicate the domains which were not achieved. Contact the CPC in line with local HEI policies and procedures.

#### NMBI National Competence Assessment Document – Year Two Competence Assessment Interviews Domains that were not achieved by the Nursing Student in this Practice Placement

Preceptor/Supervisor signature	Date:
Nursing student signature	Date:
CPC/ HEI signature	Date:

# NMHS20680 – PRACTICE PLACEMENT 2 (GENERAL NURSING) SHORT PRACTICE PLACEMENT

ICU/CCU/HDU

BSc in General Nursing NCAD - CASC 2024.

## NMBI National Competence Assessment Document Year Two: Signature Bank Preceptors/Associate Preceptors/ Registered Nurses/Practitioners Registered with NMBI/Supervisors Signature Sheet

All Preceptors/Associate Preceptors/Practitioners Registered with NMBI /Supervisors signing nursing student documentation should insert their details below, as indicated.

Name of Preceptor/Associate Preceptor/Practitioner Registered with NMBI/ Supervisor (Print Name)	Signature	Initials	Practice Placement Area

Completing this grid is a requirement for any professional who is signing or making an entry in the National Competence Assessment Document.

## NMBI National Competence Assessment Document – Year Two Practice Placement Details, Attendance and Reflection Record

Name of practice placement	
Number of weeks in this practice placement	
Type of practice placement	
Name of the health service provider	
Phone number of placement	
Name of CNM	
Name of Preceptor	
Name of Associate Preceptor	
Name of CPC	

#### \*\*NMBI require 4 hours of reflective practice per week

Week 1 - Atte	endance Red	cord					
Date							
Hours of duty							
Nursing student	signature						
Preceptor signa	ture						
Week 1 - Ref	lection Reco	ord					
Date	Structured R	eflection	Theme	•		Hours	
Date	Unstructured	Reflection	Theme	•		Hours	
Reflection completed	Nursing stud	ent signature					

Week 2 - Attendance Re	cord		
Date			
Hours of duty			
Nursing student signature			
Preceptor signature			

Week 2 - R	eflection Record		
Date	Structured Reflection	Theme	Hours
Date	Unstructured Reflection	Theme	Hours
Reflection completed	Nursing student signature	·	

Week 3 - Atte	endance Re	cord						
Date								
Hours of duty								
Nursing student	signature							
Preceptor signat	ure							
Week 3 - Refl	Week 3 - Reflection Record							
Date	Structured R	eflection		Theme	!			Hours
Date	Unstructured	Reflection		Theme				Hours
Reflection completed	Nursing stud	ent signature		1				

## NMBI National Competence Assessment Document Year Two Practice Placement: Self-evaluation of Learning Needs and Expectations

This section is to be completed by the nursing student prior to practice placement, incorporating theory and clinical skills learning to date. The learning plan for practice placement is agreed with Preceptor/Associate Preceptor/Supervisor in accordance with the practice placement learning outcomes. See Appendix1 in Guidelines for the National Competence Assessment Document.

The previous applicable experiences that I bring with me to this practice placement are
The leave is a subscript and an extruction that I have to exhibit a during this prostion.
The learning outcomes and opportunities that I hope to achieve during this practice placement are
Any concerns that I have about this practice placement are
The relevant theoretical and practical learning that I bring to this practice placement are
The relevant theoretical and practical learning that i bring to this practice placement are

## NMBI National Competence Assessment Document – Year Two Competence Assessment Interviews Practice Placement: Preliminary Interview (Must be completed within the first 2 days)

Name of Preceptor/Associate Preceptor/ Supervisor		
To be completed by the Nursing St Learning needs identified by the nursi outcomes)	udent: ng student (refer to practice placement	learning
To be completed by the Preceptor//	Associate Preceptor/ Supervisor:	
Learning plan agreed with Preceptor// (in accordance with the practice place	Associate Preceptor/Supervisor for pracement learning outcomes)	tice placement
		tice placement
		tice placement
		ctice placement
		ctice placement
(in accordance with the practice place		ctice placement
		ctice placement
(in accordance with the practice place Orientation to placement and Practice	ement learning outcomes)	ctice placement
(in accordance with the practice place Orientation to placement and Practice placement learning outcomes	ement learning outcomes) Date:	ctice placement

If the nursing student requires additional learning supports, these must be introduced in a timely manner, as per local HEI policy and procedures.

## NMBI National Competence Assessment Document – Year Two Competence Assessment Interviews (Reflection)

As part of the nursing student's competence assessment, the nursing student is required to complete ONE piece of reflective writing per practice placement regardless of the duration of the placement. The purpose of reflective writing is to demonstrate learning. The reflective writing is to provide one source of evidence relevant to the learning that has been achieved and must be linked to the practice placement learning outcomes in a particular domain. The nursing student should follow the template provided in the national competence assessment document.

\*The nursing student, Preceptor/ CPC/ Link Academic Staff/ Supervisor must ensure that **Children**, **Persons, Service Users or Staff are not identifiable in the reflective writing piece.** 

#### Reflective Practice: Nursing Student Reflection using Gibbs Model of Reflection (1988) Reflection must relate to situations encountered by the nursing student in this practice placement.

Description – What happened?	
Feelings – What were you thinking and feeling?	
reenings – what were you thinking and reening?	

Evaluation - What was good and bad about the experience?
--

Analysis – What sense can you make of the situation?

Conclusion – What else could you have done?

Action plan – If it arose	again.	what would	vou do?
---------------------------	--------	------------	---------

Nursing student signature	Date:	
Preceptor/Associate Preceptor/ Practitioner registered with NMBI/ Supervisor signature	Date:	

## NMBI National Competence Assessment Document – Year Two Competence Assessment Interviews Practice Placement: Progress Notes (Performing at Year 2 Level of Competence)

Preceptor/Associate Preceptor/Supervisor can use this space to write any progress notes they may have on nursing student's development of competencies				
Signature		Date		
		Date		
Signature		Date		
Oises a fama		Data		
Signature		Date		
Signature		Date		

## Six Domains of Competence

NMBI have determined that to practise safely and effectively as a Registered Nurse, a nursing student must demonstrate competence in the following Six Domains of Competence:

- 1. Professional Values and Conduct of the Nurse Competences
- 2. Nursing Practice and Clinical Decision-Making Competences
- 3. Knowledge and Cognitive Competences
- 4. Communication and Interpersonal Competences
- 5. Management and Team Competences
- 6. Leadership Potential and Professional Scholarship Competences

Competence is defined as the attainment of knowledge, intellectual capacities, practice skills, integrity and professional and ethical values required for safe, accountable and effective practice as a Registered Nurse. To assist in determining if a nursing student has met the required level of competence, NMBI has detailed performance criteria for each domain and relevant indicators which demonstrate if the performance criteria have been met.

Year 2: This level recognises that the undergraduate nursing student is an advanced beginner and has participation and/ or Identification in the provision of care in the practice environment. The undergraduate nursing student needs both the assistance and *close supervision* of the Registered Nurse/ Practitioner Registered with NMBI/ Supervisor while participating in the provision of person-centred nursing. *Close supervision is defined as the presence or close proximity to the undergraduate nursing student while providing delegated nursing care to children/service users/persons and supports family members*. Frequent prompting may be required to support the nursing student in the provision of person-centred nursing and in the identification of its underpinning evidence. The nursing student begins to identify learning needs through discussion with the Preceptor/Associate Preceptor/Supervisor.

## In Year 2, at the end of each practice placement, nursing students have to achieve all domains at participation and/or identification level in line with local HEI policy and procedures.

#### Advanced Beginner

The nursing student demonstrates acceptable performance based on previous experience gained in real clinical situations.

#### Participation

The nursing student becomes a participant rather than an observer with the support of the Preceptor/Supervisor where learning opportunities are identified in partnership. **Identification** 

The nursing student takes more responsibility for their own learning and participation and initiates appropriate action and evaluates the same.

#### NMBI National Competence Assessment Document – Year Two: Six Domains of Competence

## Registered Year 2: Advanced Beginner Achieved Not Achieved Nurse Signature Domain 1: Professional values and conduct of the nurse competence Knowledge and appreciation of the virtues of caring, compassion, integrity, honesty, respect and empathy as a basis for upholding the professional values of nursing and identity as a nurse. Domain 2: Nursina practice and clinical decision makina competence Knowledge and understanding of the principles of delivering safe and effective nursing care through the adoption of a systematic and problem-solving approach to developing and delivering a person-centred plan of care based on an explicit partnership with the person and their primary carer. Domain 3: Knowledge and cognitive competence Knowledge and understanding of the health continuum, life and behavioural sciences, and their underlying principles that underpin a competence knowledge base for nursing and healthcare practice. Domain 4: Communication and interpersonal competence Knowledge, appreciation and development of empathic communication skills and techniques for effective interpersonal relationships with people and other professionals in healthcare settings. Domain 5: Management and team competence Using management and team competencies in working for the person's wellbeing, recovery, independence and safety through the recognition of the collaborative partnership between the person, family and multidisciplinary healthcare team. Domain 6: Leadership potential and professional scholarship competence Developing professional scholarship through self-directed learning skills, critical questioning/reasoning skills and decision-making skills in nursing and the foundation for lifelong professional education, maintaining competence and career development.

#### (Where the Supervisor is not a Registered Nurse, a Registered Nurse must sign this assessment following a consultation with the Supervisor)

#### NMBI National Competence Assessment Document – Year Two Competence Assessment Interviews

#### **Practice Placement: Final Interview**

#### To be completed by the nursing student:

Nursing student's review of progress during practice placement (refer to original practice placement learning outcomes and nursing student reflection)

#### To be completed by the Preceptor/ Associate Preceptor/ Supervisor:

Preceptor/Associate Preceptor/Supervisor review of nursing student's progress during practice placement (refer to original practice placement learning outcomes and nursing student reflection)

## Competence achieved (Please Circle as Appropriate)

Yes	No**
Preceptor/Associate Preceptor/ Supervisor signature*	
Practitioner registered with NMBI signature	
Nursing student signature	
Date	

\*Where the Supervisor is not a Registered Nurse, a Registered Nurse must sign this assessment following a consultation with the Supervisor.

\*\*If no, please indicate the domains which were not achieved. Contact the CPC in line with local HEI policies and procedures.

## NMBI National Competence Assessment Document – Year Two Competence Assessment Interviews Domains that were not achieved by the Nursing Student in this Practice Placement

Preceptor/Supervisor signature	Date:
Nursing student signature	Date:
CPC/ HEI signature	Date:

# NMHS20680 – PRACTICE PLACEMENT 2 (GENERAL NURSING) SHORT PRACTICE PLACEMENT

# GENERAL MEDICAL OR GENERAL SURGICAL PLACEMENT 2 WEEKS OR MORE

## NMBI National Competence Assessment Document Year Two: Signature Bank Preceptors/Associate Preceptors/ Registered Nurses/Practitioners Registered with NMBI/Supervisors Signature Sheet

All Preceptors/Associate Preceptors/Practitioners Registered with NMBI /Supervisors signing nursing student documentation should insert their details below, as indicated.

Name of Preceptor/Associate Preceptor/Practitioner Registered with NMBI/ Supervisor (Print Name)	Signature	Practice Placement Area

Completing this grid is a requirement for any professional who is signing or making an entry in the National Competence Assessment Document.

## NMBI National Competence Assessment Document Year Two Practice Placement Details, Attendance and Reflection Record

Name of practice placement	
Number of weeks in this practice placement	
Type of practice placement	
Name of the health service provider	
Phone number of placement	
Name of CNM	
Name of Preceptor	
Name of Associate Preceptor	
Name of CPC	

#### \*\*NMBI require 4 hours of reflective practice per week

Week 1 - Attendance Record									
Date									
Hours of duty									
Nursing student signature									
Preceptor signature									
Week 1 - Reflection Record									
Date	Structured Reflection			Theme	•			Hours	
Date	Unstructured Reflection			Theme Hours		Hours			
Reflection completed	Nursing student signature								

Week 2 - Attendance Record					
Date					
Hours of duty					
Nursing student signature					
Preceptor signature					

Week 2 - Reflection Record					
Date	Structured Reflection	Theme	Hours		
Date	Unstructured Reflection	Theme	Hours		
Reflection completed	Nursing student signature	·			

Week 3 - Attendance Record								
Date								
Hours of duty								
Nursing student signature								
Preceptor signature								
Week 3 - Reflection Record								
Date	Structured Reflection			Theme	!		ł	Hours
Date	Unstructured Reflection			Theme	!		H	Hours
Reflection completed	Nursing student signature							

#### NMBI National Competence Assessment Document Year Two Practice Placement: Self-evaluation of Learning Needs and Expectations

This section is to be completed by the nursing student prior to practice placement, incorporating theory and clinical skills learning to date. The learning plan for practice placement is agreed with Preceptor/Associate Preceptor/Supervisor in accordance with the practice placement learning outcomes. See Appendix1 in Guidelines for the National Competence Assessment Document.

The previous applicable experiences that I bring with me to this practice placement are
The learning outcomes and opportunities that I hope to achieve during this practice placement are
Any concerns that I have about this practice placement are
The relevant theoretical and practical learning that I bring to this practice placement are

NMBI National Competence Assessment Document – Year Two
Competence Assessment Interviews
Practice Placement: Preliminary Interview
(Must be completed within the first 2 days)

Name of Preceptor/Associate Preceptor/ Supervisor

To be completed by the Nursing Student:

Learning needs identified by the nursing student (refer to practice placement learning outcomes)

To be completed by the Preceptor/Associate Preceptor/ Supervisor:

Learning plan agreed with Preceptor/Associate Preceptor/Supervisor for practice placement (in accordance with the practice placement learning outcomes)

Orientation to placement and Practice placement learning outcomes	Date:
Nursing student signature	Date:
Preceptor/Associate Preceptor/ Supervisor signature	Date:
Proposed date for final interview	

If the nursing student requires additional learning supports, these must be introduced in a timely manner, as per local HEI policy and procedures.

## NMBI National Competence Assessment Document – Year Two Competence Assessment Interviews (Reflection)

As part of the nursing student's competence assessment, the nursing student is required to complete ONE piece of reflective writing per practice placement regardless of the duration of the placement. The purpose of reflective writing is to demonstrate learning. The reflective writing is to provide one source of evidence relevant to the learning that has been achieved and must be linked to the practice placement learning outcomes in a particular domain. The nursing student should follow the template provided in the national competence assessment document.

\*The nursing student, Preceptor/ CPC/ Link Academic Staff/ Supervisor must ensure that **Children**, **Persons, Service Users or Staff are not identifiable in the reflective writing piece.** 

#### Reflective Practice: Nursing Student Reflection using Gibbs Model of Reflection (1988) Reflection must relate to situations encountered by the nursing student in this practice placement.

Description – What happened?	
Feelings – What were you thinking and feeling?	
reenings – what were you thinking and reening?	

	Evaluation -	What was good	and bad about the	experience?
--	--------------	---------------	-------------------	-------------

Analysis – What sense can you make of the situation?

Conclusion – What else could you have done?

Action plan – If it arose	again.	what would	vou do?
---------------------------	--------	------------	---------

Nursing student signature	Date:	
Preceptor/Associate Preceptor/ Practitioner registered with NMBI/ Supervisor signature	Date:	

## NMBI National Competence Assessment Document – Year Two Competence Assessment Interviews Practice Placement: Progress Notes (Performing at Year 2 Level of Competence)

Preceptor/Asso they may have	Preceptor/Associate Preceptor/Supervisor can use this space to write any progress notes they may have on nursing student's development of competencies					
Signatura		Dete				
Signature		Date				
Signature		Date				
Signature		Date				
Signature		Date				

## Six Domains of Competence

NMBI have determined that to practise safely and effectively as a Registered Nurse, a nursing student must demonstrate competence in the following Six Domains of Competence:

- 1. Professional Values and Conduct of the Nurse Competences
- 2. Nursing Practice and Clinical Decision-Making Competences
- 3. Knowledge and Cognitive Competences
- 4. Communication and Interpersonal Competences
- 5. Management and Team Competences
- 6. Leadership Potential and Professional Scholarship Competences

Competence is defined as the attainment of knowledge, intellectual capacities, practice skills, integrity and professional and ethical values required for safe, accountable and effective practice as a Registered Nurse. To assist in determining if a nursing student has met the required level of competence, NMBI has detailed performance criteria for each domain and relevant indicators which demonstrate if the performance criteria have been met.

Year 2: This level recognises that the undergraduate nursing student is an advanced beginner and has participation and/ or Identification in the provision of care in the practice environment. The undergraduate nursing student needs both the assistance and *close supervision* of the Registered Nurse/ Practitioner Registered with NMBI/ Supervisor while participating in the provision of person-centred nursing. *Close supervision is defined as the presence or close proximity to the undergraduate nursing student while providing delegated nursing care to children/service users/persons and supports family members*. Frequent prompting may be required to support the nursing student in the provision of person-centred nursing and in the identification of its underpinning evidence. The nursing student begins to identify learning needs through discussion with the Preceptor/Associate Preceptor/Supervisor.

## In Year 2, at the end of each practice placement, nursing students have to achieve all domains at participation and/or identification level in line with local HEI policy and procedures.

#### Advanced Beginner

The nursing student demonstrates acceptable performance based on previous experience gained in real clinical situations.

#### Participation

The nursing student becomes a participant rather than an observer with the support of the Preceptor/Supervisor where learning opportunities are identified in partnership. **Identification** 

The nursing student takes more responsibility for their own learning and participation and initiates appropriate action and evaluates the same.

## NMBI National Competence Assessment Document – Year Two: Six Domains of Competence

## (Where the Supervisor is not a Registered Nurse, a Registered Nurse must sign this assessment following a consultation with the Supervisor)

Year 2: Advanced Beginner	Achieved	Not Achieved	Registered Nurse Signature
<b>Domain 1: Professional values and conduct of the nurse competence</b> Knowledge and appreciation of the virtues of caring, compassion, integrity, honesty, respect and empathy as a basis for upholding the professional values of nursing and identity as a nurse.			
<b>Domain 2: Nursing practice and clinical decision making competence</b> Knowledge and understanding of the principles of delivering safe and effective nursing care through the adoption of a systematic and problem-solving approach to developing and delivering a person-centred plan of care based on an explicit partnership with the person and their primary carer.			
<b>Domain 3: Knowledge and cognitive competence</b> Knowledge and understanding of the health continuum, life and behavioural sciences, and their underlying principles that underpin a competence knowledge base for nursing and healthcare practice.			
<b>Domain 4: Communication and interpersonal competence</b> Knowledge, appreciation and development of empathic communication skills and techniques for effective interpersonal relationships with people and other professionals in healthcare settings.			
<b>Domain 5: Management and team competence</b> Using management and team competencies in working for the person's wellbeing, recovery, independence and safety through the recognition of the collaborative partnership between the person, family and multidisciplinary healthcare team.			
<b>Domain 6: Leadership potential and professional scholarship competence</b> Developing professional scholarship through self-directed learning skills, critical questioning/reasoning skills and decision-making skills in nursing and the foundation for lifelong professional education, maintaining competence and career development.			

#### NMBI National Competence Assessment Document – Year Two Competence Assessment Interviews

#### **Practice Placement: Final Interview**

#### To be completed by the nursing student:

Nursing student's review of progress during practice placement (refer to original practice placement learning outcomes and nursing student reflection)

#### To be completed by the Preceptor/ Associate Preceptor/ Supervisor:

Preceptor/Associate Preceptor/Supervisor review of nursing student's progress during practice placement (refer to original practice placement learning outcomes and nursing student reflection)

## Competence achieved (Please Circle as Appropriate)

Yes	No*
Preceptor/Associate Preceptor/ Supervisor signature**	
Practitioner registered with NMBI signature	
Nursing student signature	
Date	

\*\*Where the Supervisor is not a Registered Nurse, a Registered Nurse must sign this assessment following a consultation with the Supervisor.

\*If no, please indicate the domains which were not achieved. Contact the CPC in line with local HEI policies and procedures.

## NMBI National Competence Assessment Document – Year Two Competence Assessment Interviews Domains that were not achieved by the Nursing Student in this Practice Placement

Preceptor/Supervisor signature	Date:
Nursing student signature	Date:
CPC/ HEI signature	Date:

# NMHS20680 – PRACTICE PLACEMENT 2 (GENERAL NURSING) SHORT PRACTICE PLACEMENT

# GENERAL MEDICAL OR GENERAL SURGICAL PLACEMENT 2 WEEKS OR MORE

## NMBI National Competence Assessment Document Year Two: Signature Bank Preceptors/Associate Preceptors/ Registered Nurses/Practitioners Registered with NMBI/Supervisors Signature Sheet

All Preceptors/Associate Preceptors/Practitioners Registered with NMBI /Supervisors signing nursing student documentation should insert their details below, as indicated.

Name of Preceptor/Associate Preceptor/Practitioner Registered with NMBI/ Supervisor (Print Name)	Signature	Practice Placement Area

Completing this grid is a requirement for any professional who is signing or making an entry in the National Competence Assessment Document.

## NMBI National Competence Assessment Document – Year Two Practice Placement Details, Attendance and Reflection Record

Name of practice placement	
Number of weeks in this practice placement	
Type of practice placement	
Name of the health service provider	
Phone number of placement	
Name of CNM	
Name of Preceptor	
Name of Associate Preceptor	
Name of CPC	

#### \*\*NMBI require 4 hours of reflective practice per week

Week 1 - Attendance Record								
Date								
Hours of duty								
Nursing student	signature							
Preceptor signat	signature							
Week 1 - Refle	Week 1 - Reflection Record							
Date	Structured R	uctured Reflection		Theme			Hours	
Date	Unstructured	ctured Reflection Theme		Hours		Hours		
Reflection completed	Nursing stuc	lent signature		·			1	

Week 2 - Attendance Re	cord		
Date			
Hours of duty			
Nursing student signature			
Preceptor signature			

Week 2 - R	eflection Record		
Date	Structured Reflection	Theme	Hours
Date	Unstructured Reflection	Theme	Hours
Reflection completed	Nursing student signature	·	

Week 3 - Attendance Record							
Date							
Hours of duty							
Nursing student	signature						
Preceptor signature							
Week 3 - Reflection Record							
Date	Structured Reflection			Theme		Hours	
Date	Unstructured Reflection			Theme		Hours	
Reflection completed	Nursing stud	ent signature					

## NMBI National Competence Assessment Document Year Two Practice Placement: Self-evaluation of Learning Needs and Expectations

This section is to be completed by the nursing student prior to practice placement, incorporating theory and clinical skills learning to date. The learning plan for practice placement is agreed with Preceptor/Associate Preceptor/Supervisor in accordance with the practice placement learning outcomes. See Appendix1 in Guidelines for the National Competence Assessment Document.

The previous applicable experiences that I bring with me to this practice placement are
The learning outcomes and opportunities that I hope to achieve during this practice placement are
Any concerns that I have about this practice placement are
The relevant theoretical and practical learning that I bring to this practice placement are

#### NMBI National Competence Assessment Document Year Two Competence Assessment Interviews Practice Placement: Preliminary Interview (Must be completed within the first 2 days)

		ayoj			
Name of Preceptor/Associate Preceptor/ Supervisor					
<b>To be completed by the Nursing Student:</b> Learning needs identified by the nursing student (refer to practice placement learning outcomes)					
To be completed by the Preceptor/	Associate Preceptor/ Superviso	or:			
Learning plan agreed with Preceptor/	Associate Preceptor/Supervisor f				
(in accordance with the practice plac	ement learning outcomes)				
Orientation to placement and Practice		Date:			
placement learning outcomes					
Nursing student signature		Date:			
Preceptor/Associate Preceptor/		Date:			
Supervisor signature Proposed date for final interview					

If the nursing student requires additional learning supports, these must be introduced in a timely manner, as per local HEI policy and procedures.

## NMBI National Competence Assessment Document Year Two Competence Assessment Interviews (Reflection)

As part of the nursing student's competence assessment, the nursing student is required to complete ONE piece of reflective writing per practice placement regardless of the duration of the placement. The purpose of reflective writing is to demonstrate learning. The reflective writing is to provide one source of evidence relevant to the learning that has been achieved and must be linked to the practice placement learning outcomes in a particular domain. The nursing student should follow the template provided in the national competence assessment document.

\*The nursing student, Preceptor/ CPC/ Link Academic Staff/ Supervisor must ensure that **Children**, **Persons, Service Users or Staff are not identifiable in the reflective writing piece.** 

#### Reflective Practice: Nursing Student Reflection using Gibbs Model of Reflection (1988) Reflection must relate to situations encountered by the nursing student in this practice placement.

Description – What happened?				
Feelings – What were you thinking and feeling?				

	Evaluation -	What was good	and bad about the	experience?
--	--------------	---------------	-------------------	-------------

Analysis – What sense can you make of the situation?

Conclusion – What else could you have done?

Action plan – If it arose	again.	what would	vou do?
---------------------------	--------	------------	---------

Nursing student signature	Date:	
Preceptor/Associate Preceptor/ Practitioner registered with NMBI/ Supervisor signature	Date:	

### NMBI National Competence Assessment Document Year Two Competence Assessment Interviews Practice Placement: Progress Notes (Performing at Year 2 Level of Competence)

Preceptor/Associate Preceptor/Supervisor can use this space to write any progress notes they may have on nursing student's development of competencies			
Signature	Da	ate	
Signature	Da	ate	
Signature	Da	ate	
Signature		ate	
Signature		alt	

### Six Domains of Competence

NMBI have determined that to practice safely and effectively as a Registered Nurse, a nursing student must demonstrate competence in the following Six Domains of Competence:

- 1. Professional Values and Conduct of the Nurse Competences
- 2. Nursing Practice and Clinical Decision-Making Competences
- 3. Knowledge and Cognitive Competences
- 4. Communication and Interpersonal Competences
- 5. Management and Team Competences
- 6. Leadership Potential and Professional Scholarship Competences

Competence is defined as the attainment of knowledge, intellectual capacities, practice skills, integrity and professional and ethical values required for safe, accountable and effective practice as a Registered Nurse. To assist in determining if a nursing student has met the required level of competence, NMBI has detailed performance criteria for each domain and relevant indicators which demonstrate if the performance criteria have been met.

Year 2: This level recognises that the undergraduate nursing student is an advanced beginner and has participation and/ or Identification in the provision of care in the practice environment. The undergraduate nursing student needs both the assistance and *close supervision* of the Registered Nurse/ Practitioner Registered with NMBI/ Supervisor while participating in the provision of person-centred nursing. *Close supervision is defined as the presence or close proximity to the undergraduate nursing student while providing delegated nursing care to children/service users/persons and supports family members*. Frequent prompting may be required to support the nursing student in the provision of person-centred nursing and in the identification of its underpinning evidence. The nursing student begins to identify learning needs through discussion with the Preceptor/Associate Preceptor/Supervisor.

# In Year 2, at the end of each practice placement, nursing students have to achieve all domains at participation and/or identification level in line with local HEI policy and procedures.

#### Advanced Beginner

The nursing student demonstrates acceptable performance based on previous experience gained in real clinical situations.

#### Participation

The nursing student becomes a participant rather than an observer with the support of the Preceptor/Supervisor where learning opportunities are identified in partnership.

#### Identification

The nursing student takes more responsibility for their own learning and participation and initiates appropriate action and evaluates the same.

# NMBI National Competence Assessment Document – Year Two: Six Domains of Competence

### (Where the Supervisor is not a Registered Nurse, a Registered Nurse must sign this assessment following a consultation with the Supervisor)

Year 2: Advanced Beginner	Achieved	Not Achieved	Registered Nurse Signature
<b>Domain 1: Professional values and conduct of the nurse competence</b> Knowledge and appreciation of the virtues of caring, compassion, integrity, honesty, respect and empathy as a basis for upholding the professional values of nursing and identity as a nurse.			
<b>Domain 2: Nursing practice and clinical decision making competence</b> Knowledge and understanding of the principles of delivering safe and effective nursing care through the adoption of a systematic and problem-solving approach to developing and delivering a person-centred plan of care based on an explicit partnership with the person and their primary carer.			
<b>Domain 3: Knowledge and cognitive competence</b> Knowledge and understanding of the health continuum, life and behavioural sciences, and their underlying principles that underpin a competence knowledge base for nursing and healthcare practice.			
<b>Domain 4: Communication and interpersonal competence</b> Knowledge, appreciation and development of empathic communication skills and techniques for effective interpersonal relationships with people and other professionals in healthcare settings.			
<b>Domain 5: Management and team competence</b> Using management and team competencies in working for the person's wellbeing, recovery, independence and safety through the recognition of the collaborative partnership between the person, family and multidisciplinary healthcare team.			
<b>Domain 6: Leadership potential and professional scholarship competence</b> Developing professional scholarship through self-directed learning skills, critical questioning/reasoning skills and decision-making skills in nursing and the foundation for lifelong professional education, maintaining competence and career development.			

### NMBI National Competence Assessment Document – Year Two Competence Assessment Interviews

### **Practice Placement: Final Interview**

#### To be completed by the nursing student:

Nursing student's review of progress during practice placement (refer to original practice placement learning outcomes and nursing student reflection)

#### To be completed by the Preceptor/ Associate Preceptor/ Supervisor:

Preceptor/Associate Preceptor/Supervisor review of nursing student's progress during practice placement (refer to original practice placement learning outcomes and nursing student reflection)

## Competence achieved (Please Circle as Appropriate)

Yes	No*
Preceptor/Associate Preceptor/ Supervisor signature**	
Practitioner registered with NMBI signature	
Nursing student signature	
Date	

\*\*Where the Supervisor is not a Registered Nurse, a Registered Nurse must sign this assessment following a consultation with the Supervisor.

\*If no, please indicate the domains which were not achieved. Contact the CPC in line with local HEI policies and procedures.

### NMBI National Competence Assessment Document – Year Two Competence Assessment Interviews Domains that were not achieved by the Nursing Student in this Practice Placement

Preceptor/Supervisor signature	Date:
Nursing student signature	Date:
CPC/ HEI signature	Date:

# APPENDICES



# Programme Requirements for Progression and Description of Outcomes for Supernumerary Clinical Modules

BSc General Nursing BSc Mental Health Nursing BSc Midwifery BSc Children's & General Nursing

# **Programme Derogations**

Derogations are implemented to ensure that the domains/ performance indicators in the National Competence Assessment Document (NCAD) or principles /assessment criteria in the Midwifery Competence Assessment Tool (MCAT) of progression within clinical supernumerary modules are met. Derogation describes where a module or programme is granted formal exemption from the University Academic Regulations. Approval of derogations is granted by the University Undergraduate Programme Board.

# **Derogation 1**

All clinical modules in each year of the three nursing programmes and midwifery programme must be passed before the student can progress to the next year of the programme.

## **Derogation 2**

In addition to passing all the clinical modules of a particular year, students are required to complete all of the clinical time for that year, before they can progress to the next year of the programme.

**Note:** Upon completing any outstanding clinical time for a module, students must immediately present their time sheets, confirming completion of this time, to the School of Nursing Midwifery and Health Systems Practice Placement Allocations Office. The student should keep a copy of the time sheet as proof of submission. Failure to submit the completed time sheet will result in the student being unable to progress to the next year of the programme.

### **Derogation 3**

In Stages 2, 3, &4, a student who fails a supernumerary clinical practice module having had three attempts will be ineligible to continue in that nursing or midwifery programme.

# Description of Outcomes for Supernumerary Clinical Modules

Outcome	Description
Pass (P)	National Competence Assessment Document (NCAD) Domains /Performance Indicators have been achieved. A Pass (P) grade is awarded.
	Midwifery Competence Assessment Tool (MCAT) Principles / Assessment Criteria have been achieved A Pass (P) grade is awarded.
	<b>Derogation Requirement:</b> Students are required to complete all of the clinical time for that year before they can progress to the next year of the programme.
Incomplete (IM)	National Competence Assessment Document Domains/Performance Indicators have not been achieved, as the student cannot be assessed due to insufficient time in the clinical area, and the student has no extenuating circumstances. An 'Incomplete' (IM) grade is awarded.
	Midwifery Competence Assessment Tool Principles/ Assessment Criteria have not been achieved, as the student cannot be assessed due to insufficient time in the clinical area, and the student has no extenuating circumstances. An 'Incomplete' (IM) grade is awarded.
	<ul> <li>Remediation Strategy:</li> <li>Students will be given only <u>one</u> opportunity to attend a practice placement to achieve outstanding performance indicators in the NCAD or assessment criteria in MCAT. This re-scheduled time is considered part of the first attempt.</li> </ul>
	<ul> <li>Normally the time required to complete the clinical assessment will be equivalent to the outstanding time for that practice placement.</li> <li>If the performance indicators in the NCAD or assessment criteria in the MCAT are not completed during this one opportunity, due to absenteeism, the CPC will contact the UCD personal tutor. The case will be reviewed, and a plan of action will be put in place with the involvement of the Practice Placement Allocations Office.</li> <li>The Incomplete (IM) will only become a Pass (P) when all NCAD performance indicators or MCAT assessment criteria have been</li> </ul>
	achieved. <b>Derogation Requirement:</b> Students are required to complete all of the clinical time for that year before they can progress to the next year of the programme

Incomplete Extenuating Circumstance (IX)	National Competence Assessment Document Domains/PerformanceIndicators have not been achieved due to extenuating circumstances.An 'Incomplete with Extenuating' (IX) grade is awarded based on arecommendation from the Extenuating Circumstances Committee.Midwifery Competence Assessment Tool (MCAT)Principles/Assessment Criteria have not been achieved due toextenuating circumstances. An 'Incomplete with Extenuating' (IX) gradeis awarded based on a recommendation from the ExtenuatingCircumstances Committee.
	<ul> <li>Remediation Strategy:</li> <li>The student is required to undertake a supplemental practice placement which is considered as part of the first attempt. This provides an opportunity to complete the unattained/incomplete performance criteria in the NCAD or assessment criteria in the MCAT</li> <li>The supplemental practice placement duration may vary to meet the needs of individual students.</li> <li>The IX grade will only become a Pass (P) when all performance indicators in the NCAD or assessment criteria in the MCAT have been achieved.</li> <li>Derogation Requirement: Students are required to complete all of the clinical time for that year before they can progress to the next year of the programme.</li> </ul>
Fail(F) on1 <sup>st</sup> attempt	National Competence Assessment Document Domains /Performance Indicators have not been achieved on the repeat. A Fail grade is awarded. Midwifery Competence Assessment Tool Principles/Assessment
	Criteria have not been achieved on the repeat. A Fail grade is awarded.
	<ul> <li>Remediation strategy for Second Attempt <ul> <li>The student is required to undertake a repeat practice placement.</li> <li>The student is required to focus on the unattained standards from the1<sup>st</sup> clinical placement(original).</li> <li>The duration of the repeat practice placement is 4 weeks. If the original practice placement was less <i>than four weeks the</i> repeat is the same duration as the original practice placement.</li> <li>The outcome grade for the 2<sup>nd</sup> attempt will be presented at the next available examination board.</li> </ul> </li> <li>Derogation Requirement: Students are required to complete all of the clinical time for that year before they can progress to the next year of the programme.</li> </ul>

Fail Repeat (FR) on 2 <sup>nd</sup> attempt	<ul> <li>National Competence Assessment Document Domains / Performance Indicators have not been achieved on the repeat. A Fail grade is awarded.</li> <li>Remediation Strategy for Third Attempt <ul> <li>The student is required to undertake a repeat clinical placement.</li> <li>The student is required to complete a new NCAD and must achieve all performance criteria of that assessment or the student is required to complete a new NCAD and must achieve all assessment criteria of that assessment.</li> <li>The duration of the repeat Practice placement is the same as the1<sup>st</sup>(original) practice placement.</li> <li>The outcome grade for the 3<sup>rd</sup> attempt will be presented at the next available examination board.</li> </ul> </li> <li>Derogation Requirement: Students are required to complete all of the clinical time for that year before they can progress to the next year of the programme.</li> </ul>
Fail (F) repeat	<ul> <li>A fail grade is awarded if the National Competence Assessment</li></ul>
on 3 <sup>rd</sup> attempt	Document Domains /Performance Indicators. A Fail grade is awarded. <li>The student is required to undertake a repeat practice placement.</li> <li>The student is required to focus on the unattained NCAD performance indicators from the previous practice placement.</li> <li>The duration of the repeat practice placement is 4 weeks. If the original practice placement was less <i>than four weeks</i> the repeat is the same duration as the original practice placement.</li> <li>The outcome grade will be presented at the next available examination board. As per the progression derogation, a student who fails the 3<sup>rd</sup> attempt a supernumerary practice placement module will be in eligible to continue in that nursing or midwifery programme.</li> <li>Derogation Requirement: Students are required to complete all of the clinical time for that year before they can progress to the next year of the programme.</li>

No Grade (NM)	Failure to attend and/or present a completed National Competence Assessment Document to the UCD personal tutor, with no evidence of extenuating circumstances
	Failure to attend and/or present a completed Midwifery Competence Assessment Tool to the UCD personal tutor, with no evidence of extenuating circumstances.
	<ul> <li>Remediation Strategy:</li> <li>No Grade is treated the same as a fail grade and considered as a clinical attempt.</li> <li>The student is required to repeat the clinical module.</li> </ul>



Protocol for BSc Nursing and Midwifery Students Wishing to Avail of Compassionate Leave Whilst on Supernumerary Practice Placement and Internship Placement BSc General Nursing BSc Mental Health Nursing BSc Midwifery BSc Children's & General Nursing

UCD School of Nursing, Midwifery and Health Systems (UCD SNMHS), and the clinical partner sites, aim to support nursing and midwifery students who need to avail of compassionate leave while on clinical placement. Compassionate leave is granted at the **discretion** of the UCD SNMHS and the healthcare institution. Students can also contact their UCD personal tutor and/or student advisor, chaplain, programme and/or stage coordinators to avail of additional UCD support.

### **Supernumerary Practice Placement**

- 1. Students on supernumerary clinical placement must request Compassionate Leave from their Clinical Placement Co-ordinator (CPC). If the student cannot contact the CPC then link in with their UCD personal tutor.
- 2. Students on supernumerary practice placement may be granted: Up to a maximum of **three** working days on the death of an immediate relative (for example, father, mother, brother, sister, mother-in-law, father-in-law, grandparent, aunt, uncle, niece or nephew) on the death of a spouse/partner or child, the maximum number of days may be increased to **five** consecutive days.
- 3. If the period of Compassionate Leave impacts on the student's ability to successfully complete their practice placement, then the student must complete any outstanding clinical time as per UCD SNMHS guidelines.
- 4. If the period of Compassionate Leave impacts on the student's ability to successfully meet their minimum hours for NMBI registration requirements for the programme, then the student must make up enough of the hours to meet NMBI minimum registration hours.

### Internship Practice Placement

The students on internship placement must follow the local hospital/guideline on compassionate leave, which may differ from this protocol.

Student may need to refer to UCD Policies:

- Extenuating Circumstances:
- Late Submission of Course Work
- Leave of Absence



# Protocol on Non-Compliance with Absence Reporting **Procedure While on Supernumerary Practice Placement**

### Introduction

Practice placements are an integral part of the BSc (Nursing) and the BSc (Midwifery) degree programmes. They are a mandatory requirement in order to ensure that each student meets the Nursing and Midwifery Board of Ireland (NMBI) minimum registration requirements in respect of clinical instruction and the academic requirements of the programme. Full attendance is mandatory on all practice placements. This protocol outlines the procedure to be followed in if a student fails to follow the process in the host organization for reporting absence(s) from a practice placement.

### **Procedure**

Each health care partner has its local protocol regarding reporting absences which students are informed of either at hospital orientation or through ARC. If a student has not complied with the absence reporting procedure while on supernumerary clinical placement this constitutes a disciplinary matter and the following measures should be implemented.

### Step 1

On receiving notification from the health care partner that a student has not complied with the absence reporting procedure while on supernumerary clinical placement, the UCD personal tutor should advise the student of the importance of adhering to absence reporting procedures in the host organisation. The UCD personal tutor should also inform the relevant UCD SNMHS Programme Director who will inform the Programme Office where the absence will be recorded.

### Step 2

If the student does not comply with the absence reporting procedure while on supernumerary clinical placement on a second occasion, the Programme Director will write to the student informing them of the importance of complying with absence reporting procedures and that any further breaches will be referred to the Associate Dean for Undergraduate Programmes. The Programme Director informs the Programme Office where the absence will be recorded.

# Step 3

If the student does not comply with the absence reporting procedure while on supernumerary clinical placement on a third occasion, the Associate Dean for Undergraduate Programmes will meet with the student to discuss and advise the student that their continuation on the programmes will be brought to the UCD SNMHS Governing Board for consideration. The student will also be advised that they will be offered an opportunity to write to the Chair of the Governing Board with any information that they wish to have taken into account.

The following policies have informed this protocol:

- UCD Code of Conduct for Students
- UCD Academic Regulations
- UCD Fitness to Practice and Continuation



## Protocol on The Presentation National Clinical Assessment Document (NCAD) / Midwifery Competency Assessment Tool (MCAT) To UCD Personal Tutors BSc General Nursing

BSc General Nursing BSc Mental Health Nursing BSc Midwifery BSc Children's & General Nursing

All students undertaking Undergraduate Nursing programmes are required to present the NCAD or Midwifery student are required to present MCAD to UCD personal tutors in UCD School of Nursing, Midwifery & Health Systems following completion of practice placements. It is the student's responsibility to ensure that they have their performance indicators signed within 2 weeks of completing their practice placement. Students will be given the specific date to present their documentation to their personal tutor at the beginning of each semester in which a practice placement takes place.

The results of clinical modules will then be entered for either Autunm, Spring or Summer Timester, at the programme examination boards in UCD, with one of the following outcomes:

Outcome	Description
Pass (P)	Domains / Performance Indicators in NCAD or Principles / Assessment Criteria in MCAT have been achieved.
Incomplete (IM)	Incomplete (IM) Must Pass (temporary)- the student has not satisfactorily completed a 'must pass' component of a practice assessment and on in module repeat for that component was not available.
	Domains /Performance Indicators in NCAD or Principles /Assessment Criteria in MCAT have not been achieved, as the student cannot be assessed due to insufficient time in the clinical area, and the student has no extenuating circumstances.
	The incomplete assessment will only become a Pass (P) once overall domains/ performance indicators in NACD or principles/assessment criteria in MCAT have been achieved. The student is required to complete outstanding clinical time before completion of the stage.
Fail (F)	Domains /Performance Indicators in NCAD or Principles /Assessment Criteria in MCAT have not been achieved during the practice placement.

Extenuating Circumstances (IX)	Domains/ Performance Indicators in the NCAD or Principles/ Assessment Criteria in MCAT have not been achieved due to extenuating circumstances. An 'Incomplete with Extenuating' (IX) grade is awarded based on a recommendation from the Extenuating Circumstances Committee.
Absent (ABS)	Failure to attend and/or present a completed NCAD/MCAT assessment document to the UCD personal tutor, with no evidence of extenuating circumstances. NCAD or MCAT submitted did not merit a grade (e.g. performance indicators or assessment criteria are not signed appropriately or missing signatures in signature bank)
No Grade (NG)	ABS and NG is treated as a fail grade and a clinical attempt. The student will need to undertake a repeat placement which is a second and final attempt and will incur a repeat fee.

Presentation of the NCAD/ MCAT to the UCD personal tutor is **compulsory** and failure to attend during the designated timeframe will normally result in an NG outcome. It is worth noting that this will have implications for student progression and may incur a repeat fee. If the student is unable to attend due to extenuating circumstances, they should adhere to the current extenuating circumstances policy. Completed application forms should be presented to the SNMHS Office, with evidence of these extenuating circumstances, either before, or normally no later than 3 days after the designated day.

### Programme Requirements for Progression to The Next Stage/Year of the Programme

All students must complete their outstanding clinical time and immediately present their time sheets, confirming completion of this time, to the Practice Placement Allocations Officer. The student should keep a copy of the time sheet as proof of submission. Failure to submit the completed time sheet may result in the student being unable to progress into the next stage of their programme.



# Staff Guidelines for Responding to Clinical or Academic Issues Raised by UCD BSc or Higher Diploma Nursing and Midwifery Student(s)

These guidelines outline the principles and procedures agreed by UCD School of Nursing, Midwifery and Health Systems (UCD SNMHS) and partner hospitals to direct how issues raised in a service or institution and which pertain more properly to the other, should be addressed. Students may raise concerns, or make allegations, the nature of which dictates that the primary responsibility for addressing the issues raised, more properly resides with either the academic institution or the clinical service. These may be students' concerns and issues related but not limited to healthcare recipient safety, allegations against clinical or UCD SNMHS staff, allegations of poor clinical practice or general allegations against the partner hospital or UCD SNMHS.

## **Principles of Communication**

- Safety of the healthcare recipient and student welfare are always the primary considerations.
- Upon notification of a concern, it is the responsibility of either the UCD SNMHS or the clinical service to ensure that the concern is communicated in a timely manner to the appropriate personnel at the appropriate managerial level.
- Formal complaints against another person will require adherence to the relevant university or hospital protocol.
- A feedback loop will ensure that the person who raises a concern or issue is informed as appropriate of the outcome in relation to the raised issues.

# Issues Raised with UCD SNMHS Personnel but Primarily Residing with Clinical Service

- When a member of UCD SNMHS staff receives information from a student or group of students who raise concerns, they will:
  - draw the student(s) attention to these guidelines and
  - follow appropriate communication lines within UCDSNMHS
- The Clinical Placement Coordinator (CPC), Clinical Nurse or Midwife Manager (CNM), Practice Development Coordinator, CNM 3 or the Director of the Centre for Nurse Education (CNE)/Centre of Midwifery Education (CMC), Director of Nursing DON/Acting Director of Nursing (ADON) or Midwifery or Director of Midwifery or Acting Director of Midwifery (ADOM), as appropriate, will be notified by telephone at the earliest opportunity with details of the nature and full extent of the issues or concerns raised by the student(s).
- The Director of Nursing or Director of Midwifery and the Practice Development Coordinator/CNM 3 or the Director of the CNE will agree procedures as to how major concerns will be investigated and addressed.
- The Practice Development Coordinator/CNM 3 or the Director of CNE will dialogue and agree a course of action with the Associate Dean for Undergraduate Programmes, Undergraduate Director of Clinical Studies and Programme Director of the UCD SNMHS with information about the steps being taken, including the policies, guidelines or protocols governing the response. The relevant policy, guideline or

protocol will inform next steps.

• At intervals, and at the conclusion of all processes, the Director of Nursing or Midwifery and Head of the UCD SNMHS will be kept informed of progress and outcomes by their own staff involved in the process.

# Issues Raised with Clinical Service Personnel but Primarily Residing with UCD SNMHS

- When a member of Clinical Service staff receives information from a student or group of students that raises concerns, they will:
  - draw the student(s) attention to these guidelines and
  - follow appropriate communication lines within the Clinical Service
- The UCD Programme Director, UCD Personal Tutor, Undergraduate Director of Clinical Studies, Associate Dean of undergraduate studies, will be notified by telephone at the earliest opportunity with details of the nature and full extent of the issues or concerns raised by the student(s).
- The Head of the UCD SNMHS and Associate Dean for Undergraduate Programmes will agree procedures as to how concerns will be investigated and addressed.
- The appropriate in-service policies and procedures for addressing the issue or concern will then be initiated. The relevant policy will inform next steps.
- At intervals, and at the conclusion of all processes, the Head of the UCD School of Nursing, Midwifery and Health Systems and the Director of Nursing or Director of Midwifery will be kept informed of progress and outcomes.

# This Protocol Pertains to The Following Events:



a) When a supernumerary student is having significant difficulties in meeting performance indicators in the National Clinical Assessment Document (NCAD) or assessment criteria in the Midwifery Competence Assessment Tool (MCAT) during a practice placement

# b) When a supernumerary student is unsuccessful in their practice placement assessment

BSc General Nursing BSc Mental Health Nursing BSc Midwifery BSc Children's & General Nursing

### **Distinction in Progression Requirements**

- Stage/Year 2, 3 and 4 students are entitled to three attempts in a supernumerary practice placement (module) and are then ineligible to continue in that nursing or midwifery programme.
- This protocol reflects these pathways for progression.

The following actions should occur to assist the student in meeting the required performance indicators in the NCAD or principals/assessment/criteria in the MCAT assessment while on any individual supernumerary placement. They are sub- divided into sections reflecting sequential steps commencing at the mid interview/ intermediate interview, that outline all processes until the repeat and final opportunity for the student.

**Note**: If students finalise the completion of their NCAD/ MCAT documents before their practice placement period is completed and if subsequently, a serious performance or professional issue is identified during the remainder of the placement period, then the original successful NCAD/MCAT module outcome will be rescinded i.e. the pass grade will become a Fail Grade and a repeat placement with a new NCAD/MCAT will be required.

### Step 1 – Mid Interview 'Learning Plan' NCAD Intermediate Interview 'Learning Plan' MCAT

- If the student is having significant difficulties in achieving domains/performance indicators in the NCAD or principles/ assessment criteria in the MCAT it is vital that these difficulties are identified as early as possible in order to allow time for improvement within that practice placement period.
- As soon as significant difficulties in meeting domains/performance indicators in the NCAD or principles/assessment criteria in the MCAT are identified they should be formally addressed with the student. The preceptor will prepare a plan to support the student to address the domains/performance indicators in the NCAD or principles/assessment criteria in the MCAT that require improvement during the remaining weeks of that placement. The student may contact their UCD Personal tutor for support as soon as there are difficulties in meeting domains/ performance indicators in the NCAD or principles/assessment criteria in the MCAT.

- A mid interview learning plan (NCAD) / intermediate learning plan (MCAT) is developed with the student. In this plan detailed notes of the students' learning needs and the proposed actions to address these needs are made. This learning plan should be written in the NCAD/MCAT.
- The UCD personal tutor may attend this interview.
- Students experiencing significant difficulties on practice placements where amid interview (NCAD) / intermediate learning plan (MCAT) is not scheduled (practice placements of 3 weeks and less) must have a formal mid interview (NCAD) / intermediate learning plan (MCAT) organised. The steps pertaining to a formal Mid Interview 'Learning Plan' (NCAD) / Intermediate Learning Plan (MCAT) will apply. An additional intermediate form is available in the appendix NCAD/ MCAT document. Otherwise, the student can request this form from the CPC or UCD SNMHS Office.
- The CPC will support this student throughout the practice placement and focus on their learning needs. They will also contact and inform the UCD personal tutor of the specific issues raised. The student is advised to contact their UCD personal tutor for additional support if they have not already done so.
- It is advisable that the preceptor document any further meetings/observations with this student in the period between the mid / intermediate and final interview. This can be documented briefly giving dates and a brief description of the support offered and this too should be documented at the end of the Mid Interview Learning Plan / Intermediate Learning Plan.

### **Step 2 - Final Meeting NCAD Final Interview MCAT**

- Subsequent to the final meeting, if the student has not met the required domains/ performance indicators in the NCAD or principles / assessment criteria in the MCAT for that placement, the preceptor will inform the CPC who will in turn in form the UCD personal tutor by e-mail.
- The CPC may be present for the final meeting if requested by the student or preceptor or UCD personal tutor.
- The UCD personal tutor may attend this interview.
- A record of the ways in which the student has not met the domains/ performance indicators in the NCAD or principles/ assessment criteria in the MCAT will be documented in detail by the preceptor in the final interview outcome sheet in the NCAD/MCAT.
- Students can prepare for step 3. A copy of the 'Final Learning Plan' is included in the appendix of the NACD/MCAT. Students should consider doing some preparatory work on their learning needs prior to the 'Final Learning Plan' meeting.

# Step 3 - Implementing a 'Final Learning Plan' Following an 'Unsuccessful' Practice Placement<sup>1</sup>

- The student, CPC, UCD personal tutor/ nominee and preceptor<sup>2</sup> will arrange to meet (if possible, by the end of the practice placement but normally within two weeks of the end of the practice placement).
- The purpose of this meeting is to discuss with the student their learning needs and draw up a 'Final Learning Plan' that will guide and support them in their subsequent clinical learning. (These documents are available from the UCD SNMHS Office).

<sup>1</sup> The 'Final Learning Plan' replaces the original 'Action Plan'. The wording was changed to reflect the emphasis on

supporting the students' clinical learning in both subsequent and repeat clinical replacement <sup>2</sup> In some cases, the preceptor may not be available to be present. In which cases, another representative from the clinical placement can be present. The learning plan can be devised drawing on the documentation supplied by the preceptor in the final meeting.

This 'Final Learning Plan' will identify the student's learning needs and guide them in areas that require further development during both their subsequent and repeat practice placements.

- During the final learning plan meeting the UCD personal tutor should advise the student of the following important considerations which should be documented as actions in the final learning plan.
- In the case of the 'repeat' practice placement, it is mandatory that the student presents their 'final learning plan' to their new preceptor so that they can avail of the required support.
- The subsequent practice placement is not always the 'repeat practice placement'. However, in order for the student to maximise the benefits of their learning plan and improve their practice learning outcomes in both the medium and long term, they are expected to discuss their learning needs (as outlined in the Learning Plan) with their next preceptor in their subsequent practice placement. The UCD Personal Tutor should emphasise that the domains of competence are pertinent across all practice placements / assessments. It should also be emphasised that the opportunity to receive early support from a preceptor is in the best interest of the student.

• The 'Final Learning Plan' will be agreed and duplicated so that the student,

CPC & UCD Personal Tutor retains a copy.

### Step 4 - Presentation to The UCD Personal Tutor: NCAD/MCAT

- The student presents this NCAD/MCAT to their personal tutor at the designated date for presentation of the clinical assessment documentation. The student must also contact the UCD SNMHS Practice Placement Allocations Office (PPAO) to submit the details of subsequent clinical placement requirements. Contact the PPAO through the UCD SNMHS website, <u>ucd.ie/nmhs/studentlife/howyouwilllearn/practiceplacement/</u>
- The 'Fail grade' is recorded at the next available examination board.
- The student is offered a repeat supernumerary practice placement. The duration of a 2<sup>nd</sup> attempt practice placement will normally be of 4 weeks duration unless the duration of the original placement was less than 4 weeks. In which case, the duration of the practice placement will be the same duration as the original practice placement. The duration of the repeat practice placement will have been documented in the final learning plan.
- The repeat clinical module will incur a repeat fee.

### Step 5 - Repeat Practice Placement: 2<sup>nd</sup> Attempt at The Practice Placement

- The student is offered a 2<sup>nd</sup> attempt at the practice placement /clinical module with a new NCAD / MCAT.
- The duration of a 2<sup>nd</sup> attempt practice placement will normally be of 4 weeks duration unless the duration of the original placement was of less than 4 weeks, in which case, the duration of the attempted supernumerary practice placement will be of the same duration as the original placement.
- The agreed length of the practice placement is documented in the learning plan. The personal tutor is required to inform UCD SNMHS PPAO via email if the requirement for a repeat practice placement and its duration. As early as is convenient on the 2<sup>nd</sup> attempt at practice placement, the student and new preceptor will hold a preliminary interview/initial interview with the student.
- The CPC may attend this meeting. During this meeting the student must present the 'Final Learning Plan' to their new preceptor, outlining their documented

learning needs and the areas in which the student requires additional support. The mid interview (NCAD) / intermediate interview (MCAT) initiates the same protocol as step 1 if the student is having significant difficulties.

 If a student does not meet the required domains / performance indicators in the NCAD or principles/ assessment criteria in the MCAT in this repeat practice placement, the final meeting follows the same protocol as outlined in step 2.

# Step 6 - Implementing a 'Final Learning Plan' after a 2<sup>nd</sup> 'Unsuccessful' Practice Placement

• Step 3 is followed with the following exception in relation to the duration of the repeat placement\*.

\*A supernumerary practice placement (3<sup>rd</sup> attempt) requires a new NCAD/MCAT and is of the same duration as the original practice placement (i.e. a 6-week original practice placement will be a 6 week repeat placement)<sup>3</sup>.

### Step 7 - Presentation to The UCD Personal Tutor: NCAD/MCAT

The student presents this NCAD/MCAT to their personal tutor on an agreed date. The student must contact the UCD SNMHS PPAO through the UCD SNMHS website, <u>ucd.ie/nmhs/studentlife/howyouwilllearn/practiceplacement/</u> to submit the details of subsequent practice placement requirements.

- The 'grade' is presented at the next available examination board.
- The student with a fail grade will be offered a 3<sup>rd</sup> attempt at the practice placement/ clinical module.
- A new NCAD/MCAT is required and the duration of the practice placement is the same as the original practice placement (i.e. an original 8-week practice placement will be an 8 week repeat placement). The duration of the *repeat* practice placement will have been documented in the final learning plan.
- The repeat practice placement will incur a repeat fee.

### Step 8 - Repeat Clinical Placement Final and 3rd Attempt

- The student is offered a third and final opportunity to repeat the practice placement/ clinical module.
- As early as is convenient on practice placement, the student, CPC and new preceptor will hold a preliminary interview / initial interview with the student<sup>4</sup>.
- During this meeting the student must present the 'Final Learning Plan' to their new preceptor, outlining their documented learning needs and the areas in which the student requires additional support.
- The mid interview /initial interview initiates the same protocol as step 1 if the student is having significant difficulties. This is the student's final opportunity in the practice placement/clinical module. The UCD personal tutor/UCD nominee in their supportive role shall engage with the student at a convenient time soon after the mid interview/intermediate interview.
- If a student does not meet the required domains /performance criteria in the NCAD or principles/ assessment criteria in the MCAT in a repeat practice placement, the final meeting follows the same protocol as outlined in step 2.

<sup>3</sup> Students can contact the UCD SNMHS Office to organise the collection of a new NCAD/MCAT.
 <sup>4</sup> In an exceptional circumstance that a CPC cannot attend the preliminary interview of a practice placement that is the student's final opportunity, the UCD Personal Tutor/UCD nominee will be informed of this and will attend.

- Presentation of NCAD/MCAT to the personal tutor is mandatory.
- A student being unsuccessful in this third 'final' repeat attempt, will be considered ineligible to continue in the nursing/midwifery programme.
- No subsequent attempt can be considered except with written agreement of Director of Nursing/Midwifery of the Allied Healthcare Providers and through application to the Taught Governing Board.

### Final Learning Plan Following an unsuccessful practice assessment

The UCD Personal Tutor is responsible for bringing the 'Final Learning Plan' document to the meeting and ensure all parts are completed.

0	Stage 1
	Stage 2
	Stage 3
0	Stage 4.5 (C&G)
0	Internship
0	HDNS

### Part 1: Unsuccessful practice assessment details

### Part 2: Learning Plan

Purpose: To clearly outline the student's learning needs and outline actions which will guide the student in their clinical learning and highlight support required from their preceptor on their repeat practice placements. Additional learning plan template sheets can be obtained from the UCD SNMHS office or CASC webpage if required.

Guidelines for Students on the use of the Learning Plan			
Subsequent practice placement that is not the	Domains of competence are pertinent in all practice placements/assessments. Students should maximise the benefits of this learning plan to improve practice learning outcomes and therefore should discuss these learning needs with their next preceptor.	Discussed with student (Please tick)	
placement	This learning plan must be presented to the preceptor in the preliminary interview of the repeat practice assessment so that support can be availed of.	Discussed with student (Please tick)	

Learning Needs	Actions/Supports	Related Domains and Performance Indicators

Learning Needs	Actions/Supports	Related Domains and Performance Indicators

Learning Needs	Actions/Supports	Related Domains and Performance Indicators

# Part 3: Follow Up Plan

Repeat Clinical Placement Details			
Repeat Practice Placement Duration	UCD Academic Advisor to inform the Practice Placement Allocations Office of the details of the repeat practice placement including the duration.		
Practice Assessment Documentation	The student must contact the SNMHS Office for a new NCAD.		
Learning Plan reviewed on the preliminary meeting of the repeat placement		<ul><li>Preceptor</li><li>Student</li></ul>	

## Additional Comments:

	Block Capitals	Signature	
Student:			
Preceptor:			
UCD Personal Tutor:			
CPC:			
Date:			

# Process for additional attempt at student practice placement when unsuccessful in the defined number of attempts as outlined in the Derogation Framework

The outlined process applies to students in the following Undergraduate and Higher Diploma Programmes:

- BSc General Nursing
- BSc Mental Health Nursing
- BSc Children's and General Nursing
- BSc Midwifery
- Higher Diploma in Mental Health Nursing
- Higher Diploma in Children's Nursing
- Higher Diploma in Midwifery

### Context

The purpose of this document is to outline the process to be followed where a student has been unsuccessful in the defined number of clinical placements and wishes to apply for an additional attempt.

### **Practice Placements**

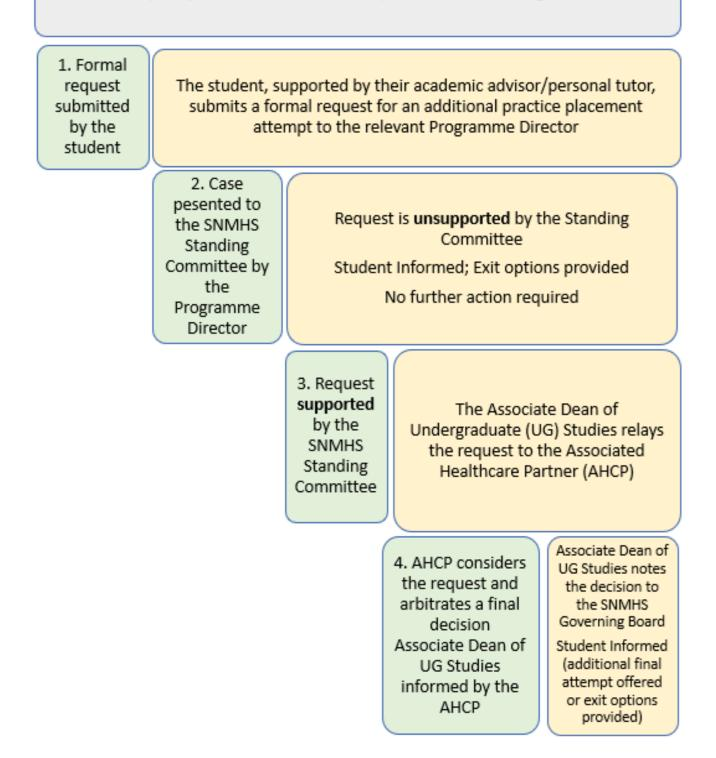
**Stage 1:** A student who fails a supernumerary practice placement module having had four attempts will be ineligible to continue in that nursing or midwifery programme.

**Stage 2:** Derogation 3 - A student who fails a supernumerary practice placement module having had three attempts will be ineligible to continue in that nursing or midwifery programme.

**Stage 3:** Derogation 3 - A student who fails a supernumerary practice placement module having had three attempts will be ineligible to continue in that nursing or midwifery programme.

**Stage 4 Supernumerary:** Derogation 3 - A student who fails a supernumerary practice placement module having had three attempts will be ineligible to continue in that nursing or midwifery programme **Stage 4 Internship and Higher Diploma:** A student who fails an internship clinical placement in Stage four/Higher Diploma clinical placement having had two attempts will be ineligible to continue in that nursing or midwifery programme. No subsequent attempt can be considered except through an application to the UCD SNMHS Governing Board and the Director of Nursing/Midwifery.

A student who is unsuccessful in a practice placement assessment and is seeking a further attempt beyond the number of attempts noted in the derogation framework



Ratified by the Local Joint Working Group: [17/10/2024]

#### UCD School of Nursing, Midwifery and Health Systems



# Undergraduate students: overview of supports and policies for managing student health and wellbeing.

The purpose of this document is to provide an overview of the management of undergraduate student health and wellbeing related topics and concerns.

The term *undergraduate student health and wellbeing* is a broad term that encompasses a broad range of topics and issues. Management of these are dealt with through a range of policies and supports and or on an individual case by case basis. Concerns about the health of a student may be raised by students themselves, staff of Associated Health Care Providers, staff of UCD or others.

### Protecting the health and wellbeing of undergraduate students

### **Vaccinations Programmes**

Each of the principle hospital's, to whom the students are randomly allocated for the duration of their programmes, own Occupational Health Department offer the students the HSE recommended vaccinations programmes in order to protect the students and the patients they come into contact with during practice placements.

The Practice Placement Allocations Office (PPAO) liaise with each hospitals Occupational Health Department to administer the appointments for these vaccination programmes.

PPAO also administer the HSE nationally recommended Covid-19 processes, the aim of which is to reduce the risk of emergence/re-emergence of, and to support the management of Covid-19 in Associated Health Care Provider sites.

### Health and wellbeing concerns

In general, students are advised to seek medical help if they have a concern about their personal health and wellbeing. When a student's health and wellbeing concern is raised in most cases it can be addressed and resolved by reaching agreement with the student on recommended actions. This may include a recommendation to access and or a referral to any of the following services and supports. This list is indicative only, and not an exhaustive list of potential supports.

· The students GP or other existing supports that the student already engages

- with.  $\cdot$  UCD Health and Safety. Information available  $\underline{here}$
- The UCD Student Health Service. Information available here
- · UCD Student Counselling Service. Information available here
- $\cdot$  Associated Health Care Provider's Occupational Health Service.
- · Associated Health Care Provider's Employee Assistance Programme.
- · Emergency Services (999 or 112).
- · Emergency Department or Rapid Injury Unit.
- · Student Advisors. Information available here
- · UCD Access and Lifelong Learning. Information available here
- · UCD Equality, Diversity and Inclusion Dignity & Respect Support Service. Information
- available here · UCD Students' Union Sabbatical Officers. Information available here
- · UCD Student Mental Health and Wellbeing Policy. Information available here
- · UCD Chaplaincy. Information available here

### January 2023 Monitoring Oversight Group

· Healthy UCD. Information available here

· UCD James Joyce Library Life Skills Collection. Information available here

- · Extenuating Circumstances Policy. Information available here
- · Leave of Absence Policy. Information available here
- · Exit Award Policy. Information available from the SNMHS Office.

#### Concerns about a student fitness to continue to study on their Programme

In some situations, a concern may arise about a student's behaviour, capacity, welfare or wellbeing to the extent that their fitness to continue in study is a cause for concern. Concerns of this nature are managed through *UCD Fitness to Continue in Study Policy and Procedures* available <u>here</u>. It is supported by the SNMHS Programme *Fitness to Practise Statement* available <u>here</u>. The *UCD Fitness to Continue in Study Process Map* is available <u>here</u>. It provided an overview of the process and personal responsible.