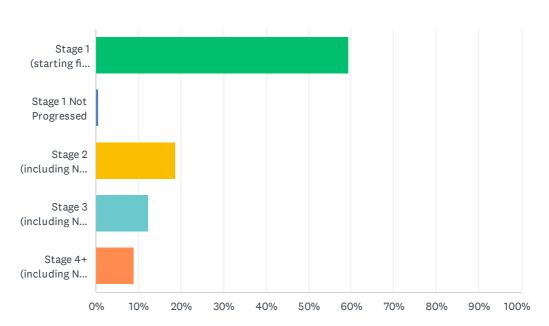
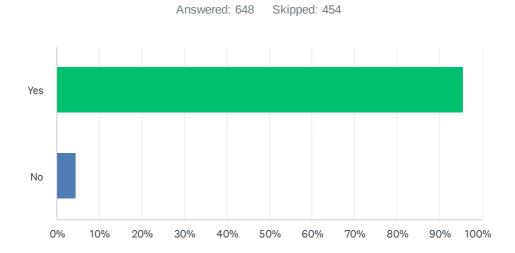
Q1 What stage are you in?

Answered: 1,102 Skipped: 0



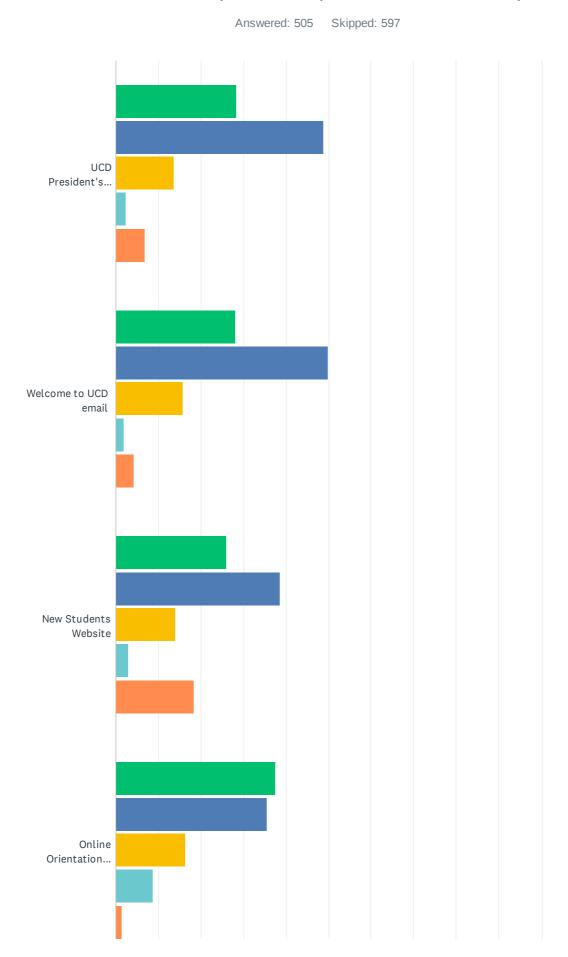
ANSWER CHOICES	RESPONSES	
Stage 1 (starting first year)	59.53%	656
Stage 1 Not Progressed	0.54%	6
Stage 2 (including Not Progressed)	18.69%	206
Stage 3 (including Not Progressed)	12.34%	136
Stage 4+ (including Not Progressed)	8.89%	98
TOTAL		1,102

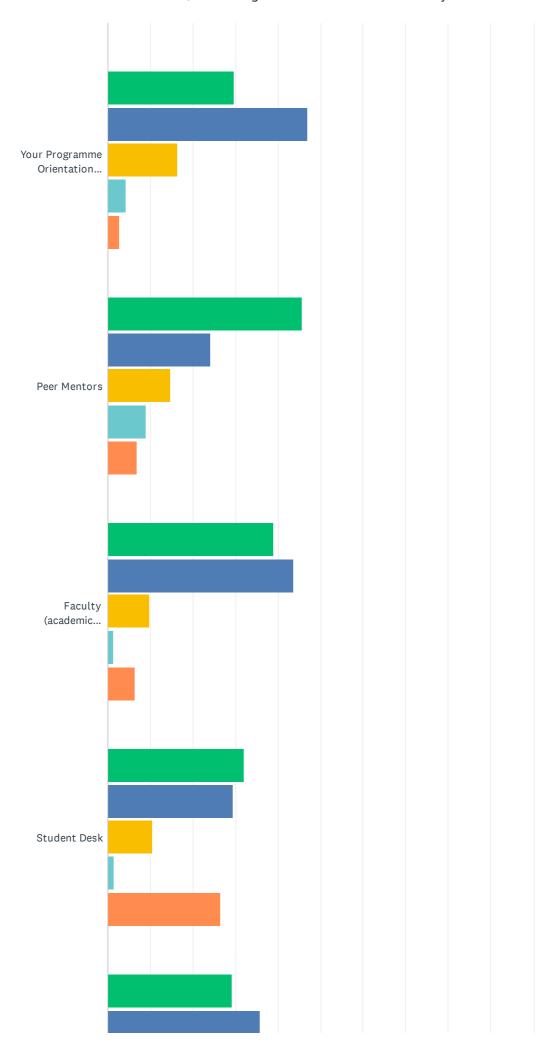
Q2 Did you attend or complete at least 1 Orientation activity?

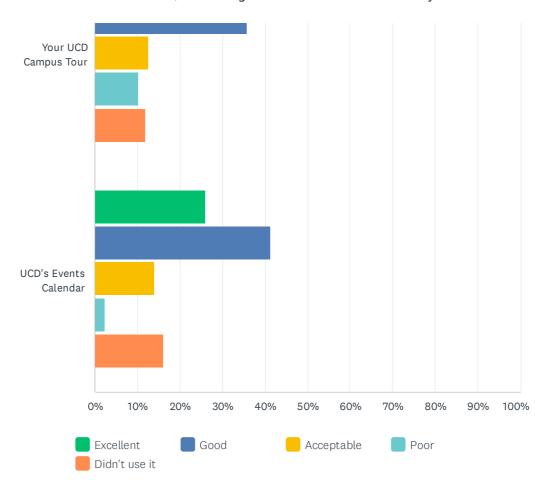


ANSWER CHOICES	RESPONSES	
Yes	95.52%	619
No	4.48%	29
TOTAL		648

Q3 How would you rate your experience of the following during Orientation?(links will open in a new window)

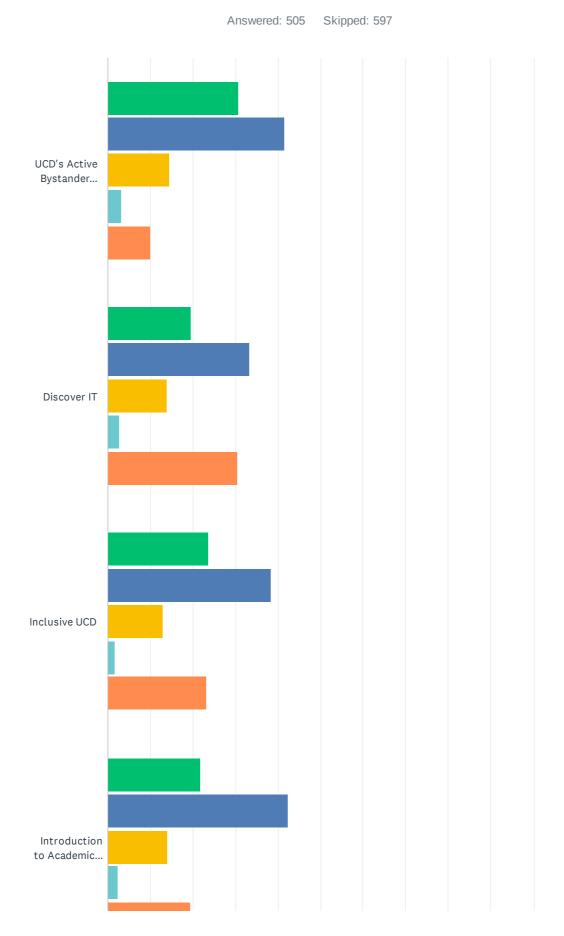


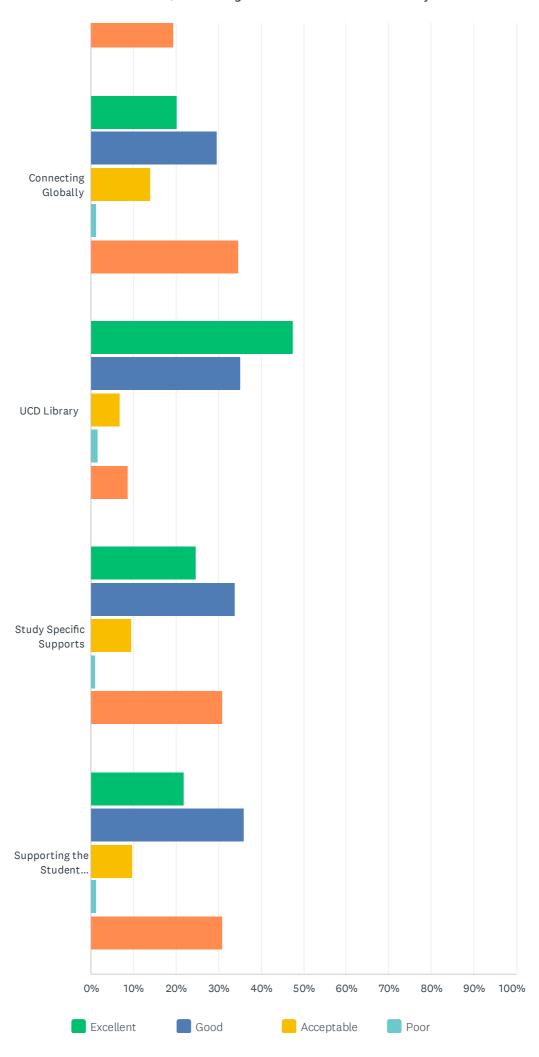




	EXCELLENT	GOOD	ACCEPTABLE	POOR	DIDN'T USE IT	TOTAL
UCD President's Welcome	28.32% 143	48.91% 247	13.66% 69	2.38% 12	6.73% 34	505
Welcome to UCD email	28.12% 142	49.90% 252	15.84% 80	1.98% 10	4.16% 21	505
New Students Website	25.94% 131	38.61% 195	14.06% 71	2.97% 15	18.42% 93	505
Online Orientation Timetables	37.62% 190	35.64% 180	16.44% 83	8.71% 44	1.58% 8	505
Your Programme Orientation events introducing your specific course	29.70% 150	46.93% 237	16.44% 83	4.16% 21	2.77% 14	505
Peer Mentors	45.54% 230	24.16% 122	14.65% 74	8.91% 45	6.73% 34	505
Faculty (academic staff)	39.01% 197	43.76% 221	9.70%	1.19%	6.34%	505
Student Desk	32.08% 162	29.50% 149	10.50% 53	1.58%	26.34% 133	505
Your UCD Campus Tour	29.31% 148	35.84% 181	12.67% 64	10.30% 52	11.88% 60	505
UCD's Events Calendar	25.94% 131	41.39% 209	14.06% 71	2.38%	16.24% 82	505

Q4 Introduction to UCD is a Brightspace module designed to introduce you to the UCD Community and explain our support systems. How would you rate the following?

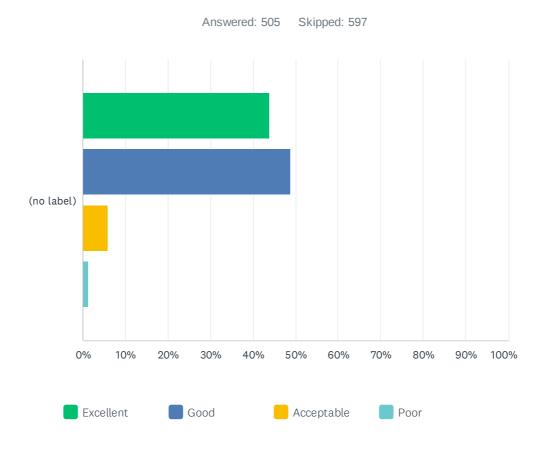






	EXCELLENT	GOOD	ACCEPTABLE	POOR	DIDN'T USE IT	TOTAL
UCD's Active Bystander Programme	30.69%	41.58%	14.46%	3.17%	10.10%	
	155	210	73	16	51	505
Discover IT	19.60%	33.27%	13.86%	2.77%	30.50%	
	99	168	70	14	154	505
Inclusive UCD	23.56%	38.42%	13.07%	1.78%	23.17%	
	119	194	66	9	117	505
Introduction to Academic Integrity	21.78%	42.38%	14.06%	2.38%	19.41%	
	110	214	71	12	98	505
Connecting Globally	20.20%	29.70%	14.06%	1.19%	34.85%	
	102	150	71	6	176	505
UCD Library	47.52%	35.25%	6.73%	1.78%	8.71%	
•	240	178	34	9	44	505
Study Specific Supports	24.75%	33.86%	9.50%	0.99%	30.89%	
	125	171	48	5	156	505
Supporting the Student Experience	21.98%	36.04%	9.90%	1.19%	30.89%	
	111	182	50	6	156	505

Q5 Overall, how would you rate the Welcome you received during all the Orientation activities?



	EXCELLENT	GOOD	ACCEPTABLE	POOR	TOTAL	WEIGHTED AVERAGE	
(no label)	43.96% 222	48.91% 247	5.94% 30	1.19% 6	505		1.64

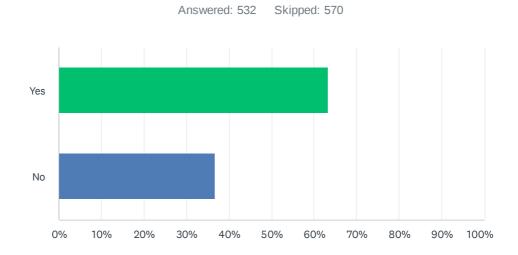
Q6 What was the best part of Orientation for you?

Answered: 316 Skipped: 786

Q7 Please comment on one or two things that you think could be improved upon for next year.

Answered: 249 Skipped: 853

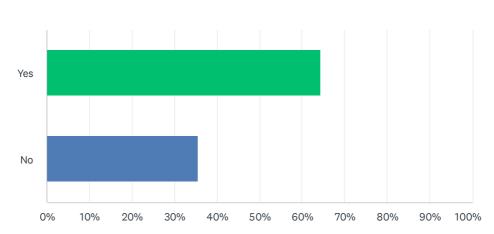
Q8 Did you have any contact with your Peer Mentor before you arrived on campus?



ANSWER CHOICES	RESPONSES	
Yes	63.35%	337
No	36.65%	195
TOTAL		532

Q9 Did you attend the Sports Expo?

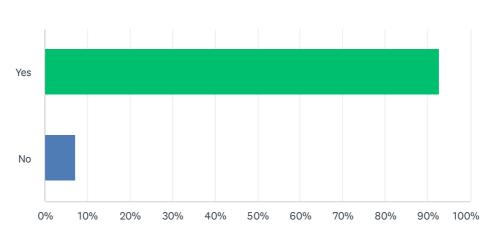




ANSWER CHOICES	RESPONSES	
Yes	64.47%	343
No	35.53%	189
TOTAL		532

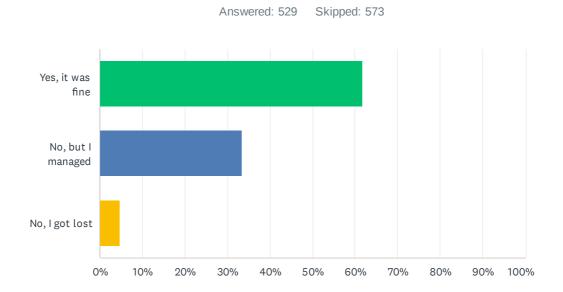
Q10 Did you attend Freshers' Week?





ANSWER CHOICES	RESPONSES	
Yes	92.67%	493
No	7.33%	39
TOTAL		532

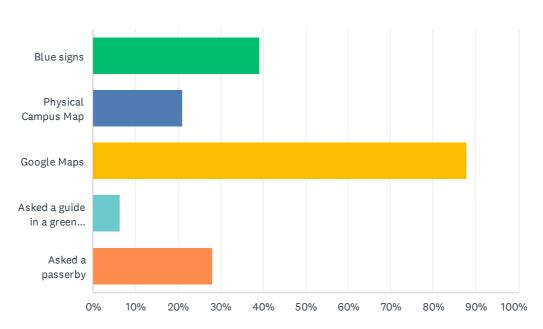
Q11 Did you find it easy to find your way around campus?



ANSWER CHOICES	RESPONSES	
Yes, it was fine	61.81%	327
No, but I managed	33.46%	177
No, I got lost	4.73%	25
TOTAL		529

Q12 Which of the following did you use to find your way around campus?(Tick all that apply)



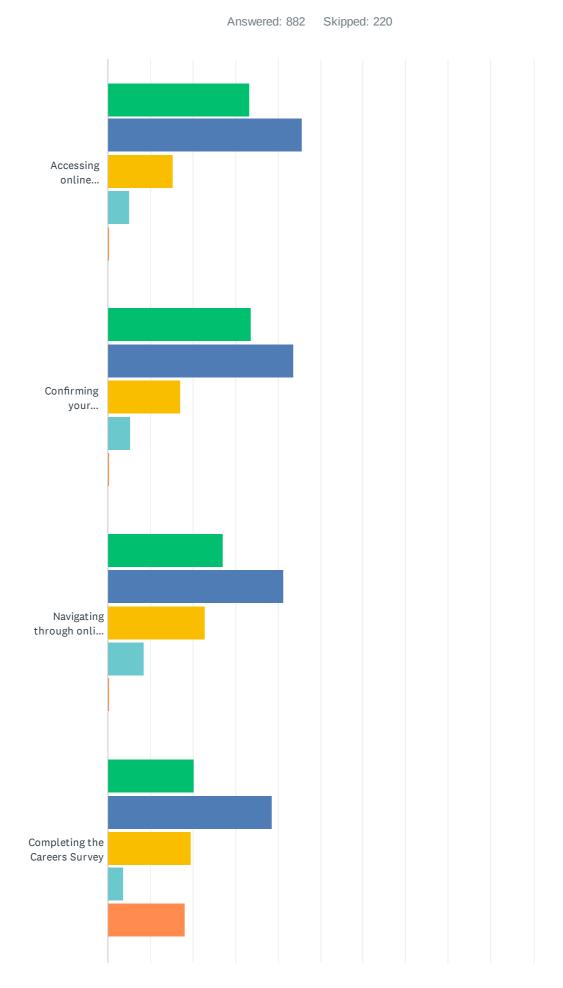


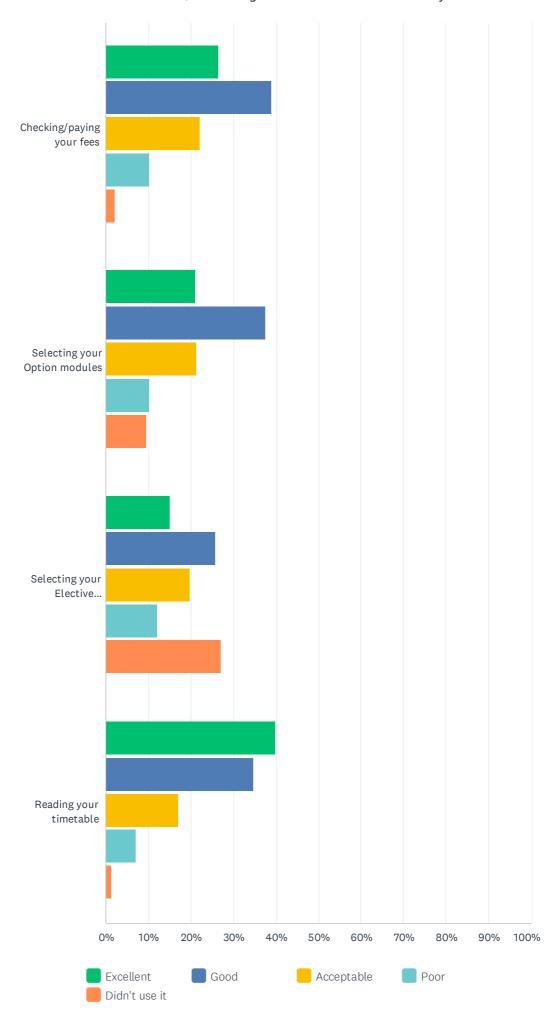
ANSWER CHOICES	RESPONSES	
Blue signs	39.31%	204
Physical Campus Map	21.19%	110
Google Maps	87.86%	456
Asked a guide in a green t-shirt	6.36%	33
Asked a passerby	28.13%	146
Total Respondents: 519		

Q13 Any other comments?

Answered: 22 Skipped: 1,080

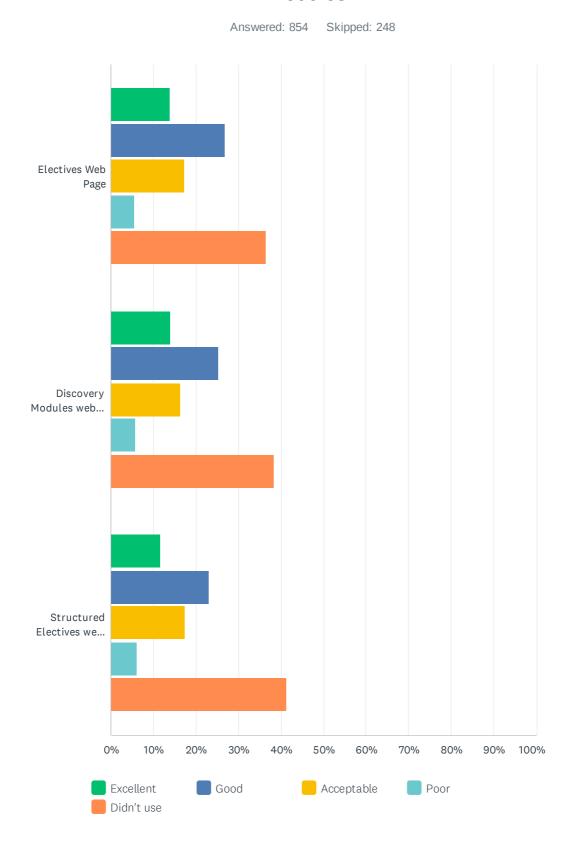
Q14 How did you find the following aspects of online registration?





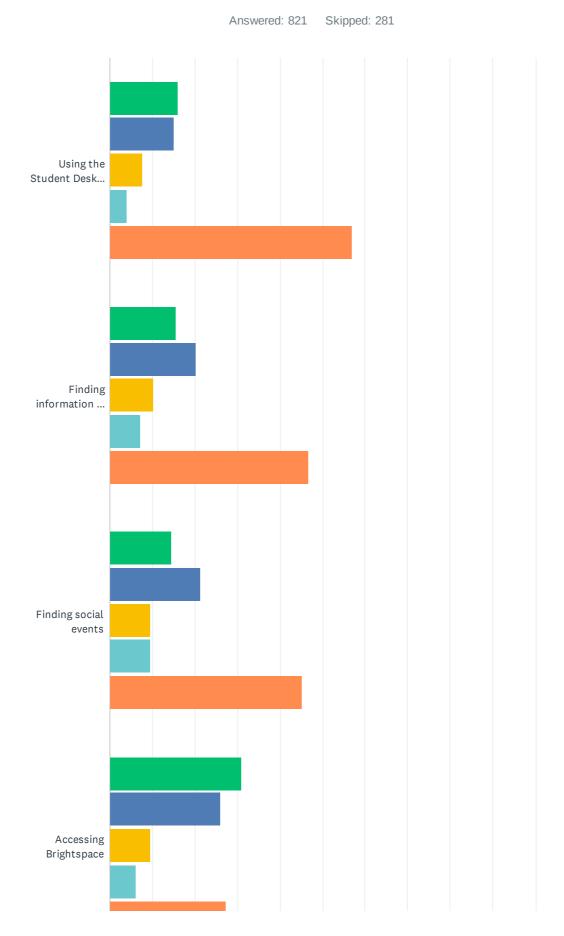
	EXCELLENT	GOOD	ACCEPTABLE	POOR	DIDN'T USE IT	TOTAL
Accessing online registration	33.33%	45.69%	15.42%	5.10%	0.45%	
	294	403	136	45	4	882
Confirming your registration online	33.67%	43.65%	17.01%	5.33%	0.34%	
	297	385	150	47	3	882
Navigating through online registration	27.10%	41.27%	22.79%	8.50%	0.34%	
	239	364	201	75	3	882
Completing the Careers Survey	20.18%	38.55%	19.61%	3.63%	18.03%	
	178	340	173	32	159	882
Checking/paying your fees	26.42%	39.12%	22.22%	10.20%	2.04%	
	233	345	196	90	18	882
Selecting your Option modules	21.20%	37.53%	21.32%	10.32%	9.64%	
	187	331	188	91	85	882
Selecting your Elective modules	15.08%	25.85%	19.84%	12.24%	26.98%	
	133	228	175	108	238	882
Reading your timetable	39.80%	34.69%	17.12%	7.14%	1.25%	
	351	306	151	63	11	882

Q15 Please rate the following sources of information about Elective Modules

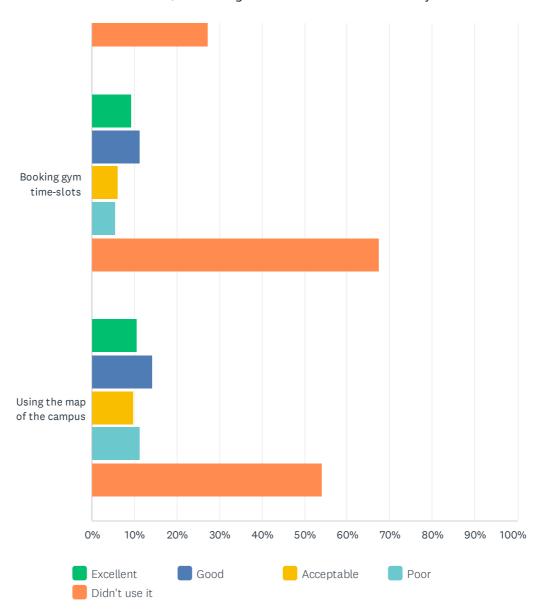


	EXCELLENT	GOOD	ACCEPTABLE	POOR	DIDN'T USE	TOTAL
Electives Web Page	13.93% 119	26.81% 229	17.21% 147	5.62% 48	36.42% 311	854
Discovery Modules web page	14.17% 121	25.29% 216	16.39% 140	5.85% 50	38.29% 327	854
Structured Electives web page	11.83% 101	22.95% 196	17.56% 150	6.21% 53	41.45% 354	854

Q16 The UCD Mobile App provides UCD information and services on your phone or other mobile devices. If you use it, what do you think about the following features?

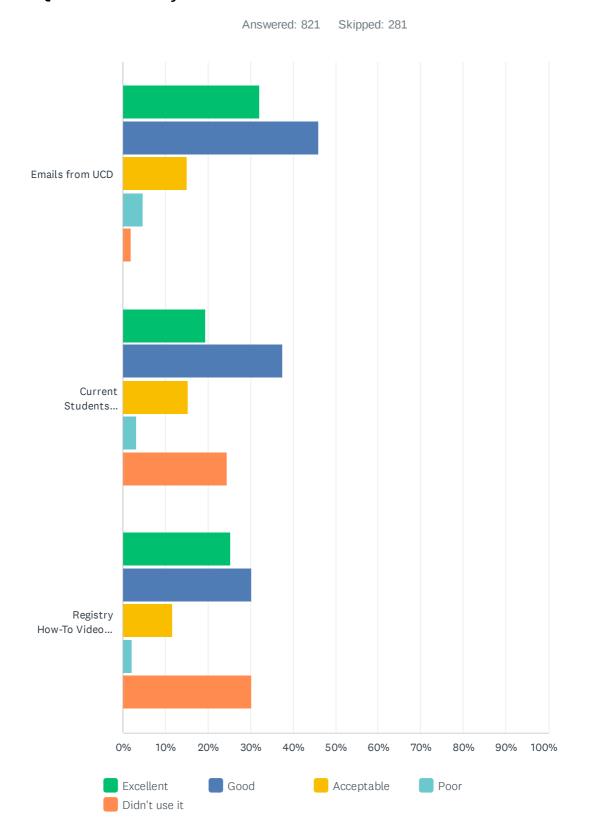


2023/24 Undergraduate Start of Term Survey



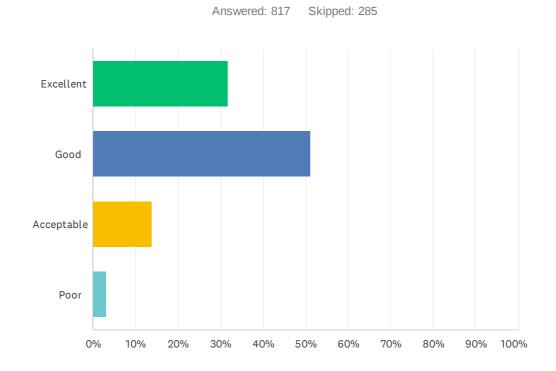
	EXCELLENT	GOOD	ACCEPTABLE	POOR	DIDN'T USE IT	TOTAL
Using the Student Desk supports	16.08% 132	15.23% 125	7.67% 63	4.02% 33	57.00% 468	821
Finding information on Orientation	15.59% 128	20.34% 167	10.23% 84	7.19% 59	46.65% 383	821
Finding social events	14.49% 119	21.32% 175	9.50% 78	9.50% 78	45.19% 371	821
Accessing Brightspace	30.94% 254	26.07% 214	9.62% 79	6.09% 50	27.28% 224	821
Booking gym time-slots	9.38% 77	11.33% 93	6.21% 51	5.48% 45	67.60% 555	821
Using the map of the campus	10.60% 87	14.25% 117	9.87% 81	11.21% 92	54.08% 444	821

Q17 What do you think of these other information sources?



	EXCELLENT	GOOD	ACCEPTABLE	POOR	DIDN'T USE IT	TOTAL
Emails from UCD	32.28% 265	46.04% 378	15.10% 124	4.75% 39	1.83% 15	821
Current Students Website	19.37% 159	37.52% 308	15.35% 126	3.17% 26	24.60% 202	821
Registry How-To Video Guides	25.46% 209	30.33% 249	11.69% 96	2.19% 18	30.33% 249	821

Q18 What is your overall satisfaction with your experience registering this year (from confirming registration through to starting lectures)?



ANSWER CHOICES	RESPONSES	
Excellent	31.82%	260
Good	51.16%	418
Acceptable	13.83%	113
Poor	3.18%	26
TOTAL		817